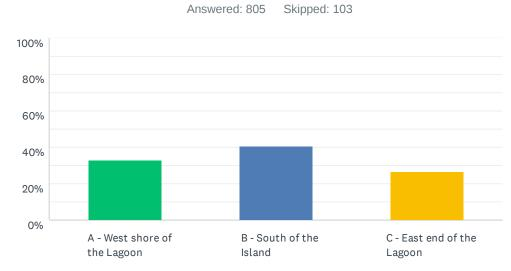
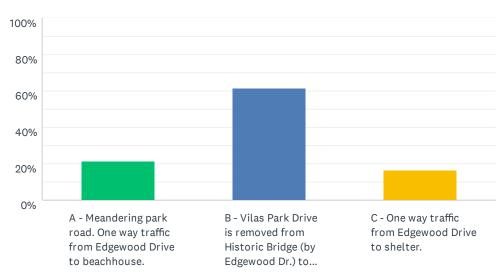
Q1 Please select your preferred location for a new shelter building. Facility would include an open shelter, community meeting room, and restrooms. It also would serve as a warming house during the skating season. See overall site plan below.



ANSWER CHOICES	RESPONSES	
A - West shore of the Lagoon	32.80%	264
B - South of the Island	40.75%	328
C - East end of the Lagoon	26.46%	213
TOTAL		805

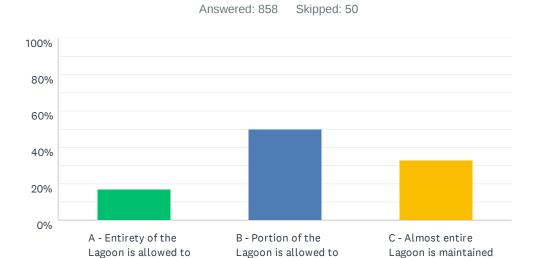
## Q2 Please select your preferred modification to Vilas Park Drive. See images below.





ANSWER CHOICES	RESPON	ISES
A - Meandering park road. One way traffic from Edgewood Drive to beachhouse.	21.53%	180
B - Vilas Park Drive is removed from Historic Bridge (by Edgewood Dr.) to proposed shelter and replacedwith a multi-use path.	61.72%	516
C - One way traffic from Edgewood Drive to shelter.	16.75%	140
TOTAL		836

## Q3 Please select your preferred intent for the management of the Lagoon. See images below.



ANSWER CHOICES	RESPON	NSES
A - Entirety of the Lagoon is allowed to become wetland. Ice skating moved to seasonalrinks on shore near shelter.	16.90%	145
B - Portion of the Lagoon is allowed to become wetland, open water is maintained nearshelter. Ice skating is maintained on the lagoon near the shelter.	50.23%	431
C - Almost entire Lagoon is maintained as open water, ice skating on lagoons ismaintained.	32.87%	282
TOTAL		858

become wetland, open

water is maintaine...

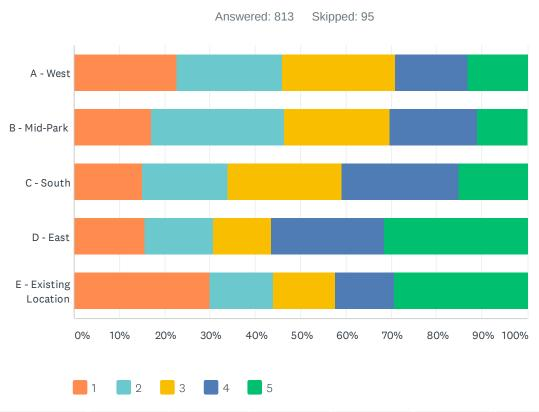
as open water, ice

skating on lagoons...

become wetland. Ice

skating moved to...

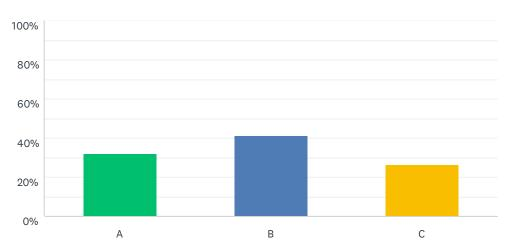
# Q4 Rank preferred playground location(s) 1 (least favorite) to 5 (favorite). Final plan will include one or two playgrounds depending on feedback received on the concepts.



	1	2	3	4	5	TOTAL	SCORE
A - West	22.65%	23.28%	24.94%	16.16%	12.98%	700	0.00
	178	183	196	127	102	786	3.26
B - Mid-Park	17.09%	29.37%	23.16%	19.24%	11.14%		
	135	232	183	152	88	790	3.22
C - South	15.11%	18.77%	25.06%	26.07%	14.99%		
	120	149	199	207	119	794	2.93
D - East	15.70%	14.94%	12.91%	24.94%	31.52%		
	124	118	102	197	249	790	2.58
E - Existing Location	29.98%	13.93%	13.81%	13.06%	29.23%		
	241	112	111	105	235	804	3.02

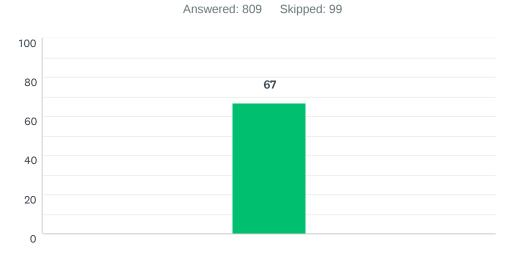
#### Q5 Select your preferred southern parking layout. See images below.





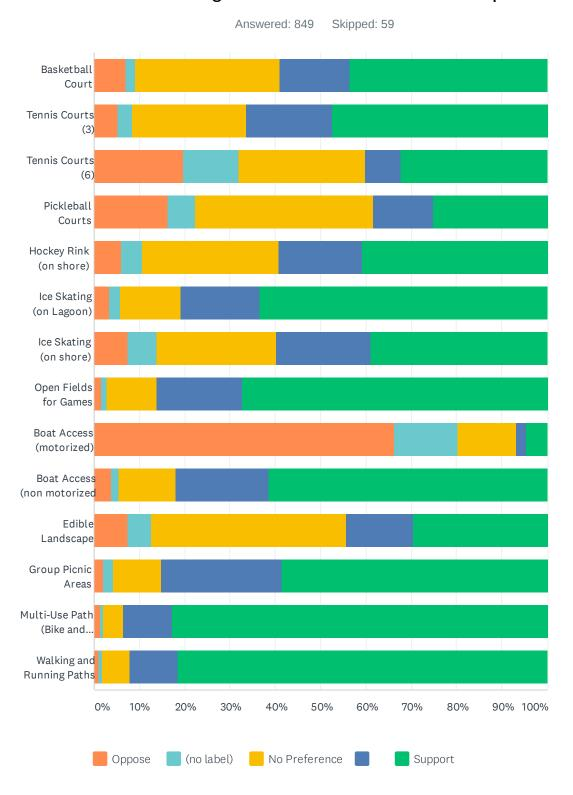
ANSWER CHOICES	RESPONSES	
A	32.27%	254
В	41.30%	325
С	26.43%	208
TOTAL		787

## Q6 Indicate your opinion about for the modified park entrance and pedestrian gateway.



ANS	WER CHOICES		AVERAGI	E NUMBER			TOTAL NU	MBER	RESPONSES	
						67		54,013		809
Total	Respondents: 809									
BASI	C STATISTICS									
	MINIMUM	MAXIMUM		MEDIAN		MEA	N	STANDARD DEVI	ATION	
	0.00		100.00		70.00		66.77			27.13

## Q7 Please indicate whether you support or oppose the inclusion of each of the following recreational facilities in the plan.



#### City of Madison Vilas Park Master Plan

	OPPOSE	(NO LABEL)	NO PREFERENCE		SUPPORT	TOTAL
Basketball Court	6.93% 57	2.07% 17	32.00% 263	15.45% 127	43.55% 358	822
Tennis Courts (3)	5.20% 41	3.30%	25.00% 197	19.04% 150	47.46% 374	788
Tennis Courts (6)	19.61% 150	12.42% 95	27.84% 213	7.84% 60	32.29% 247	765
Pickleball Courts	16.28% 132	5.92% 48	39.46% 320	13.32% 108	25.03% 203	811
Hockey Rink (on shore)	6.11% 50	4.52% 37	30.20% 247	18.34% 150	40.83% 334	818
Ice Skating (on Lagoon)	3.37% 28	2.40%	13.22% 110	17.55% 146	63.46% 528	832
Ice Skating (on shore)	7.47% 60	6.35% 51	26.28% 211	20.92% 168	38.98% 313	803
Open Fields for Games	1.58% 13	1.21% 10	11.04% 91	18.81% 155	67.35% 555	824
Boat Access (motorized)	66.26% 538	14.16% 115	12.68% 103	2.34% 19	4.56% 37	812
Boat Access (non motorized	3.87% 32	1.57% 13	12.71% 105	20.34% 168	61.50% 508	826
Edible Landscape	7.51% 60	5.13% 41	43.05% 344	14.77% 118	29.54% 236	799
Group Picnic Areas	1.94% 16	2.19% 18	10.81% 89	26.49% 218	58.57% 482	823
Multi-Use Path (Bike and Pedestrian)	1.32% 11	0.60%	4.57% 38	10.71% 89	82.79% 688	831
Walking and Running Paths	1.09%	0.73%	5.94% 49	10.67% 88	81.58% 673	825

## Q8 The favored features from each concept will be combined into the final design. What features from the three concepts do you like? Are there features not shown that should be considered?

Answered: 608 Skipped: 300

Comments not included

## Q9 Is anything missing from the concepts that should be included in the master plan? Please describe.

Answered: 336 Skipped: 572

Comments not included

#### Q10 Do you have any additional comments on any of the concepts?

Answered: 319 Skipped: 589

Comments not included

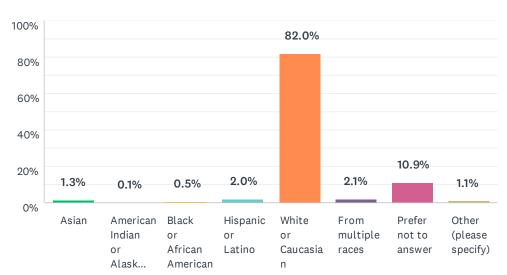
#### Q11 What is your home zip code? (enter 5-digit ZIP code; ex. 53703)

Answered: 802 Skipped: 106

# $53719_{53706}53704_{53575}53703_{53718}53715_{53717}53711\\ 5371653705_{53714}53726_{53562}53713_{53590}53593$

#### Q12 How do you identify your race / ethnicity? (optional)



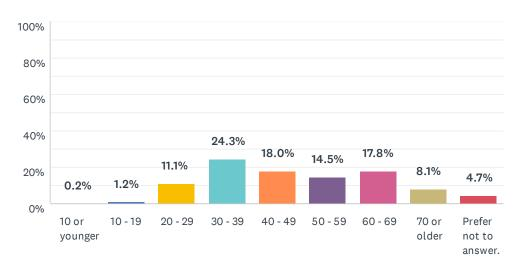


ANSWER CHOICES	RESPONSES	
Asian	1.3%	10
American Indian or Alaskan Native	0.1%	1
Black or African American	0.5%	4
Hispanic or Latino	2.0%	16
White or Caucasian	82.0%	655
From multiple races	2.1%	17
Prefer not to answer	10.9%	87
Other (please specify)	1.1%	9
TOTAL		799

#	OTHER (PLEASE SPECIFY)	DATE
1	My race is human	7/7/2020 1:06 PM
2	inappropriate question	6/23/2020 8:45 PM
3	in	6/22/2020 9:30 AM
4	Jin	6/20/2020 9:11 PM
5	Make this a "Check all that apply" question in the future. Or allow the "Multiple Races" option to specify those multiple races in an open-ended comment box I am White and East Asian.	6/19/2020 8:27 PM
6	Aren't we all multiple races, or better yet who really knows what exactly they are. This question is rude.	6/18/2020 8:58 AM
7	My family is Italian. I am fourth generation, my kids are fifth, from the Greenbush neighborhood.	5/19/2020 7:22 PM
8	none of your business! it should make no difference- stupid invasive question.	5/11/2020 9:52 AM
9	My household is mixed	5/9/2020 12:09 PM

#### Q13 What is your age (optional)?

Answered: 805 Skipped: 103



ANSWER CHOICES	RESPONSES	
10 or younger	0.2%	2
10 - 19	1.2%	10
20 - 29	11.1%	89
30 - 39	24.3%	196
40 - 49	18.0%	145
50 - 59	14.5%	117
60 - 69	17.8%	143
70 or older	8.1%	65
Prefer not to answer.	4.7%	38
TOTAL		805

### Q14 What neighborhood do you live in? (enter: Vilas, Greenbush, Dudgeon-Monroe, Bay View, etc.)

Answered: 754 Skipped: 154

# Sunset Village University Heights Downtown heights Westmorland Parkwood Hills Park Bassett Regent Arboretum Dudgeon Monroe Hill Farms Vilas Madison Greenbush West Bay Creek Spring Harbor Nakoma Orchard Ridge Midvale Heights Hills Marquette