Contract R	outing	Form
------------	--------	------

ROUTING: Routine		printed on: 04/03/2015				
Contract between: Joe Daniels Construction Co Inc and Dept. or Division: Engineering Division Name/Phone Number:						
Project: Yahara Hills Facility Im	rpovements-Window D	Replacement				
Contract No.: 7459 Enactment No.: RES-15-0030 Dollar Amount: 162,776.00 (Please DATE before routing) File No.: 37677 Enactment Date: 04/01/2015 United # 7459 Intend In Munic Way						
(Please DATE before routing) White WSJ						
Signatures Required	Date Received	Date Signed				
City Clerk	4-3-2015	1 4-3-2015				
Director of Civil Rights	4. le · 15	1 4/10/15 MDe).				
Risk Manager		.				
Finance Director						
City Attorney						
Mayor						
		cc.				
Please return signed Contracts to Room 103, City-County Building for		TIICE				
Original + 2 Copies						
04/03/2015 13:50:13 enjap - Paul Stauffer - 266-4366						

Dis Rights: OK / O/A / Problem - Hold Prev Wage: AA / Agency / No Contract Value: See above AA Plan: Approved: 3.1.16
Amendment / Addendum #______
Type: POS / Dwlo / Sodv / Gov't / Grant / PW / Goal / Loan / Agrmt



LEGISLATIVE INFORMATION CENTER

Legislative Information Center Home

Legislation

Meetings

Common Council

Boards, Commissions and Committees

Members

🔟 🖾 🖾 Share 🖾 RSS 🕪 Alerts

Details

Reports

File #:

37677 Version: 1

Name:

Awarding Public Works Contract No. 7459, Yahara

Hills Facility Improvements -Window Replacement.

Type:

Resolution

Status:

Passed

File created:

3/12/2015

In control:

BOARD OF PUBLIC WORKS

On agenda:

3/31/2015

Final action:

3/31/2015

Enactment date:

4/1/2015

Enactment #:

RES-15-00301

Title:

Awarding Public Works Contract No. 7459, Yahara Hills Facility Improvements - Window

Replacement.

Sponsors:

BOARD OF PUBLIC WORKS

Attachments:

1. Contract 7459.pdf

History (3)

Text

Fiscal Note

Budget authority is available in the Acct. Nos. listed on the attached.

Title

Awarding Public Works Contract No. 7459, Yahara Hills Facility Improvements - Window Replacement. **Body**

BE IT RESOLVED, that the following low bids for miscellaneous improvements be accepted and that the Mayor and City Clerk be and are hereby authorized and directed to enter into a contract with the low bidders contained herein, subject to the Contractor's compliance with Section 39.02 of the Madison General Ordinances concerning compliance with the Affirmative Action provisions and subject to the Contractor's compliance with Section 33.07 of the Madison General Ordinances regarding Best Value Contracting:

BE IT FURTHER RESOLVED, that the funds be encumbered to cover the cost of the projects contained herein.

See attached document (Contract No. 7459) for itemization of bids.

·		
- -		

CONTRACT NO. 7459 YAHARA HILLS FACILITY IMPROVEMENTS - WINDOW REPLACEMENT

JOE DANIELS CONSTRUCTION CO., INC.

\$162,776.00

Acct. No. 10714-51-140: 54210 (91079)

\$162,776.00

Contingency 8%±

13,024.00

GRAND TOTAL

\$175,800.00

Wisconsin Office of the Commissioner of Insurance Licensed Producer Search

Thursday, March 26, 2015

43

MCKENNA, PATRICK A MADISON WI

License Status: Active License No: 2349196 NPN No: 650765

Effective Date: 06-27-1996 Expiration Date: 04-30-2016

License Type: Resident Intermediary Indv

Lines of Authority

Line of Authority	Residency	Effective Date	Status
Property	Resident	06-27-1996	Active
Casualty	Resident	06-27-1996	Active

Appointments and Terminations

	lification e/Status	Effective Date	Termination Date	Termination Reason
ACE American	CAS/Active	06-23-1999		•
Insurance Company	PROP/Active	06-23-1999		
ACE Fire	CAS/Inactive	06-23-1999	10-01-2002	Inadequate Production
Underwriters Insurance Company	PROP/Inactive	06-23-1999	10-01-2002	Inadequate Production
ACE Property and	CAS/Active	06-23-1999		
Casualty Insurance Company	PROP/Active	06-23-1999		
ACUITY, A Mutual	CAS/Active	08-14-2007		
Insurance Company	CAS/Inactive	07-30-1996	08-07-2007	Canceled
	PROP/Active	08-14-2007		
	PROP/Inactive	07-30-1996	08-07-2007	Canceled
Addison Insurance	CAS/Inactive	09-19-2007	09-15-2014	Canceled
Company	PROP/Inactive	09-19-2007	09-15-2014	Canceled
ALLIED Property and	CAS/Inactive	07-14-2003	04-07-2010	Canceled
Casualty Insurance Company	PROP/Inactive	07-14-2003	04-07-2010	Canceled
AMCO Insurance	CAS/Inactive	07-14-2003	04-07-2010	Canceled
Company	PROP/Inactive	07-14-2003	04-07-2010	Canceled
American and	CAS/Inactive	10-04-2000	02-10-2005	Canceled
Foreign Insurance Company	PROP/Inactive	10-04-2000	02-07-2005	Canceled
American Casualty	CAS/Inactive	08-21-1996	01-05-2006	Canceled

•				
Company of Reading, Pennsylvania	PROP/Inactive	08-21-1996	01-05-2006	Canceled
American Economy Insurance Company	CAS/Active PROP/Active	02-10-1998 02-10-1998		
American Guarantee and Liability Insurance Company	CAS/Active PROP/Active	06-08-1999 06-08-1999		
American Insurance Company, The	CAS/Inactive PROP/Inactive	07-25-1996 07-25-1996	09-29-2005 09-29-2005	Inadequate Production Inadequate Production
American Manufacturers Mutual Insurance Company	CAS/Inactive PROP/Inactive	08-20-1996 08-20-1996	02-17-2005 02-17-2005	Canceled Canceled
American Motorists Insurance Company	CAS/Inactive PROP/Inactive	08-20-1996 08-20-1996	02-17-2005 02-17-2005	Canceled Canceled
American Protection Insurance Company	CAS/Inactive PROP/Inactive	08-20-1996 08-20-1996	02-02-2005 02-02-2005	Canceled Canceled
American States Insurance Company	CAS/Inactive	02-10-1998	11-20-2009	Vol. Surrender per Agent Rqst
	PROP/Inactive	02-10-1998	11-20-2009	Vol. Surrender per Agent Rqst
American Zurich Insurance Company	CAS/Active PROP/Active	06-08-1999 06-08-1999		
Arrowood Indemnity Company	CAS/Inactive	10-04-2000	08-28-2006	Vol. Surrender per Agent Rqst
	PROP/Inactive	10-04-2000	08-28-2006	Vol. Surrender per Agent Rqst
Artisan and Truckers Casualty Company	CAS/Inactive	01-15-2008	06-30-2008	Vol. Surrender per Agent Rqst
	PROP/Inactive	01-15-2008	06-30-2008	Vol. Surrender per Agent Rqst
Associated Indemnity Corporation	CAS/Inactive PROP/Inactive	07-25-1996 07-25-1996	09-29-2005	Inadequate Production Inadequate Production
Assurance Company of America	CAS/Inactive	09-09-1998	07-23-2012	Vol. Surrender per Agent Rqst
	PROP/Inactive	09-09-1998	07-23-2012	Vol. Surrender per Agent Rqst
Automobile Insurance Company	CAS/Inactive	06-14-2001	11-28-2005	Vol. Surrender per Agent Rqst
of Hartford, Connecticut, The	PROP/Inactive	06-14-2001	11-28-2005	Vol. Surrender per Agent Rqst
J .	r			

	AXIS Insurance Company	CAS/Inactive PROP/Inactive	07-25-1996 07-25-1996	01-06-2005 01-06-2005	Inadequate Production Inadequate Production
	Bankers Standard Insurance Company	CAS/Active PROP/Active	06-23-1999 06-23-1999		
	Berkley Regional Insurance Company	CAS/Inactive PROP/Inactive	04-22-2005 04-22-2005	03-03-2014 03-03-2014	Canceled Canceled
	BITCO General Insurance Corporation	CAS/Active PROP/Active	06-30-2005 06-30-2005		
The state of the s	BITCO National Insurance Company	CAS/Active PROP/Active	06-30-2005 06-30-2005		
TO THE OWNER OF THE OWNER	Capitol Indemnity Corporation	CAS/Active PROP/Active	07-24-1996 07-24-1996		
***************************************	Charter Oak Fire	CAS/Active	09-26-2007		
	Insurance Company, The	CAS/Inactive	01-13-2006	12-29-2006	Vol. Surrender per Agent Rqst
		CAS/Inactive	09-04-1996	11-28-2005	Vol. Surrender per Agent Rqst
		PROP/Active	09-26-2007		
		PROP/Inactive	01-13-2006	12-29-2006	Vol. Surrender per Agent Rqst
		PROP/Inactive	09-04-1996	11-28-2005	Vol. Surrender per Agent Rqst
	Chubb Indemnity	CAS/Active	05-12-2008		
	Insurance Company	CAS/Inactive	09-10-1996	12-26-2006	Canceled
Second Person		PROP/Active	05-12-2008		
		PROP/Inactive	09-10-1996	12-26-2006	Canceled
	Chubb National	CAS/Active	05-12-2008		*
	Insurance Company	PROP/Active	05-12-2008		
	Cincinnati Casualty Company, The	CAS/Active PROP/Active	08-17-2007 08-17-2007		
	Cincinnati Indemnity Company, The	CAS/Active PROP/Active	08-17-2007 08-17-2007		
	Cincinnati Insurance Company, The	CAS/Active PROP/Active	08-17-2007 08-17-2007	and the same of th	
800	Citizens Insurance		12_19 1007		Inadoquato Production
Control Designation	Company of America	CAS/Inactive PROP/Inactive	12-18-1997 12-18-1997	08-03-2005 08-03-2005	Inadequate Production Inadequate Production
	Consolidated Insurance Company	CAS/Inactive	03-24-2000	11-20-2009	Vol. Surrender per Agent Rqst
AND DESCRIPTION OF THE PERSONS ASSESSMENT OF		PROP/Inactive	03-24-2000	11-20-2009	Vol. Surrender per

_				*
				Agent Rqst
Continental Casualty	CAS/Inactive	08-21-1996	01-05-2006	Canceled
Company	PROP/Inactive	08-21-1996	01-05-2006	Canceled
Continental	CAS/Inactive	02-24-2006	09-15-2008	Canceled
Insurance Company,	PROP/Inactive	02-24-2006	09-15-2008	Canceled
The				
Continental Western	CAS/Inactive	08-12-2005	04-24-2009	Canceled
Insurance Company	PROP/Inactive	08-12-2005	04-24-2009	Canceled
Depositors Insurance	CAS/Inactive	07-14-2003	04-07-2010	Canceled
Company	PROP/Inactive	07-14-2003	04-07-2010	Canceled
Donegal Mutual	CAS/Inactive	11-09-2012	10-28-2014	Canceled
Insurance Company	PROP/Inactive	11-09-2012	10-28-2014	Canceled
Emcasco Insurance	CAS/Inactive	09-21-2007	12-16-2013	Vol. Surrender per
Company	· -			Agent Rqst
	PROP/Inactive	09-21-2007	12-16-2013	Vol. Surrender per
				Agent Rqst
Employers Insurance	CAS/Inactive	07-18-2005	12-10-2007	Vol. Surrender per
Company of Wausau	CAS/Inactive	08-23-1996	05-14-2003	Agent Rqst Inadequate Production
	PROP/Inactive	07-18-2005	12-10-2007	Vol. Surrender per
	,			Agent Rqst
	PROP/Inactive	08-23-1996	05-14-2003	Inadequate Production
Employers Mutual Casualty Company	CAS/Inactive	09-21-2007	12-16-2013	Vol. Surrender per Agent Rqst
	PROP/Inactive	09-21-2007	12-16-2013	Vol. Surrender per Agent Rqst
Executive Risk	CAS/Active	05-12-2008		
Indemnity Inc.	CAS/Inactive	06-16-2000	12-26-2006	Canceled
	PROP/Active	05-12-2008		
	PROP/Inactive	06-16-2000	12-26-2006	Canceled
Fairmont Insurance Company	CAS/Inactive	07-11-2000	09-26-2003	Vol. Surrender per Agent Rqst
	PROP/Inactive	07-11-2000	09-26-2003	Vol. Surrender per Agent Rqst
Fairmont Premier Insurance Company	CAS/Inactive	07-11-2000	09-26-2003	Vol. Surrender per Agent Rqst
	PROP/Inactive	07-11-2000	09-26-2003	Vol. Surrender per Agent Rqst
Farmington Casualty Company	CAS/Inactive	07-19-1996	11-20-2000	Vol. Surrender per Agent Rqst
	PROP/Inactive	07-19-1996	11-20-2000	Vol. Surrender per Agent Rqst

	* *			-
Federal Insurance Company	CAS/Active CAS/Inactive PROP/Active	05-12-2008 09-10-1996 05-12-2008	12-26-2006	Canceled
	PROP/Inactive	09-10-1996	12-26-2006	Canceled
Fidelity and Deposit Company of Maryland	CAS/Active PROP/Active	07-23-1996 07-23-1996		
Fidelity and Guaranty Insurance	CAS/Inactive	08-02-1996	02-09-2007	Vol. Surrender per Agent Rqst
Company	PROP/Inactive	08-02-1996	02-09-2007	Vol. Surrender per Agent Rqst
Fidelity and Guaranty Insurance	CAS/Inactive	08-02-1996	02-09-2007	Vol. Surrender per Agent Rqst
Underwriters, Inc.	PROP/Inactive	08-02-1996	02-09-2007	Vol. Surrender per Agent Rqst
Fireman's Fund	CAS/Inactive	07-25-1996	09-29-2005	Inadequate Production
Insurance Company	PROP/Inactive	07-25-1996	09-29-2005	Inadequate Production
Firemen's Insurance Company of Newark,	CAS/Inactive	12-11-1996	01-22-1999	Inadequate Production
New Jersey	PROP/Inactive	12-11-1996	01-22-1999	Inadequate Production
First Liberty Insurance	CAS/Inactive	01-14-2002	12-27-2005	Vol. Surrender per Agent Rqst
Corporation, The	PROP/Inactive	01-14-2002	12-27-2005	Vol. Surrender per Agent Rqst
First National Insurance Company	CAS/Inactive	07-24-1996	11-20-2009	Vol. Surrender per Agent Rqst
of America	PROP/Inactive	07-24-1996	11-20-2009	Vol. Surrender per Agent Rqst
General Casualty	CAS/Active	08-16-2007		
Company of Wisconsin	PROP/Active	08-16-2007		
General Insurance Company of America	CAS/Inactive	07-24-1996	11-20-2009	Vol. Surrender per Agent Rqst
	PROP/Inactive	07-24-1996	11-20-2009	Vol. Surrender per Agent Rqst
Globe Indemnity	CAS/Inactive	10-04-2000	02-07-2005	Canceled
Company	PROP/Inactive	10-04-2000	02-07-2005	Canceled
Great American Alliance Insurance Company	CAS/Inactive PROP/Inactive	07-26-1996 07-26-1996	01-07-2002 01-07-2002	Inadequate Production Inadequate Production
Great American Assurance Company	CAS/Inactive PROP/Inactive	07-26-1996 07-26-1996	01-07-2002 01-07-2002	Inadequate Production Inadequate Production

t .				
Great American Insurance Company	CAS/Inactive PROP/Inactive	07-26-1996 07-26-1996	01-07-2002 01-07-2002	Inadequate Production Inadequate Production
	•			• •
Great American Insurance Company of New York	CAS/Inactive PROP/Inactive	07-26-1996 07-26-1996	01-07-2002 01-07-2002	Inadequate Production Inadequate Production
Great Northern Insurance Company	CAS/Active	05-12-2008		
Insurance Company	CAS/Inactive	09-10-1996	12-26-2006	Canceled
	PROP/Active	05-12-2008		
	PROP/Inactive	09-10-1996	12-26-2006	Canceled
Guarantee Company of North America USA, The	CAS/Active	07-28-1998		
Gulf Insurance	CAS/Inactive	09-10-1996	06-30-2005	Inadequate Production
Company	PROP/Inactive	09-10-1996	06-30-2005	Inadequate Production
Hamilton Insurance	CAS/Inactive	09-09-1998	12-05-2007	Canceled
Company	PROP/Inactive	09-09-1998	12-05-2007	Canceled
Hanover Insurance	CAS/Inactive	12-18-1997	08-03-2005	Inadequate Production
Company, The	PROP/Inactive	12-18-1997	08-03-2005	Inadequate Production
	·			·
Hartford Casualty Insurance Company	CAS/Inactive	04-26-2000	10-26-2009	Canceled
Thisurance Company	PROP/Inactive	04-26-2000	10-26-2009	Canceled
Hartford Fire	CAS/Inactive	04-26-2000	10-26-2009	Canceled
Insurance Company	PROP/Inactive	04-26-2000	10-26-2009	Canceled
Hartford Insurance	CAS/Inactive	04-26-2000	10-31-2008	Canceled
Company of the Midwest	PROP/Inactive	04-26-2000	10-31-2008	Canceled
Hartford Steam	CAS/Inactive	05-12-1999	10-30-2008	Canceled
Boiler Inspection and	PROP/Inactive	05-12-1999	10-21-2008	Canceled
Insurance Company, The	•		· .	
	CAC/T	04.26.2000	10 21 2022	C
Hartford Underwriters	CAS/Inactive	04-26-2000	10-31-2008	Canceled
Insurance Company	PROP/Inactive	04-26-2000	10-31-2008	Canceled
Hawkeye-Security	CAS/Inactive	01-14-2003	11-20-2009	Vol. Surrender per
Insurance Company	•			Agent Rqst
	PROP/Inactive	01-14-2003	11-20-2009	Vol. Surrender per Agent Rqst
HDI-Gerling America	CAS/Active	09-08-2005		
Insurance Company	PROP/Active	09-08-2005		
LITTLE Amazarian			OF 11 2001	Carana Dafina -
HIH America Compensation &	CAS/Inactive	04-08-1999	05-11-2001	Company Defunct or Liquidation
Liability Insurance	PROP/Inactive	04-08-1999	05-11-2001	Company Defunct or

Company				Liquidation
Indemnity Insurance Company of North	CAS/Inactive PROP/Inactive	06-23-1999 06-23-1999	10-01-2002 10-01-2002	Inadequate Production Inadequate Production
America	1 NOT/ITIACTIVE	00 23 1333	10 01 2002	madequate Froduction
Indiana Insurance Company	CAS/Inactive	03-24-2000	11-20-2009	Vol. Surrender per Agent Rqst
	PROP/Inactive	03-24-2000	11-20-2009	Vol. Surrender per Agent Rqst
Insurance Company	CAS/Active	06-23-1999		•
of North America	PROP/Active	06-23-1999		
Liberty Mutual Fire Insurance Company	CAS/Inactive	03-13-2006	12-06-2007	Vol. Surrender per Agent Rqst
	CAS/Inactive	01-14-2002	12-27-2005	Vol. Surrender per Agent Rast
	PROP/Inactive	03-13-2006	12-06-2007	Vol. Surrender per Agent Rqst
	PROP/Inactive	01-14-2002	12-27-2005	Vol. Surrender per Agent Rqst
Liberty Mutual Insurance Company	CAS/Inactive	01-14-2002	12-27-2005	Vol. Surrender per Agent Rqst
	PROP/Inactive	01-14-2002	12-27-2005	Vol. Surrender per Agent Rqst
LM Insurance Corporation	CAS/Inactive	01-14-2002	12-27-2005	Vol. Surrender per Agent Rqst
	PROP/Inactive	01-14-2002	12-27-2005	Vol. Surrender per Agent Rqst
Lumbermens Mutual	CAS/Inactive	08-20-1996	02-17-2005	Canceled
Casualty Company	PROP/Inactive	08-20-1996	02-17-2005	Canceled
Maryland Casualty Company	CAS/Inactive	09-09-1998	07-23-2012	Vol. Surrender per Agent Rqst
	PROP/Inactive	09-09-1998	07-23-2012	Vol. Surrender per Agent Rqst
Massachusetts Bay	CAS/Inactive	12-18-1997	08-03-2005	Inadequate Production
Insurance Company	PROP/Inactive	12-18-1997	08-03-2005	Inadequate Production
Merchants Bonding Company (Mutual)	CAS/Active CAS/Inactive	08-20-2007 07-19-1996	09-27-2005	Canceled
Merchants National Bonding, Inc.	CAS/Active	02-06-2013		
MetLife Insurance Company of Connecticut	CAS/Inactive	09-04-1996	04-21-2003	Inadequate Production
Middlesex Mutual	CAS/Inactive	03-08-2006	01-17-2011	Vol. Surrender per
•				· · · · · · · · · · · · · · · · · · ·

	Assurance Company				Agent Rqst
		PROP/Inactive	03-08-2006	01-17-2011	Vol. Surrender per Agent Rqst
	Midwest Family	CAS/Active	03-11-2014	•	
	Mutual Insurance Company	PROP/Active	03-11-2014		
	National Fire	CAS/Inactive	08-21-1996	01-05-2006	Canceled
-	Insurance Company of Hartford	PROP/Inactive	08-21-1996	01-05-2006	Canceled
-	National Surety	CAS/Inactive	07-25-1996	09-29-2005	Inadequate Production
	Corporation	PROP/Inactive	07-25-1996	09-29-2005	Inadequate Production
	Nationwide Affinity	CAS/Inactive	04-11-2005	04-07-2010	Canceled
	Insurance Company of America	PROP/Inactive	04-11-2005	04-07-2010	Canceled
2000	Nationwide Mutual	CAS/Inactive	07-14-2003	04-07-2010	Canceled
	Insurance Company	PROP/Inactive	07-14-2003	04-07-2010	Canceled
	Navigators Insurance	CAS/Inactive	02-19-2004	04-30-2008	Canceled
	Company	PROP/Inactive	02-19-2004	04-30-2008	Canceled
	Netherlands Insurance Company,	CAS/Inactive	08-12-1996	11-20-2009	Vol. Surrender per Agent Rqst
	The	PROP/Inactive	08-12-1996	11-20-2009	Vol. Surrender per Agent Rqst
	North American	CAS/Active	09-18-2000		1
	Specialty Insurance Company	PROP/Active	09-18-2000		
	North River Insurance Company,	CAS/Inactive	12-23-1996	12-17-2009	Vol. Surrender per Agent Rast
	The	PROP/Inactive	12-23-1996	12-17-2009	Vol. Surrender per Agent Rqst
	Northern Insurance Company of New	CAS/Inactive	09-09-1998	07-23-2012	Vol. Surrender per Agent Rqst
	York	PROP/Inactive	09-09-1998	07-23-2012	Vol. Surrender per Agent Rqst
	Northwestern National Casualty	CAS/Inactive	04-14-1999	02-28-2001	Vol. Surrender per Agent Rqst
	Company	PROP/Inactive	04-14-1999	02-28-2001	Vol. Surrender per Agent Rqst
	Old Republic	CAS/Active	08-07-2007		
	Insurance Company	CAS/Inactive	08-02-1996	04-20-2005	Canceled
		PROP/Inactive	08-02-1996	04-20-2005	Canceled
	Old Republic Surety	CAS/Active	08-07-2007	-	
	Company	CAS/Inactive	08-02-1996	04-20-2005	Canceled

	PROP/Inactive	08-02-1996	04-20-2005	Canceled
Pacific Employers Insurance Company	CAS/Active PROP/Active	06-23-1999 06-23-1999		·
Pacific Indemnity Company	CAS/Active CAS/Inactive PROP/Active	05-12-2008 09-10-1996 05-12-2008	12-26-2006	Canceled
	PROP/Inactive	09-10-1996	12-26-2006	Canceled
Peerless Indemnity Insurance Company	CAS/Inactive	06-21-2004	11-20-2009	Vol. Surrender per Agent Rqst
per la companya di salah s	PROP/Inactive	06-21-2004	11-20-2009	Vol. Surrender per Agent Rqst
Peerless Insurance Company	CAS/Inactive	08-12-1996	11-20-2009	Vol. Surrender per Agent Rqst
	PROP/Inactive	08-12-1996	11-20-2009	Vol. Surrender per Agent Rqst
Phoenix Insurance	CAS/Active	09-26-2007		
Company, The	CAS/Inactive	01-13-2006	12-29-2006	Vol. Surrender per Agent Rqst
	CAS/Inactive	09-04-1996	11-28-2005	Vol. Surrender per Agent Rqst
	PROP/Active	09-26-2007		
·	PROP/Inactive	01-13-2006	12-29-2006	Vol. Surrender per Agent Rqst
	PROP/Inactive	09-04-1996	11-28-2005	Vol. Surrender per Agent Rqst
Pioneer Specialty Insurance Company	CAS/Active PROP/Active	08-01-2013 08-01-2013		
Platte River Insurance Company	CAS/Active PROP/Active	07-12-2005 07-12-2005		·
Progressive Classic Insurance Company	CAS/Inactive	07-18-2005	06-30-2008	Vol. Surrender per Agent Rqst
	PROP/Inactive	07-18-2005	06-30-2008	Vol. Surrender per Agent Rqst
Progressive Northern Insurance Company	CAS/Inactive	07-18-2005	06-30-2008	Vol. Surrender per Agent Rqst
	PROP/Inactive	07-18-2005	06-30-2008	Vol. Surrender per Agent Rqst
Property and	CAS/Inactive	07-05-2005	10-31-2008	Canceled
Casualty Insurance Company of Hartford	PROP/Inactive	07-05-2005	10-31-2008	Canceled
Regent Insurance	CAS/Active	08-16-2007		
Company	PROP/Active	08-16-2007		·

-	Royal Insurance	CAS/Inactive	10-04-2000	02-08-2005	Canceled
	Company of America	PROP/Inactive	10-04-2000	02-07-2005	Canceled
SAFECO Insurance Company of America		CAS/Inactive	07-24-1996	11-20-2009	Vol. Surrender per Agent Rqst
		PROP/Inactive	07-24-1996	11-20-2009	Vol. Surrender per Agent Rqst
	SAFECO Insurance Company of Illinois	CAS/Inactive	09-27-2008	11-20-2009	Vol. Surrender per Agent Rast
-		PROP/Inactive	09-27-2008	11-20-2009	Vol. Surrender per Agent Rqst
CONCERNATION OF THE PERSON	Safeguard Insurance	CAS/Inactive	10-04-2000	02-10-2005	Canceled
and the second second	Company	PROP/Inactive	10-04-2000	02-10-2005	Canceled
AT PERSON AND IN CO.	Seaboard Surety	CAS/Inactive	08-09-1996	12-05-2005	Inadequate Production
ON THE PERSON NAMED IN	Company	PROP/Inactive	08-09-1996	12-05-2005	Inadequate Production
	Security Insurance Company of Hartford	CAS/Inactive	03-11-2005	08-28-2006	Vol. Surrender per Agent Rqst
***************************************		PROP/Inactive	03-11-2005	08-28-2006	Vol. Surrender per Agent Rqst
Designation of the last	Sheboygan Falls	CAS/Inactive	11-09-2012	10-28-2014	Canceled
decrease of a top	Insurance Company	PROP/Inactive	11-09-2012	10-28-2014	Canceled
TO STATE OF THE PARTY OF THE PA	SOCIETY	CAS/Active	01-15-2010		
ALL PROPERTY OF THE PARTY OF TH	INSURANCE, a mutual company	CAS/Inactive	07-08-2005	11-14-2007	Canceled
STREET, SQUARE,	mutual company	PROP/Active	01-15-2010		
***************************************		PROP/Inactive	07-08-2005	11-14-2007	Canceled
	St. Paul Fire and Casualty Insurance	CAS/Inactive	09-10-1996	02-09-2007	Vol. Surrender per Agent Rqst
	Company	PROP/Inactive	09-10-1996	02-09-2007	Vol. Surrender per Agent Rqst
The second secon	St. Paul Fire and Marine Insurance	CAS/Inactive	09-10-1996	02-09-2007	Vol. Surrender per Agent Rqst
A CONTRACTOR OF THE PARTY OF TH	Company	PROP/Inactive	09-10-1996	02-09-2007	Vol. Surrender per Agent Rqst
THE PERSON NAMED IN COLUMN	St. Paul Guardian Insurance Company	CAS/Inactive	09-10-1996	02-09-2007	Vol. Surrender per Agent Rqst
***************************************		PROP/Inactive	09-10-1996	02-09-2007	Vol. Surrender per Agent Rqst
	St. Paul Mercury Insurance Company	CAS/Inactive	09-10-1996	02-09-2007	Vol. Surrender per Agent Rqst
TOTAL PROPERTY OF THE PERSON NAMED IN		PROP/Inactive	09-10-1996	02-09-2007	Vol. Surrender per Agent Rqst
THE REAL PROPERTY AND ADDRESS OF THE PERSONS ASSESSED.	St. Paul Protective Insurance Company	CAS/Inactive	11-04-1998	04-21-2003	Vol. Surrender per Agent Rqst

	PROP/Inactive	11-04-1998	04-21-2003	Vol. Surrender per Agent Rqst
Statewide Insurance	CAS/Inactive	07-18-1996	04-08-2002	Canceled
Company	PROP/Inactive	07-18-1996	04-08-2002	Canceled
Chille and the arrangements of		01 12 1000	02.24.2000	You do not be Don do attend
Stillwater Property and Casualty	CAS/Inactive	01-12-1999	02-21-2000	Inadequate Production
Insurance Company	PROP/Inactive	01-12-1999	02-21-2000	Inadequate Production
	CAC/T	07.11.0000	00 00 0000	
TIG Insurance Company	CAS/Inactive	07-11-2000	09-26-2003	Vol. Surrender per Agent Rqst
Company	PROP/Inactive	07-11-2000	09-26-2003	Vol. Surrender per
	/ NOT/ITIACTIVE	07 11 2000	05 20 2005	Agent Rast
TIC Incurence	CAC/Inactive	07 11 2000	00.26.2002	•
TIG Insurance Company of Texas	CAS/Inactive	07-11-2000	09-26-2003	Vol. Surrender per Agent Rqst
Company of Texas	PROP/Inactive	07-11-2000	09-26-2003	Vol. Surrender per
	1 NOT/ITIACTIVE	07 11 2000	07 20 2003	Agent Rast
TIC Incurance	CAC/Innetive	07 11 2000	00 26 2002	Val Cumandan nan
TIG Insurance Corporation of	CAS/Inactive	07-11-2000	09-26-2003	Vol. Surrender per Agent Rqst
America	PROP/Inactive	07-11-2000	09-26-2003	Vol. Surrender per
	/ NOT/Indedive	07 11 2000	09 20 2003	Agent Rast
Torus National	CAS/Inactive	07-11-2000	09-26-2003	
Insurance Company	CAS/Inactive	07-11-2000	09-20-2003	Vol. Surrender per Agent Rqst
	PROP/Inactive	07-11-2000	09-26-2003	Vol. Surrender per
	, , , , , , , , , , , , , , , , , , , ,			Agent Rqst
Transcontinental	CAS/Inactive	08-21-1996	01-05-2006	Canceled
Insurance Company	PROP/Inactive	08-21-1996	01-05-2006	Canceled
•				
Transportation	CAS/Inactive	08-21-1996	01-05-2006	Canceled
Insurance Company	PROP/Inactive	08-21-1996	01-05-2006	Canceled
Travelers Casualty	CAS/Active	09-26-2007		
and Surety Company	CAS/Inactive	01-13-2006	12-29-2006	Vol. Surrender per
				Agent Rqst
	CAS/Inactive	07-19-1996	11-28-2005	Vol. Surrender per
				Agent Rqst
	PROP/Active	09-26-2007	,	
NO.	PROP/Inactive	01-13-2006	12-29-2006	Vol. Surrender per
	PROP/Inactive	07-19-1996	11-28-2005	Agent Rqst Vol. Surrender per
	PROP/Illactive	07-19-1990	11-20-2003	Agent Rast
T- 1 0	CAC/A **	00.04.000		5 (.404
Travelers Casualty and Surety Company	CAS/Active	02-04-2008	44 00 777	
of America	CAS/Inactive	07-19-1996	11-09-2007	Canceled
	PROP/Active	02-04-2008		
	PROP/Inactive	07-19-1996	11-09-2007	Canceled
Travelers Casualty Company of	CAS/Inactive	07-19-1996	11-20-2000	Vol. Surrender per Agent Rqst

Connecticut	PROP/Inactive	07-19-1996	11-20-2000	Vol. Surrender per Agent Rqst
Travelers Casualty	CAS/Active	09-26-2007	•	
Insurance Company of America	CAS/Inactive	07-19-1996	11-22-2000	Vol. Surrender per Agent Rqst
	PROP/Active	09-26-2007		
	PROP/Inactive	07-19-1996	11-22-2000	Vol. Surrender per Agent Rqst
Travelers Commercial	CAS/Inactive	06-14-2001	11-28-2005	Vol. Surrender per Agent Rqst
Insurance Company	CAS/Inactive	07-19-1996	11-22-2000	Vol. Surrender per Agent Rqst
	PROP/Inactive	06-14-2001	11-28-2005	Vol. Surrender per Agent Rqst
	PROP/Inactive	07-19-1996	11-22-2000	Vol. Surrender per Agent Rqst
Travelers Constitution State	CAS/Inactive	11-24-1998	12-11-2003	Vol. Surrender per Agent Rqst
Insurance Company	PROP/Inactive	11-24-1998	12-11-2003	Vol. Surrender per Agent Rqst
Travelers Home and Marine Insurance	CAS/Inactive	11-29-2005	12-29-2006	Vol. Surrender per Agent Rqst
Company, The	PROP/Inactive	11-29-2005	12-29-2006	Vol. Surrender per Agent Rqst
Travelers Indemnity	CAS/Active	09-26-2007		•
Company of America, The	CAS/Inactive	01-13-2006	12-29-2006	Vol. Surrender per Agent Rqst
	CAS/Inactive	09-04-1996	11-28-2005	Vol. Surrender per Agent Rqst
-	PROP/Active	09-26-2007		
	PROP/Inactive	01-13-2006	12-29-2006	Vol. Surrender per Agent Rqst
	PROP/Inactive	09-04-1996	11-28-2005	Vol. Surrender per Agent Rqst
Travelers Indemnity	CAS/Active	09-26-2007		
Company of Connecticut, The	CAS/Inactive	01-13-2006	12-29-2006	Vol. Surrender per Agent Rqst
	CAS/Inactive	09-04-1996	11-28-2005	Vol. Surrender per Agent Rqst
	PROP/Active	09-26-2007		
	PROP/Inactive	01-13-2006	12-29-2006	Vol. Surrender per Agent Rqst
	PROP/Inactive	09-04-1996	11-28-2005	Vol. Surrender per Agent Rqst
Travelers Indemnity	CAS/Active	09-26-2007		

Company, The	CAS/Inactive	01-13-2006	12-29-2006	Vol. Surrender per Agent Rqst
	CAS/Inactive	09-04-1996	11-28-2005	Vol. Surrender per Agent Rqst
	PROP/Active	09-26-2007		
	PROP/Inactive	01-13-2006	12-29-2006	Vol. Surrender per Agent Rqst
	PROP/Inactive	09-04-1996	11-28-2005	Vol. Surrender per Agent Rqst
Travelers Property	CAS/Active	09-26-2007		<i>t</i>
Casualty Company of America	CAS/Inactive	01-13-2006	12-29-2006	Vol. Surrender per Agent Rqst
	CAS/Inactive	09-04-1996	11-28-2005	Vol. Surrender per Agent Rqst
	PROP/Active	09-26-2007		
-	PROP/Inactive	01-13-2006	12-29-2006	Vol. Surrender per Agent Rqst
	PROP/Inactive	09-04-1996	11-28-2005	Vol. Surrender per Agent Rqst
Travelers Property Casualty Insurance	CAS/Inactive	07-22-2005	11-28-2005	Vol. Surrender per Agent Rqst
Company	PROP/Inactive	07-22-2005	11-28-2005	Vol. Surrender per Agent Rqst
Trumbull Insurance	CAS/Inactive	07-05-2005	10-31-2008	Canceled
Company	PROP/Inactive	07-05-2005	10-31-2008	Canceled
Twin City Fire Insurance Company	CAS/Inactive PROP/Inactive	04-26-2000 04-26-2000	10-26-2009 10-26-2009	Canceled Canceled
United Fire & Casualty Company	CAS/Active PROP/Active	07-26-1996 07-26-1996		
United Pacific Insurance Company	CAS/Inactive PROP/Inactive	08-27-1996 08-27-1996	02-13-2001 02-13-2001	Company Merger Company Merger
United States Fidelity and Guaranty	CAS/Inactive	08-02-1996	02-09-2007	Vol. Surrender per Agent Rast
Company	PROP/Inactive	08-02-1996	02-09-2007	Vol. Surrender per Agent Rqst
United States Fire	CAS/Inactive	12-23-1996	03-08-2004	Canceled
Insurance Company	PROP/Inactive	12-23-1996	03-08-2004	Canceled
United Wisconsin Insurance Company	CAS/Active	03-14-2003		
USF&G Insurance Company of Wisconsin	CAS/Inactive PROP/Inactive	08-02-1996 08-02-1996	01-01-2001 01-01-2001	Company Merger Company Merger

other reduce on	Valley Forge	CAS/Inactive	08-21-1996	01-05-2006	Canceled
Total March 1985	Insurance Company	PROP/Inactive	08-21-1996	01-05-2006	Canceled
Minima	Venture Insurance	CAS/Inactive	07-08-2005	01-04-2006	Canceled
and the second	Company	PROP/Inactive	07-08-2005	01-04-2006	Canceled
STORES OF THE PERSON	Vigilant Insurance	CAS/Active	05-12-2008		
THE PERSON NAMED IN	Company	CAS/Inactive	09-10-1996 05-12-2008	12-26-2006	Canceled
OLIV COMPANIES OF THE PERSONS IN CO.		PROP/Active PROP/Inactive	05-12-2008	12-26-2006	Canceled
ON COMMON PARTY AND ADDRESS OF THE PARTY AND A	Virginia Surety	CAS/Inactive	01-28-1997	11-30-1998	Vol. Surrender per
distantant de la constant de la cons	Company, Inc.	CAS/Inactive	01-20-1997	11-30-1990	Agent Rqst
CACTION OF THE PROPERTY OF THE PERSON		PROP/Inactive	01-28-1997	11-30-1998	Vol. Surrender per Agent Rqst
TAXABLE CONTRACTOR OF THE PARTY	Washington	CAS/Active	09-07-2001		
SPACES SUPERIOR STATES AND ADDRESS OF THE SPACES OF THE SP	International Insurance Company	PROP/Active	09-07-2001	•	
	Wausau Business Insurance Company	CAS/Inactive	07-18-2005	12-10-2007	Vol. Surrender per Agent Rqst
The state of the s		CAS/Inactive	08-23-1996	05-14-2003	Inadequate Production
THE PERSON NAMED IN COLUMN TWO		PROP/Inactive	07-18-2005	12-10-2007	Vol. Surrender per Agent Rqst
THE PERSON NAMED IN COLUMN		PROP/Inactive	08-23-1996	05-14-2003	Inadequate Production
	Wausau General Insurance Company	CAS/Inactive	07-18-2005	12-10-2007	Vol. Surrender per Agent Rqst
The second secon		CAS/Inactive	08-23-1996	05-14-2003	Inadequate Production
HALL SECTION OF THE S		PROP/Inactive	07-18-2005	12-10-2007	Vol. Surrender per Agent Rqst
MANAGEMENT OF THE PERSON NAMED IN		PROP/Inactive	08-23-1996	05-14-2003	Inadequate Production
CHARLES CONTRACTOR CONTRACTOR	Wausau Underwriters Insurance Company	CAS/Inactive	07-18-2005	12-10-2007	Vol. Surrender per Agent Rqst
CONTRACTOR OF THE PERSON OF TH	•	CAS/Inactive	08-23-1996	05-14-2003	Inadequate Production
***************************************	*	PROP/Inactive	07-18-2005	12-10-2007	Vol. Surrender per Agent Rqst
HEATON TO PARTIE A		PROP/Inactive	08-23-1996	05-14-2003	Inadequate Production
O'TEST AND A STATE OF	West Bend Mutual	CAS/Active	03-13-2008		
STATE OF THE REAL PROPERTY.	Insurance Company	CAS/Inactive	07-08-2005	10-17-2007	Canceled
OCCUPATION AND ADDRESS OF		PROP/Active PROP/Inactive	03-13-2008 07-08-2005	10-17-2007	Canceled
STREET, STREET	Western National	CAS/Active	08-01-2013		-
CONTRACTOR	Mutual Insurance Company	PROP/Active	08-01-2013		
COMMON PROPERTY OF THE PERSON NAMED IN COMMON PARTY.	Western Surety Company	CAS/Active	07-21-2003		
1					

Zurich American	CAS/Active	06-08-1999	Che de la company de la compan
Insurance Company	PROP/Active	06-08-1999	
Zurich American Insurance Company of Illinois	CAS/Active PROP/Active	06-08-1999 06-08-1999	ON THE PROPERTY OF THE PERSONS ASSESSED.

DISCLAIMER: The Office of the Commissioner of Insurance does not endorse any specific agent or insurance agency. You are encouraged to contact the Agent Licensing Section at if you have any concerns with any of the agents or agencies listed.

					* -
-					
	•				
			J4		
			•• •		
		en e			
		÷			

BID OF JOE DANIELS CONSTRUCTION CO., INC.

2015

PROPOSAL, CONTRACT, BOND AND SPECIFICATIONS

FOR

YAHARA HILLS FACILITY IMPROVEMENTS-WINDOW REPLACEMENT

CONTRACT NO. 7459

PROJECT NO. 53W1772

MUNIS NO. 10714

IN

MADISON, DANE COUNTY, WISCONSIN

AWARDED BY THE COMMON COUNCIL MADISON, WISCONSIN ON MARCH 31, 2015

> CITY ENGINEERING DIVISION 1600 EMIL STREET MADISON, WISCONSIN 53713

https://bidexpress.com/login

YAHARA HILLS FACILITY IMPROVEMENTS-WINDOW REPLACEMENT CONTRACT NO. 7459

INDEX

SECTION A: ADVERTISEMENT FOR BIDS AND INSTRUCTIONS TO BIDDERS	A-1
SECTION B: PROPOSAL SECTION	B-1
SECTION C: SMALL BUSINESS ENTERPRISE	C-1
SECTION D: SPECIAL PROVISIONS	D-1
SECTION E: BIDDER'S ACKNOWLEDGEMENT	E-1
SECTION F: DISCLOSURE OF OWNERSHIP & BEST VALUE CONTRACTING	F-1
SECTION G: BID BOND	G-1
SECTION H: AGREEMENT	H-1
SECTION I: PAYMENT AND PERFORMANCE BOND	I-1
SECTION J: PREVAILING WAGE RATES	J-1

This Proposal, and Agreement have been prepared by:

CITY ENGINEERING DIVISION
CITY OF MADISON
MADISON, DANE COUNTY, WISCONSIN

Robert F. Phillips, P.E., City Engineer

RFP: ps

SECTION A: ADVERTISEMENT FOR BIDS AND INSTRUCTIONS TO BIDDERS

REQUEST FOR BID FOR PUBLIC WORKS CONSTRUCTION CITY OF MADISON, WISCONSIN

A BEST VALUE CONTRACTING MUNICIPALITY

PROJECT NAME:	YAHARA HILLS FACILITY IMPROVEMENTS- WINDOW REPLACEMENT
CONTRACT NO.:	7459
SBE GOAL	8%
BID BOND	5%
PRE BID WALKTHRU (1:00 PM)	FEBRUARY 4, 2015
PRE BID MEETING (1:00 P.M.)	FEBRUARY 13, 2015
PREQUALIFICATION APPLICATION DUE (1:00 P.M)	FEBRUARY 13, 2015
BID SUBMISSION (1:00 P.M.)	FEBRUARY 20, 2015
BID OPEN (1:30 P.M.)	FEBRUARY 20, 2015
PUBLISHED IN WSJ	1/16/15, 1/23/15, 1/30/15, 2/6/15 & 2/13/15

<u>PRE-BID WALK THROUGH MEETING:</u> A single pre-bid conference will be conducted for the purposes of a pre-bid walk through and all bidding contractors are encouraged to attend.

- 1. The meeting will be held on Wednesday, February 4th, 2015 and the agenda will begin at 1:00pm.
- 2. This on site meeting will take place in the Clubhouse at Yahara Hills Golf Course located at 6701 Hwy 12 & 18.
- 3. A representative from KONTEXT Architects and City Staff will be on hand to conduct the building walk through, discuss the plans, specifications and expectations of the contract.
- 4. Questions, clarifications will be answered per addendum.

PRE BID MEETING: Representatives of the Affirmative Action Department will be present to discuss the Small Business Enterprise requirements at 1600 Emil Street, Madison Wisconsin.

PREQUALIFICATION APPLICATION: Forms are available on our website, <u>www.cityofmadison.com/business/pw/forms.cfm</u>. If not currently prequalified in the categories listed in Section A, an amendment to your Prequalification will need to be submitted prior to the same due date. Postmark is not applicable.

<u>BIDS TO BE SUBMITTED</u> by hand to 1600 EMIL ST., MADISON, WI 53713 or online at <u>www.bidexpress.com</u>.

THE BID OPENING is at 1600 EMIL ST., MADISON, WI 53713.

STANDARD SPECIFICATIONS

The City of Madison's Standard Specifications for Public Works Construction - 2014 Edition, as supplemented and amended from time to time, forms a part of these contract documents as if attached hereto.

These standard specifications are available on the City of Madison Public Works website, www.cityofmadison.com/Business/PW/specs.cfm.

The Contractor shall review these Specifications prior to preparation of proposals for the work to be done under this contract, with specific attention to Article 102, "BIDDING REQUIREMENTS AND

CONDITIONS" and Article 103, "AWARD AND EXECUTION OF THE CONTRACT." For the convenience of the bidder, below are highlights of three subsections of the specifications.

SECTION 102.1: PRE-QUALIFICATION OF BIDDERS

In accordance with Wisconsin State Statutes 66.0901 (2) and (3), all bidders must submit to the Board of Public Works proof of responsibility on forms furnished by the City. The City requires that all bidders be qualified on a biennial basis.

Bidders must present satisfactory evidence that they have been regularly engaged in the type of work specified herein and they are fully prepared with necessary capital, materials, machinery and supervisory personnel to conduct the work to be contracted for to the satisfaction of the City. All bidders must be prequalified by the Board of Public Works for the type of construction on which they are bidding prior to the opening of the bid.

In accordance with Section 39.02(9)(a)l. of the General Ordinances, all bidders shall submit in writing to the Affirmative Action Division Manager of the City of Madison, a Certificate of Compliance or an Affirmative Action Plan at the same time or prior to the submission of the proof of responsibility forms.

The bidder shall be disqualified if the bidder fails to or refuses to, prior to opening of the bid, submit a Certificate of compliance, Affirmative Action Plan or Affirmative Action Data Update, as applicable, as defined by Section 39.02 of the General Ordinances (entitled Affirmative Action) and as required by Section 102.11 of the Standard Specifications.

SECTION 102.4 PROPOSAL

No bid will be accepted that does not contain an adequate or reasonable price for each and every item named in the Schedule of Unit Prices.

A lump sum bid for the work in accordance with the plans and specifications is required. The lump sum bid must be the same as the total amounts bid for the various items and it shall be inserted in the space provided.

All papers bound with or attached to the proposal form are considered a part thereof and must not be detached or altered when the proposal is submitted. The plans, specifications and other documents designated in the proposal form will be considered a part of the proposal whether attached or not.

A proposal submitted by an individual shall be signed by the bidder or by a duly authorized agent. A proposal submitted by a partnership shall be signed by a member/partner or by a duly authorized agent thereof. A proposal submitted by a corporation shall be signed by an authorized officer or duly authorized registered agent of such corporation, and the proposal shall show the name of the State under the laws of which such corporation was chartered. The required signatures shall in all cases appear in the space provided thereof on the proposal.

Each proposal shall be placed, together with the proposal guaranty, in a sealed envelope, so marked as to indicate name of project, the contract number or option to which it applies, and the name and address of the Contractor or submitted electronically through Bid Express (www.bidexpress.com). Proposals will be accepted at the location, the time and the date designated in the advertisement. Proposals received after the time and date designated will be returned to the bidder unopened.

The Bidder shall execute the Disclosure of Ownership form. REFER TO SECTION F.

SECTION 102.5: BID DEPOSIT (PROPOSAL GUARANTY)

All bids, sealed or electronic, must be accompanied with a Bid Bond equal to at least 5% of the bid or a Certificate of Annual/Biennial Bid Bond or certified check, payable to the City Treasurer. Bid deposit of the

successful bidders shall be returned within forty-eight (48) hours following execution of the contract and bond as required.

PREVAILING WAGE RATES

Prevailing Wage Rates may be required and are attached in Section J of the contract. See Special Provisions to determine applicability.

Bidders for this Contract(s) must be Pre-Qualified for at least one of the following type(s) of construction denoted by an \boxtimes

<u>Build</u>	<u>dinc</u>	<u>a Demolition</u>		
101			110	Building Demolition
120	Ш	House Mover		
Stre	et.	Utility and Site Construction		
201		Asphalt Paving	270 Γ	Retaining Walls, Reinforced Concrete
205			275	
210			_	Construction
215		Concrete Paving	276	☐ Sawcutting
220		Con. Sidewalk/Čurb & Gutter/Misc. Flat Work	280	Sewer Lateral Drain Cleaning/Internal TV Insp.
221		Concrete Bases and Other Concrete Work	285 [
222		Concrete Removal	290 [☐ Sewer Pipe Bursting
225		Dredging	295 [☐ Soil Borings
230		Fencing	300 [☐ Soil Nailing
235		Fiber Optic Cable/Conduit Installation	305	☐ Storm & Sanitary Sewer Laterals & Water Svc.
240		Grading and Earthwork	310	Street Construction
241		Horizontal Saw Cutting of Sidewalk		☐ Street Lighting
242		Infrared Seamless Patching		☐ Tennis Court Resurfacing
245		Landscaping, Maintenance		☐ Traffic Signals
250		Landscaping, Site and Street		☐ Traffic Signing & Marking
251		Parking Ramp Maintenance		Tree pruning/removal
252		Pavement Marking		Tree, pesticide treatment of
255		Pavement Sealcoating and Crack Sealing		Trucking
260		Petroleum Above/Below Ground Storage	340	 Utility Transmission Lines including Natural Gas,
		Tank Removal/Installation	_	Electrical & Communications
262		Playground Installer	399	Other
265		Retaining Walls, Precast Modular Units		
Brid	a - 1	<u>Construction</u>		
501	ue,	Bridge Construction and/or Repair		
501	ш	Bridge Constituction and/or Repair		
Build	dino	g Construction		
401		Floor Covering (including carpet, ceramic tile installation,	437 T	☐ Metals
		rubber, VCT	440 Ē	Painting and Wallcovering
402		Building Automation Systems	445	☐ Plumbing
403		Concrete	450 E	☐ Pump Repair
404	\boxtimes	Doors and Windows		☐ Pump Systems
405		Electrical - Power, Lighting & Communications	460 [Roofing and Moisture Protection
410		Elevator - Lifts	464 [Tower Crane Operator
412		Fire Suppression	461 [☐ Solar Photovoltaic/Hot Water Systems
413		Furnishings - Furniture and Window Treatments	465	☐ Soil/Groundwater Remediation
415	\boxtimes	General Building Construction, Equal or Less than \$250,000		☐ Warning Sirens
420		General Building Construction, \$250,000 to \$1,500,000	470	☐ Water Supply Elevated Tanks
425		General Building Construction, Over \$1,500,000	475 [☐ Water Supply Wells
428	\boxtimes	Glass and/or Glazing	480 [☐ Wood, Plastics & Composites - Structural &
429		Hazardous Material Removal		Architectural
430		Heating, Ventilating and Air Conditioning (HVAC)	499 [Other
433		Insulation - Thermal		
435		Masonry/Tuck pointing		
~		SANT		
		f Wisconsin Certifications		
1	Ш	Class 5 Blaster - Blasting Operations and Activities 2500 feet	and clos	ser to inhabited buildings for quarries, open pits and
_	_	road cuts.		
2	Ш	Class 6 Blaster - Blasting Operations and Activities 2500 feet		
		excavations, basements, underwater demolition, underground		
3		Class 7 Blaster - Blasting Operations and Activities for structu		iter than 15 ' in height, bridges, towers, and any of
_	_	the objects or purposes listed as "Class 5 Blaster or Class 6 E		
4	닏	Petroleum Above/Below Ground Storage Tank Removal and I		
5	Ш	Hazardous Material Removal (Contractor to be certified for as		
		of Health Services, Asbestos and Lead Section (A&LS).) See		
		www.dhs.wisconsin.gov/Asbestos/Cert. State of Wisconsin Pe	ertorman	ice of Asbestos Abatement Certificate must be
^		attached.	. la. ul	and minintered by the date of the Control of the Control
6	Ш	Certification number as a Certified Arborist or Certified Tree V	vorker a	s administered by the international Society of
7	_	Arboriculture	Tor I line	with the partification in the settlement of the settlement
7		Pesticide application (Certification for Commercial Applicator I		with the certification in the category of turn and
•		landscape (3.0) and possess a current license issued by the E	JATCP)	
8		State of Wisconsin Master Plumbers License.		

SECTION B: PROPOSAL

Please refer to the Bid Express Website at https://bidexpress.com look up contract number and go to Section B: Proposal Page

You can access all City of Madison bid solicitations for FREE at www.bidexpress.com

Click on the "Register for Free" button and follow the instructions to register your company and yourself. You will be asked for a payment subscription preference, since you may wish to bid online someday. Simply choose the method to pay on a 'per bid' basis. This requires no payment until / unless you actually bid online. You can also choose the monthly subscription plan at this time. You will, however, be asked to provide payment information. Remember, you can change your preference at anytime. You will then be able to complete your free registration and have full access to the site. Your free access does not require completion of the 'Digital ID' process, so you will have instant access for viewing and downloading. To be prepared in case you ever do wish to bid online, you may wish to establish your digital ID also, since you cannot bid without a Digital ID.

If you have any problems with the free registration process, you can call the bidexpress help team, toll free at 1-888-352-2439 (option 1, option1).

SECTION C: SMALL BUSINESS ENTERPRISE

Instructions to Bidders City of Madison SBE Program Information

2 Small Business Enterprise (SBE) Program Information

2.1 Policy and Goal

The City of Madison reaffirms its policy of nondiscrimination in the conduct of City business by maintaining a procurement process which remains open to all who have the potential and ability to sell goods and services to the City. It is the policy of the City of Madison to allow Small Business Enterprises (SBE) maximum feasible opportunity to participate in City of Madison contracting. The bidder acknowledges that its bid has been submitted in accordance with the SBE program and is for the public's protection and welfare.

Please refer to the "ADVERTISEMENT FOR BIDS" for the goal for the utilization of SBEs on this project. SBEs may participate as subcontractors, vendors and/or suppliers, which provide a commercially useful function. The dollar value for SBE suppliers or 'materials only' vendors shall be discounted to 60% for purposes of meeting SBE goals.

A bidder which achieves or exceeds the SBE goal will be in compliance with the SBE requirements of this project. In the event that the bidder is unable to achieve the SBE goal, the bidder must demonstrate that a good faith effort to do so was made. Failure to either achieve the goal or demonstrate a good faith effort to do so will be grounds for the bidder being deemed a non-responsible contractor ineligible for award of this contract.

A bidder may count towards its attainment of the SBE goal only those expenditures to SBEs that perform a commercially useful function. For purposes of evaluating a bidder's responsiveness to the attainment of the SBE goal, the contract participation by an SBE is based on the percentage of the total base bid proposed by the Contractor. The total base bid price is inclusive of all addenda.

Work performed by an SBE firm in a particular transaction can be counted toward the goal only if it involves a commercially useful function. That is, in light of industry practices and other relevant considerations, does the SBE firm have a necessary and useful role in the transaction, of a kind for which there is a market outside the context of the SBE Program, or is the firm's role a superfluous step added in an attempt to obtain credit towards goals? If, in the judgment of the Affirmative Action Division, the SBE firm will not perform a commercially useful function in the transaction, no credit towards goals will be awarded.

The question of whether a firm is performing a commercially useful function is completely separate from the question of whether the firm is an eligible SBE. A firm is eligible if it meets the definitional criteria and ownership and control requirements, as set forth in the City of Madison's SBE Program.

If the City of Madison determines that the SBE firm is performing a commercially useful function, then the City of Madison must then decide what that function is. If the commercially useful function is that of an SBE vendor / supplier that regularly transacts business with the respective product, then the City of Madison will count 60% of the value of the product supplied toward SBE goals.

To be counted, the SBE vendor / supplier must be engaged in selling the product in question to the public. This is important in distinguishing an SBE vendor / supplier, which has a regular trade with a variety of customers, from a firm which performs supplier-like functions on an <u>ad hoc</u> basis or for only one or two contractors with whom it has a special relationship.

A supplier of bulk goods may qualify as an eligible SBE vendor / supplier if it either maintains an inventory or owns or operates distribution equipment. With respect to the distribution equipment; e.g., a fleet of trucks, the term "operates" is intended to cover a situation in which the supplier leases the equipment on a regular basis for its entire business. It is not intended to cover a situation in which the firm simply provides drivers for trucks owned or leased by another party; e.g., a prime contractor, or leases such a party's trucks on an ad hoc basis for a specific job.

If the commercially useful function being performed is not that of a qualified SBE vendor / supplier, but rather that of delivery of products, obtaining bonding or insurance, procurement of personnel, acting as a broker or manufacturer's representative in the procurement of supplies, facilities, or materials, etc., only the fees or commissions will apply towards the goal.

For example, a business that simply transfers title of a product from manufacturer to ultimate purchaser; e. g., a sales representative who re-invoices a steel product from the steel company to the Contractor, or a firm that puts a product into a container for delivery would not be considered a qualified SBE vendor / supplier. The Contractor would not receive credit based on a percentage of the cost of the product for working with such firms

Concerning the use of services that help the Contractor obtain needed supplies, personnel, materials or equipment to perform a contract: only the fee received by the service provider will be counted toward the goal. For example, use of a SBE sales representative or distributor for a steel company, if performing a commercially useful function at all, would entitle the Contractor receiving the steel to count only the fee paid to the representative or distributor toward the goal. This provision would also govern fees for professional and other services obtained expressly and solely to perform work relating to a specific contract.

Concerning transportation or delivery services: if an SBE trucking company picks up a product from a manufacturer or a qualified vendor / supplier and delivers the product to the Contractor, the commercially useful function it is performing is not that of a supplier, but simply that of a transporter of goods. Unless the trucking company is itself the manufacturer or a qualified vendor / supplier in the product, credit cannot be given based on a percentage of the cost of the product. Rather, credit would be allowed for the cost of the transportation service.

The City is aware that the rule's language does not explicitly mention every kind of business that may contribute work on this project. In administering these programs, the City would, on a case-by-case basis, determine the appropriate counting formula to apply in a particular situation.

2.2 Contract Compliance

Questions concerning the SBE Program shall be directed to the Contract Compliance Officer of the City of Madison Department of Civil Rights, Affirmative Action Division, 210 Martin Luther King, Jr. Blvd., Room 523, Madison, WI 53703; telephone (608) 266-4910.

2.3 Certification of SBE by City of Madison

The Affirmative Action Division maintains a directory of SBEs which are currently certified as such by the City of Madison. Contact the Contract Compliance Officer as indicated in Section 2.2 to receive a copy of the SBE Directory or you may access the SBE Directory online at www.cityofmadison.com/dcr/aaTBDir.cfm.

All contractors, subcontractors, vendors and suppliers seeking SBE status must complete and submit the Targeted Business Certification Application to the City of Madison Affirmative Action Division by the time and date established for receipt of bids. A copy of the Targeted Business Certification Application is available by contacting the Contract Compliance Officer at the address and telephone indicated in Section 2.2 or you may access the Targeted Business Certification Application : online www.citvofmadison.com/dcr/aaTBDir.cfm. Submittal of the Targeted Business Certification Application by the time specified does not guarantee that the applicant will be certified as a SBE eligible to be utilized towards meeting the SBE goal for this project.

2.4 Small Business Enterprise Compliance Report

2.4.1 Good Faith Efforts

Bidders shall take all necessary affirmative steps to assure that SBEs are utilized when possible and that the established SBE goal for this project is achieved. A contractor who self performs a portion of the work, and is pre-qualified to perform that category of work, may subcontract that portion of the work, but shall not be required to do so. When a bidder is unable to achieve the established SBE goal, the bidder must demonstrate that a good faith effort to do so was made. Such a good faith effort should include the following:

- 2.4.1.1 Attendance at the pre-bid meeting.
- 2.4.1.2 Using the City of Madison's directory of certified SBEs to identify SBEs from which to solicit bids.
- 2.4.1.3 Assuring that SBEs are solicited whenever they are potential sources.
- 2.4.1.4 Referring prospective SBEs to the City of Madison Affirmative Action Division for certification.
- 2.4.1.5 Dividing total project requirements into smaller tasks and/or quantities, where economically feasible, to permit maximum feasible SBE participation.
- 2.4.1.6 Establishing delivery schedules, where requirements permit, which will encourage participation by SBEs.
- 2.4.1.7 Providing SBEs with specific information regarding the work to be performed.
- 2.4.1.8 Contacting SBEs in advance of the deadline to allow such businesses sufficient time to prepare a bid.
- 2.4.1.9 Utilizing the bid of a qualified and competent SBE when the bid of such a business is deemed reasonable (i.e. 5% above the lowest bidder), although not necessarily low.
- 2.4.1.10 Contacting SBEs which submit a bid, to inquire about the details of the bid and confirm that the scope of the work was interpreted as intended.

2.4.2 Reporting SBE Utilization and Good Faith Efforts

The Small Business Enterprise Compliance Report is to be submitted by the <u>bidder</u> with the bid: This report is due by the specified bid closing time and date. Bids submitted without a completed SBE Compliance Report as outlined below

shall be deemed non-responsible and the bidder ineligible for award of this contract.

- 2.4.2.1 If the Bidder <u>meets or exceeds</u> the goal established for SBE utilization, the Small Business Enterprise Compliance Report shall consist of the following:
 - 2.4.2.1.1 **Cover Page,** Page C-6; and
 - 2.4.2.1.2 **Summary Sheet,** C-7.
- 2.4.2.2 If the bidder <u>does not meet</u> the goal established for SBE utilization, the Small Business Enterprise Compliance Report shall consist of the following:
 - 2.4.2.2.1 **Cover Page,** Page C-6;
 - 2.4.2.2.2 **Summary Sheet,** C-7; and
 - 2.4.2.2.3 **SBE Contact Report**, C-8 and C-9. (A <u>separate</u> Contact Report must be completed for <u>each applicable</u> SBE which is <u>not utilized</u>.)

2.5 Appeal Procedure

A bidder which does not achieve the established goal and is deemed <u>non-responsible</u> for failure to demonstrate a good faith effort to achieve such goal and subsequently denied eligibility for award of contract may, within 72 hours of receiving such notification, appeal that decision to a special appeals committee composed of three (3) members of the Affirmative Action Commission, three (3) members of the Board of Public Works and a seventh member appointed by the Mayor. All appeals must be made in writing to the City Engineer and <u>received</u> within 72 hours of City of Madison's notice. Postmark not applicable.

2.6 SBE Requirements After Award of the Contract

The successful bidder shall identify SBE subcontractors, suppliers and vendors on the subcontractor list in accordance with the specifications. The Contractor shall submit a detailed explanation of any variances between the listing of SBE subcontractors, vendors and/or suppliers on the subcontractor list and the Contractor's SBE Compliance Report for SBE participation.

No change in SBE subcontractors, vendors and/or suppliers from those SBEs indicated in the SBE Compliance Report will be allowed without prior approval from the Engineer and the Affirmative Action Division. The contractor shall submit in writing to the City of Madison Affirmative Action Division a request to change any SBE citing specific reasons which necessitate such a change. The Affirmative Action Division will use a general test of reasonableness in approving or rejecting the contractor's request for change. If the request is approved, the Contractor will make every effort to utilize another SBE if available.

The City will monitor the project to ensure that the actual percentage commitment to SBE firms is carried out.

2.7 SBE Definition and Eligibility Guidelines

A Small Business Enterprise is a business concern awarded certification by the City of Madison. For the purposes of this program a Small Business Enterprise is defined as:

- A. An independent business operated under a single management. The business may not be a subsidiary of any other business and the stock or ownership may not be held by any individual or any business operating in the same or a similar field. In determining whether an entity qualifies as a SBE, the City shall consider all factors relevant to being an independent business including, but not limited to, the date the business was established, adequacy of its resources for the work in which it proposes to involve itself, the degree to which financial, equipment leasing and other relationships exist with other ineligible firms in the same or similar lines of work. SBE owner(s) shall enjoy the customary incidents of ownership and shall share in the risks and profits commensurate with their enjoyment interests, as demonstrated by an examination of the substance rather than form or arrangements that may be reflected in its ownership documents.
- B. A business that has averaged no more than \$4.0 million in annual gross receipts over the prior three year period and the principal owner(s) do not have a personal net worth in excess of \$1.32 million.

Firm and/or individuals that submit fraudulent documents/testimony may be barred from doing business with the City and/or forfeit existing contracts.

SBE certification is valid for one (1) year unless revoked.

			-

SECTION D: SPECIAL PROVISIONS

YAHARA HILLS FACILITY IMPROVEMENTS-WINDOW REPLACEMENT CONTRACT NO. 7459

It is the intent of these Special Provisions to set forth the final contractual intent as to the matter involved and shall prevail over the Standard Specifications and plans whenever in conflict therewith. In order that comparisons between the Special Provisions can be readily made, the numbering system for the Special Provisions is equivalent to that of the Specifications.

Whenever in these Specifications the term "Standard Specifications" appears, it shall be taken to refer to the City of Madison Standard Specifications for Public Works Construction and Supplements thereto.

For this project, payment of prevailing wages (white sheet) shall be required unless the box indicating prevailing wages are not required is checked below. Prevailing wages shall not be required when this box is checked. If prevailing wages (white sheets) are required, the wages and benefits paid on the contract shall not be less than those specified in the Prevailing Wage Determination included with these contract documents for the following types of work: Building or Heavy Construction Sewer, Water, or Tunnel Construction Local Street or Miscellaneous Paving Construction Residential or Agricultural Construction

When multiple boxes are checked, worker's wages may vary according to the type and area of work performed. It is the responsibility of the Contractor to determine and apply the appropriate wage rate for the specific work assigned.

SECTION 102.12: BEST VALUE CONTRACTING

This Contract shall be considered a Best Value Contract if the Contractor's bid is equal to or greater than \$55,500 for a single trade contract; or equal to or greater than \$271,500 for a multi-trade contract pursuant to MGO 33.07(7).

SECTION 109.2 PROSECUTION OF THE WORK

Work shall begin only after the contract is completely executed. The Contractor shall begin work within seven (7) days after receiving the start work letter. It is anticipated that the start work letter shall be issued on or about April 30th, 2015, after this time the contractor shall order all necessary materials with substantial lead times to ensure that all necessary materials are on site to begin construction work on **November 16th, 2015**.

SECTION 109.7 TIME OF COMPLETION

Contract Closeout: The point in the contract where all contractual requirements associated with the City of Madison, Board of Public Works contract has been successfully met.

Construction Closeout: The point in the contract where all contractual requirements associated the execution of the work as described in the plans, specifications, and other documents have been successfully met.

The golf and winter sports seasons for the Yahara Hills Clubhouse allows for the construction work to begin on **November 16th**, **2015** and to be completed on or before **January 15th**, **2016**.

Construction Closeout shall occur on or before January 15th, 2016.

Contract Closeout shall occur on or before February 26th 2016.

Bidding Documents

January 14, 2015

Yahara Hills Facility Improvements Window Replacement

6701Highway 12 Madison, WI 53718

CONTRACT NO. 7459



Owner:

City of Madison

210 Martin Luther King Junior Blvd. Madison, WI 53703

Architect:



building relationships

116 East Dayton Street Madison, WI 53703 608.825.0094 – 608.251.7515

YAHARA HILLS FACILITY IMPROVEMENTS WINDOW REPLACEMENT TABLE OF CONTENTS

DESCRIPTION

DIVISION 00 - PROCUREMENT AND CONTRACTING REQUIREMENTS

DIVISION 01 - GENERAL REQUIREMENTS

01 00 00 GENERAL REQUIREMENTS

DIVISION 02- CONCRETE

02 41 19 SELECTIVE STRUCTURE DEMOLITION

DIVISION 06- WOOD, PASTICS AND COMPOSITES

06 10 00 ROUGH CARPENTRY 06 20 00 FINISH CARPENTRY

DIVISION 07- THERMAL AND MOISTURE PROTECTION

07 21 00 THERMAL INSULATION 07 61 00 SHEET METAL ROOFING

DIVISION 08- OPENINGS

08 11 13 HOLLOW METAL DOORS AND FRAMES

08 14 16 FLUSH WOOD DOORS

08 14 33 STILE AND RAIL WOOD DOORS

08 71 00 DOOR HARDWARE

08 71 13 AUTOMATIC DOOR OPERATORS

08 80 00 GLAZING

DIVISION 09- FINISHES

09 01 90 MAINTENANCE OF PAINTING AND COATING

09 29 00 GYPSUM BOARD

09 65 13 RESILIENT BASE AND ACCESSORIES

09 65 19 RESILIENT TILE FLOORING

09 91 00 PAINTING

DIVISION 26- ELECTRICAL

26 05 00 COMMON WORK RESULTS FOR ELECTRICAL

DRAWINGS (DRAWINGS ARE 24"X36" FORMAT AND BOUND SEPARATELY)

T100 COVER SHEET & PROJECT DATA

A100 KEYPLAN & ELEVATIONS

A101 SECTIONS & DETAILS

SECTION 01 00 00 GENERAL REQUIREMENTS

2	
3	

1

4	Contents	
5	PART 1 – GENERAL	
6	1.1. SCOPE	
7	1.2. PRE-BID INFORMATION	2
8	1.3. CONTACTS	2
9	1.4. QUALIFICATIONS OF BIDDER	2
10	1.5. WORK BY THE OWNER AND OWNER FURNISHED EQUIPMENT	
11	1.6. SALVAGE MATERIALS	2
12	1.7. PROVISIONS FOR FUTURE WORK	
13	1.8. SPECIAL SITE CONDITIONS	
14	1.9. ALTERNATES	
15	1.10. STANDARD SPECIFICATIONS	
16	1.11. GENERAL REQUIREMENTS	
17	1.12. CONTRACTOR'S RESPONSIBILITY PRIOR BIDDING	
18	1.13. PAYMENT AND CHANGE ORDERS	
19	1.14. COOPERATION AND RESPONSIBILITIES BETWEEN TRADES	
20	1.15. SUBMITTALS	
20 21	1.16. GUARANTEES	
	1.17. SCHEDULE OF OPERATIONS.	
22	1.18. DRAWINGS, SPECIFICATIONS AND OTHER DOCUMENTS	
23	•	
24	1.19. QUALITY ASSURANCE	
25	1.20. CODES AND PERMITS	
26	1.21. ENVIRONMENT, SAFETY AND HEAITH (EHS)	
27	1.22. STAIRS, SCAFFOLDS, HOISTS, ELEVATORS OR CRANES	
28	1.23. SAFEGUARDS - EXISTING EQUIPMENT, UNDERGROUND UTILITIES AND ARTIFACTS	
29	1.24. OPERATION AND MAINTENANCE DATA	
30	1.25. ACCESS PANELS AND DOORS	
31	1.26. LOOSE AND DETACHABLE PARTS	
32	PART 2 – PRODUCTS	
33	2.1. SPECIFIED ITEMS - SUBSTITUTES	
34	2.2. APPROVED TESTING LABORATORIES	15
35	2.3. HAZARDOUS SUBSTANCES	
36	2.4. BARRICADES, SIGNS, WARNING DEVICES, AND TEMPORARY PLASTIC BARRIERS	
37	2.5. SEALING AND FIRESTOPPING	
38	PART 3 – EXECUTION	17
39	3.1. PROJECT MEETINGS	17
40	3.2. CONTINUITY OF SERVICE, TRAFFIC, SHUTDOWN AND ACCESS	17
41	3.3. DEMOLITION	17
42	3.4. TEMPORARY CONSTRUCTION	18
43	3.5. INSTALLATION	19
44	3.6. DELIVERY, STORAGE AND HANDLING OF MATERIALS	19
45	3.7. CONCRETE WORK	
46	3.8. OPENINGS, SLEEVES, CUTTING, STRUCTURAL ATTACHMENT, PATCHING AND PAINTING	
47	3.9. IDENTIFICATION	
48	3.10. TRAINING AND DEMONSTRATION	
49	3.11. TESTS, PUNCH LIST AND FINAL ACCEPTANCE	
4 9	3.12. CLEANING	
51	APPENDIX A - WASTE MATERIALS ESTIMATING SHEET	
51 52	APPENDIX B - LANDFILL LOG	
	APPENDIX C - WASTE DIVERSION LOG	
53 = 1	ALLEIANY C. MANIE DIAFINION FOOTH	
54		

PART 1 - GENERAL

55 56 57

58 59

60

61

62

1.1. SCOPEA. Summary of Work:

Project includes replacement of existing single-pane glazing with new insulated glazing units, replacement of existing doors, removal of existing wood window units and replacement with solid panels and frame wall with the addition of electrical receptacles, installation of a new vestibule at the clubhouse at Yahara Hills Golf Course.

1.2. PRE-BID INFORMATION

A. There will be a pre-bid tour of the existing building on **WEDNESDAY**, **FEBRUARY4**th, **2015** at **1:00** PM to provide bidders the opportunity to acquaint themselves with the project. A representative from the designer's office will be present to take questions that will be answered by addendum. Alternate site visits may be arranged with the owner Project Manager.

1.3. CONTACTS

- A. Send all pre-bid inquiries to the owner's project management
- B. The owner's designee for project management:
 - 1. Paul Stauffer
 - 2. Company: City of Madison
- 3. Address: Room 115, 210 Martin Luther King Jr. Blvd.
 - 4. Phone: 608-266-4366
 - 5. Email: pstauffer@cityofmadison.com
- 13 C. The owner's designee for architecture and engineering is:
 - 1. Amy Hasselman Architect
 - 2. Company: KONTEXT Architects
 - 3. Address: 116 E Dayton St., Madison WI 53703
 - 4. Phone: 608-825-0094 Ext. 33
 - 5. Email: amy@KONTEXTarchitects.com

1.4. QUALIFICATIONS OF BIDDER

- A. By submitting the bid, the bidder and each subcontractor certifies as to meeting the following requirements:
 - 1. Has completed one projects of at least 50% of the size or value of the division of work being bid and the type of work completed is similar to that being bid. Additional requirements will be described in the appropriate technical section of these specifications.
 - 2. Has access to all necessary equipment and has organizational capacity and technical competence necessary to do the work properly and expeditiously.
 - 3. Maintains a permanent place of business.

1.5. WORK BY THE OWNER AND OWNER FURNISHED EQUIPMENT

- A. Any asbestos removal shall be performed by owner under a separate contract. There is no anticipated asbestos removal anticipated for this project, however, existing building materials that may have hazardous content and are located within the work area (example: floor tile, ceiling tile, pipe insulation) shall be sampled, tested, and removed by the City. If any suspect hazardous building materials are found by the contractor during demolition or renovation work that have not been sampled and tested, work must stop and a certified hazardous material inspector must be contacted by the City to assess the situation. Inaccessible areas may exist within the facility.
- B. The following work will be accomplished by the owner or will be let under separate contracts and will not be included under this Contract. The contractor shall coordinate his work with the work provided:
 - During the course of this contract, the Yahara Clubhouse shall be undergoing an HVAC upgrade under a different contract where the mechanical and electrical systems shall be upgraded. The contractor for this HVAC upgrade work shall provide an electrical panel to tie in the new electrical circuits as specified in this contract. The locations of this panel shall be in the electrical room on the east side of the basement.
 - Additionally, the HVAC contractor shall provide temporary heat for the interior space of the Clubhouse. Interior temperatures shall be maintained between 45°F and 65°F as required for the installing of interior woodwork and throughout the placing of this and applying coating, varnish or paint until these finishes are completely dried or cured. Note, when exterior finishes are applied, the window replacement contractor shall be responsible for any exterior tenting and temporary heat to these exterior portion of the work space. Please refer to SECTION 3.4 TEMPROARY CONSTRUCTION.

1.6. SALVAGE MATERIALS

A. No materials removed from this project shall be reused except where stated on the plans and specifications. All materials removed shall become the property of and shall be disposed of by the Contractor.

1.7. PROVISIONS FOR FUTURE WORK

A. Electric strikes with conduit and wiring shall be installed per plans and specifications on some entry doors for future installation of a keyless entry system which is to be installed at a later date and is not a part of this contract.

1.8. SPECIAL SITE CONDITIONS

- A. Unless otherwise noted, construction operations shall be limited to the hours between 7:30 a.m. and 6:00 p.m., Mondays through Fridays, except for holidays. This facility has a building security system and shall be armed and unarmed each day by the Park staff. The contractor is responsible for coordinating work schedules with the Parks Staff in order to allow adequate time to arm and disarm the system. A request must be made to the owner forty-eight hours in advance for approval of work days or hours other than those stated above. Compliance is required with applicable Noise Ordinances.
- B. The existing toilets for the Clubhouse has been shut down for the season and not available for use. The Contractor shall provide and maintain sanitary temporary toilets, located where directed by the owner, in sufficient number required for the force employed. The toilets shall comply with International Building Code Chapter 29 on Plumbing Systems. Toilets shall be

1.9. ALTERNATESA. Not applicable

1.10. STANDARD SPECIFICATIONS

A. The City of Madison Standard Publications for Public Works Construction (Edition at publication date of this bid) forms a part of these contract documents as if attached hereto. These Standard Specifications are available from the City Engineer, City Engineering Division, Room 115, City County Building, 210 Martin Luther King Jr. Blvd., Madison, WI 53710 or electronically from the City Website http://www.cityofmadison.com/business/pw/specs.cfm. The Contractor shall review these standard specifications prior to preparation of proposal for the work to be done under this contract. Failure to do so does not relive the Contractor from meeting all requirements.

1.11. GENERAL REQUIREMENTS

- A. All articles in these General Requirements are applicable to all Divisions fully as if repeated within that Division. The Conditions of the Contract, General and Supplementary General Conditions, and these General Requirements shall apply to the Contractor engaged in this work. Items listed under Scope of Work are not necessarily all inclusive. These specifications and drawings are intended to include everything necessary to perform the entire work properly. Every item necessarily required might not be specifically mentioned or shown. Unless expressly stated, all systems and equipment shall be complete and operable. All devices and installation methods necessary for a functioning system are considered included in this contract even if a detail is missing or unclear. The words "furnish", "install", "as required", and "provide" shall mean the same in a sense that the Contractor shall furnish and install all the necessary materials, apparatus, and devices to complete the equipment and systems installation herein specified, except such parts as are specifically exempted herein. This also includes that the contractor demolishes and disposes of an existing item if demolition is required to install the new item, even if demolition drawings or specification don't mention demolition of the specific item. If an item is either called for in the specifications or shown on the plans, it shall be considered sufficient for the inclusion of said item in this contract.
- B. The terms "city", "owner", city engineer" and "project manager" are used interchangeably. The terms "contractor", "sub-contractor" and "general contractor" are used interchangeably.
- C. Portions of these specifications are of the abbreviated, simplified type and may include incomplete sentences. Omissions of words or phrases such as "the Contractor shall", "in conformity with", "shall be", "as noted on the drawings", "in accordance with details", are intentional. Omitted words or phrases shall be supplied by inference in the same manner, as they are when a note occurs on the drawings. Such terms as approved, reviewed, equal, as directed, , as permitted, acceptable, satisfactory mean by or to the owner.
- D. If a conflict exists within the Specifications or exists within the Drawings, the Contractor shall furnish the item, system, or workmanship, which is the highest quality, largest, largest quantity or most closely fits the owner's intent. Materials and labor shall be new (unless noted or stated otherwise), first class, and workmanlike, and shall be subject at all times to the owner's inspections, tests and approval from the commencement until the acceptance of the completed work. Whenever a particular manufacturer's product is named, it is intended to establish a level of quality and performance requirements unless more explicit restrictions are stated to apply. It must be understood that the details and drawings are diagrammatic. The Contractor shall verify all dimensions at the site and be responsible for their accuracy. If items are too large to fit into existing space Contractor shall provide smaller model of same type upon approval by owner at no cost to owner. All sizes as given are minimum except as noted. Prior to bidding, bidder must visit site to become familiar and verify existing conditions. Failure to do so does not relieve the bidder from the responsibility to verify existing conditions, to point out errors in drawings or specifications or code violations.
- E. The area to be set aside for the work under this contract is shown on the drawings, and the Contractor shall confine the construction to the immediate area within the construction limits. The Contractor shall immediately upon entering the site for purpose of beginning work, locate general reference points and take such action as is necessary to prevent their destruction. The Contractor shall lay out its work and be responsible for all lines, elevations and measurements of the building and other work executed under its Contract. The Contractor must exercise proper precaution to verify dimensions on the drawings before laying out work and will be held responsible for any error resulting from failure to exercise such precaution. The Contractor shall verify grades, lines, levels, locations, and dimensions as shown on drawings and report any errors or inconsistencies to owner before commencing work. Starting of work by the Contractor shall imply acceptance of existing conditions. Confine all operations, equipment, apparatus and storage of materials, to the immediate area of work to the greatest possible extent. Contractor shall ascertain, observe and comply with all rules and regulations in effect on the project site, including but not limited to parking and traffic regulations, use of walks, security restrictions and hours of allowable ingress and egress. Any special traffic control during construction involving lane closures shall be in accordance with the federal standard, Manual of Uniform Traffic Control Devices.
- F. The work site shall be kept clean and neat at all times. Accumulation of debris shall be avoided and all new equipment and material shall be stored neatly and protected. Failure to comply will result in the contractor responsible for the disorderly conditions to be removed from job site.
- G. Owner will not furnish Watchpersons. The Contractor shall provide such precautionary measures, to include the furnishing of watchpersons if deemed necessary, to protect persons and property from damage or loss where the Contractor's work is involved. The contractor is responsible for securing any material stored on site. In case of theft or damage

1.12. CONTRACTOR'S RESPONSIBILITY PRIOR BIDDING

- A. Bidders shall bring inadequacies, omissions or conflicts to owner's attention at least ten (10) days before the date set for bid submission. Prompt clarification will be supplied to all bidders of record by addendum. Failure to request clarification or interpretation of the drawings and specifications will not relieve the successful Bidder of responsibility. Signing of the contract will be considered as implicitly denoting that the Contractor has thorough understanding of the scope of work, existing conditions, and comprehension of the contract documents. Owner is not responsible for verbal instructions.
- B. During bidding time owner will allow contractors to visit the site to familiarize themselves with the existing conditions and to ask questions for clarification. Failure to attend the scheduled walkthrough implies that the contractor accepts all existing conditions and includes all work to handle existing conditions in his bid price.
- C. Prior bidding, bidder must obtain information on payment conditions, discounts, shipping charges, and other cost from vendor and/or manufacturer of the products specified.

1.13. PAYMENT AND CHANGE ORDERS

- A. PAYMENTS: will be made based on progress of work. No payments will be made for occurred overhead cost that did not materialize in actual installation. Examples of cost to the contractor that is not part of partial payment are project management cost, bond cost etc. These cost will be covered proportionally for actual work done on site. No payments shall be made for material that is not installed.
- B. PAY APPLICATION: The Contractor is responsible for providing the Owner partial payment applications on form AIA Document G702 Application for Payment and AIA Document G703 Continuation Sheet or equivalent form (with schedule of values). Before the first Application for Payment, the Contractor shall submit to the A/E a schedule of values of the various portions of the Work, including quantities if required by the A/E aggregating the total Contract Sum, divided so as to facilitate payments to Subcontractors. Prepare a schedule of values in such form and supported by such substantiating data as the A/E and Owner may require. Each item in the schedule of values shall include its proper share of overhead and profit. This schedule, when approved by the A/E, shall be used only as a basis for reviewing the Contractor's Applications for Payment.
- C. CHANGE ORDERS: Changes only will be accepted if approved prior work done. No payment shall be made if contractor if contractor commences work without a cost is agreed on. In case of field change orders a price range has to be agreed on at minimum. If contractor does not provide cost before the additional work is done, it is assumed the contractor agreed that this work was part of the original contract.
- D. CHANGE ORDER MARKUP: Contractor shall supply all documentation for evaluation of reasonableness of change order price. These include but are not limited to subcontractor quotes, supplier quotes, time estimates and others. Markup on subcontractor price shall not exceed the value allowed by the Standard Specifications referenced in this contract. This markup will cover all the contractor expenses including added bond, insurance and other cost.

1.14. COOPERATION AND RESPONSIBILITIES BETWEEN TRADES

- A. The Contractor assumes responsibility for all work specified in this contract except for work explicitly noted as be done by owner or a Contractor separately hired by owner. The Contractor coordinate the work of all trades on the project. If plans or specifications designate parts of the work to be done by a specific trade it is meant as a suggestion only. It is up to the trades to agree on division of work and cost. Any work not done by a subcontractor will be the responsibility of the contractor (general contractor, party the owner is in contract with).
- B. All Contractors shall work in cooperation with the Contractor and with each other, and fit their work into the structure as job conditions may demand. Owner shall make all final decisions as to the right-of-way and run of pipe, ducts, etc., at pre-arranged meetings with responsible representatives of the Contractors involved. Contractor(s) shall coordinate the work with adjacent work with other Contractors prior to installation and shall cooperate with all other trades to facilitate the general progress of the work. The Contractor shall coordinate and schedule the work of all its subcontractors, and shall furnish all information required by them for proper scheduling and execution of the work. In the same manner, the Contractor shall coordinate the work with that of owner, and any other Contractor operating in the area, including reasonable adjustments of schedule in order to allow other Contractors or the owner to do their work. Any installed work that is not coordinated and that interferes with other Contractor's work shall be removed or relocated at the Contractor's expense.
- C. In case it is indicated which trade is responsible for which work, this is meant as a suggestion and it is the Contractor's responsibility in its contracts with subcontractors to clarify who ultimately will do the work. If conflicts arise between the Contractor and subcontractor about who is responsible for which work to be done it is the Contractor's responsibility to make sure the work gets done in time even if the dispute between Contractor and subcontractor gets settled later.

1.15. SUBMITTALS

- A. Documents have to be submitted in electronic form (PDF) as described elsewhere in addition to hardcopies no later than 3 business days after start work letter is issued. Owner will review, and process shop drawings and other required submittals with reasonable promptness. No delay will be allowed in the progress of the job attributable to Contractor's failure to supply submittals in time. PDF shall be in good quality in electronic original from manufacturer. Scanned PDF are not acceptable.
- B. The Contractor shall submit three (3) prints of all shop drawings, submittal data consisting of brochures, catalogs, material lists, wiring diagrams, Material Safety Data Sheets (MSDS), samples, erection drawings, and equipment layouts for review by owner. General catalog sheets showing a series of the same device is not acceptable unless the specific model is clearly marked. Each submittal shall be provided together with a transmittal letter or form. Each original transmittal shall be assigned a transmittal number. The number shall begin with the first initial of the name of the Contractor's firm followed by a

- 1 sequential numbering system. The re-submittals shall indicate the same number with numerical suffix in sequence. Each transmittal shall itemize the enclosures and indicate the distribution of the transmittal and the enclosures. The following in-3 formation shall be included on all submitted documents: Agency/Location/Address obtained, project number, building 4 name, project name. Submittals shall be grouped to include complete submittals of related systems, products, and accessories in a single submittal. Mark dimensions and values in units to match those specified. Include wiring diagrams of electrically powered equipment.
 - C. Submit all original documents providing information regarding sustainability requirements including but not limited to recycled content, VOC, certified wood, disposal certificates and transportation distance. Contractor is required to prove that material and methods used meet all requirements specified elsewhere.
 - D. Owner will return the marked and stamped drawings together with transmittal letter or form to Contractor. If re-submittal is required, owner will so note and Contractor shall make another submission for review after correction resolving the review comments on the prior submittals. The above procedure shall be repeated until owner favorably reviews the submittal. The submittals must be approved before material is ordered and fabrication is authorized.
 - E. Owner's favorable review of shop drawings and other submittals shall not relieve the Contractor of responsibility for deviations from drawings or specifications, unless the Contractor has in writing called the owner's attention to such deviations at the time of submission, and the owner has acknowledged in writing such deviations; nor shall it relieve the Contractor from responsibility for errors of any sort in such drawings. If deviations, discrepancies, or conflicts between shop drawing submittals and the drawings and specifications are discovered either prior to or after the shop drawing submittals are reviewed by owner, the drawings and specifications shall control and shall be followed. The Contractor shall be responsible for and shall check the correctness of all documents including those subcontractors prior to submitting them to owner for review.
 - The Contractor shall furnish prints of the favorably reviewed final shop drawings, erection drawings, equipment layouts and vendor data to subcontractors and suppliers for the proper coordination of their work. The Contractor shall keep one (1) complete set of the above documents at the job site for the use by owner.
 - After the completion of the project, and prior to final payment, submit:
 - 1. One (1) copy of the Waste Manifest Records to the owner, if required in accordance with "Safety and Environment" Requirements Article "HAZARDOUS SUBSTANCES".
 - 2. The original and one (1) copy of all guarantee/warranty documents.

1.16. GUARANTEES

2

5

6

7

8

9

10 11

12

13

14

15

16

17

18

19

20

21

22

23

24

25

26

27

28 29

30

31

32

33

34

35

36

37

38

39

40

41

42

43

44

45 46 47

48

49

50

51

52

53

54 55

56 57

58

59

60

61 62

63

64 65

- A. All work, material and equipment is guaranteed by the Contractor to be free of faults for at least one year or longer if specified elsewhere. This year begins from the date of final acceptance from owner. The Contractor agrees to return to the project and commence work as directed upon notification by owner and will furnish at his own expense all necessary labor and material to make proper repairs or corrections made necessary by defective material or inferior workmanship furnished or performed under this contract. If a subcontractor is not complying, the Contractor is held responsible.
- All corrections and repairs are to be made no more than 30 days after notification of the Contractor for equipment and material that is not critical to the operation of the building. Critical equipment and material, including but not limited to HVAC, roofing, electrical, elevator, shall be repaired or brought into temporary and safe working condition in less than 7 days and temporary alternatives have to be provided by the Contractor if function is critical for use of the facility. If Contractor fails to do so the owner reserves the right to perform the work himself or subcontract a different Contractor and charge the Contractor the full cost of the repair and correction and cost of any material, rental fee, labor and equipment to provide temporary relief and protection to enable safe operation of the building.
- All equipment and material warranty by the manufacturer that lasts longer than the 1-year warranty by the contractor requires sufficient documentation acceptable by the manufacturer to honor the warranty beyond the first year. documents required include manufacturer's warranty certification for this specific material and equipment at the job site, purchase orders or any other documents that will be required beyond the first year for the manufacturer to honor warranty.

1.17. SCHEDULE OF OPERATIONS

- A. Within 5 calendar days after the effective date of Start Work Letter, the Contractor shall provide a preliminary construction progress schedule.
- B. Install work in phases to accommodate owner's occupancy requirements. During the construction period coordinate operations with owner and City Project Manager.
 - Phase work according to the following operations requirements:
 - The interior work space of the Clubhouse will be available for work to begin on November 16th 2015 and all construction work shall be completed by January 15th 2016.
- After the initial submittal, the Contractor shall update the schedule as requested by the City's Project Manager.

1.18. DRAWINGS, SPECIFICATIONS AND OTHER DOCUMENTS

- A. Drawings indicate approximate locations of the various items. These items are shown approximately to scale and attempt to show how these items should be integrated with building construction. Locate all the various items on-the-job measurements in conformance with code and cooperation with other trades. Before locating items, confer with the owner as to desired location in the various areas. In no case items shall be located by scaling drawings. Contractor must relocate items and bear cost of redoing work or other trades' work necessitated by failure to comply with this requirement.
- Demolition drawings, location, circuit numbers, number and type of fixtures, type of mounting and control devices may not be correct. All sizes are approximations and have to be field-verified by contractor. In case of a discrepancy within and between the drawings that would cause and awkward or improper installation the engineer has to be notified for clarification

- prior to installation. Any work in conflict with the drawings shall be corrected at contractor's expense and at no cost to the owner. Contractor shall determine if scheduled devices fit into space and shall advice if not BEFORE ordering fixtures or devices.
 - C. Information pertaining to existing conditions that are described in the specifications or appear on the drawings is based on available records. While such data has been collected with reasonable care, there is no expressed or implied guarantee that conditions so indicated are entirely representative of those actually existing. This information is provided to inform the Contractor of known, existing conditions so that due diligence is taken by the Contractor to avoid damage. Where site observation or documents indicate existing underground utilities/services in close proximity (within four feet horizontally and/or four feet vertically) to necessary new construction work, the Contractor shall be responsible to test, probe or otherwise determine exact locations so as to prevent damage to such utilities/services.
 - D. Standard References such as ANSI, AASHO, AWWA, AISC, Commercial Standards, Federal Specifications, NEMA, UL, and the like incorporated in the requirements by reference shall be those of the latest edition at time of receiving bids, unless otherwise specified. The manufacturers, producers and their agents of required materials shall have such specifications available for reference and are fully familiar with their requirements as pertains to their product or material.
 - E. The Contractor shall not take advantage of any apparent error or omission in the plans or specifications, and the owner shall be permitted to make such corrections and interpretations as may be deemed necessary for the fulfillment of the intent of the plans and specifications.
 - F. In addition to verifying at the site all measurements shown on the Drawings, Contractor shall consult the Drawings and Specifications of related work or existing construction that may in any manner affect the work of this contract. Contractor shall promptly report to the owner, in writing, any errors, omissions, violations, or inconsistencies that may be discovered as a result of such verifications; otherwise, it shall be understood that Contractor accepts all such related data and conditions without reservations.
 - G. Each trade shall keep one set of plans and specifications on site. In addition construction bulletins, change orders etc. as applicable to the trades shall be on site.
 - H. It shall be the responsibility of the Contractor to submit to the owner within ten (10) days after final inspection, one complete marked-up set of contract drawings fully illustrating all revisions made by all the crafts in the course of the work. This shall include all field changes, adjustments, variances, substitutions and deletions, whether covered by Change Order or not. Underground utility installations must be located precisely as constructed on the marked-up drawings. Contractor shall markup changes for as-built drawings on a daily base.
 - I. Layout of existing piping, conduits, and locations of equipment are shown as exactly as could be determined during design of the facilities; but their accuracy, particularly when such layouts and drawings are schematic, cannot be guaranteed. Contractor shall check all Specifications including the Drawings for possible interference with electrical, mechanical, and structural details, as well as interference with existing building or equipment, and shall notify the owner of the interference for resolution of the interference before commencing work. Any completed work that interferes shall be corrected by Contractor at Contractor expense so that the original design can be followed.
 - J. Electronic design files may be provided by the owner at its digression as they are needed for the contractor to perform the work. Contractor shall use electronic design files on their own risk and assume all liability. Electronic documents are not contract documents and significant discrepancies may exist between these electronic files and contract documents and actual site conditions.
 - K. Contractor shall provide list with all equipment installed. This list shall contain, but not limited to, type, make and special product key and number. For grant purposes the contractor may have to provide detailed information about equipment installed and labor provided to third party institutions, such as Focus on Energy.
 - L. Using datum, the lot lines and present levels have been established as shown on the drawings. Other grades, lines, levels and benchmarks, shall be established and maintained by the Contractor, who shall be responsible for them. As work progresses, the Contractor shall lay out on forms and floor, the locations of all partitions, walls and fix column centerlines as a guide to all trades. The Contractor shall make provision to preserve property line stakes, benchmarks, or datum point. If any are lost, displaced or disturbed through neglect of any Contractor, Contractor's agents or employees, the Contractor responsible shall pay the cost of restoration.

1.19. QUALITY ASSURANCE

- A. Any installed material not meeting the specification requirements must be replaced with material that meets these specifications without additional cost to owner.
- B. All products and materials used are to be new, undamaged, clean and in good condition. Existing products and materials are not to be reused unless specifically indicated.
- C. Where equipment or accessories are used which differ in arrangement, configuration, dimensions, ratings, or engineering parameters from those indicated on the contract documents, the Contractor is responsible for all costs involved in integrating the equipment or accessories into the system and for obtaining the performance from the system into which these items are placed. This may include changes found necessary during the testing, adjusting, and balancing phase of the project.
- D. Welding procedures, welders, and welding operators for all building service piping to be in accordance with certified welding procedures of the National Certified Pipe Welding Bureau and Section 927.5 of ASME B31.9 Building Services Piping or AWS 10.9 Qualification of Welding Procedures and Welders for Piping and Tubing. Before any metallic welding is performed, Contractor to submit his Standard Welding Procedure Specification together with the Procedure Qualification Record as required by Section 927.6 of ASME B31.9 Building Services Piping. Before any metallic welding is performed, Contractor to submit his Standard Welding Procedure Specification together with the Procedure Qualification Record as required by

- Section IX of the ASME Boiler and Pressure Vessel Code and/or the National Certified Pipe Welding Bureau. Before any polyethylene fusion welding is performed, Contractor to submit certification that the welders to be used on this project have successfully demonstrated proper welding procedures in accordance with the Code of Federal Regulations, Title 49, Part 192, Section 192.285.
- E. Contractor shall assume the responsibility for the protection of all finished construction under the Contract and shall repair and restore any and all damage of finished work to its original state. Wheeling of any loads over any type of floor, either with or without plank protection, will be permitted only in rubber-tired wheelbarrows, buggies, trucks or dollies. Where structural concrete is also the finished surface, care must be taken to avoid marking or damaging those surfaces. All structures and equipment shall be constructed, installed and operated with guards, controls and other devices in place.
 - F. Contractor shall obtain complete data at the site and inspect surfaces that are to receive the Work before proceeding with fabricating, assembling, fitting or erecting any work under this contract. Contractor shall notify owner in writing in case of discrepancies between existing work and drawings, and of any defects in such surfaces that are to receive the Contractor's work. Owner will evaluate the notice and direct what remedial action will be taken.
 - G. Starting of work implies acceptance of existing work or the work of others. Removal and replacement of work applied to defective surfaces, in order to correct defects, shall be done at the expense of the Contractor who applied work to defective surfaces.
 - H. For outdoor work the Contractor shall:

6.0

- 1. Provide, erect and maintain all required planking, barricades, guard rails, temporary walkways, etc., of sufficient size and strength necessary for protection of stored material and equipment; paved surfaces, walks, curbs, gutters and drives; streets adjacent to or within project area; adjoining property and all project work to prevent accidents to the public and the workmen at the job site.
- 2. Notify adjacent property owners if their property interferes with the work so that arrangements for proper protection can be made.
- 3. Provide and maintain proper shoring and bracing to prevent earth from caving or washing into the building excavation. Provide temporary protection around openings through floors and roofs, including elevator openings, stairwells, and edge of slabs.
- 4. Provide and maintain proper shoring and bracing for existing underground utilities, sewers, etc., encountered during excavation work, to protect them from collapse or other type of damage until such time as they are to be removed, incorporated into the new work, or can be properly backfilled upon completion of new work.
- 5. Provide protection against rain, snow, wind, ice, storms, or heat to maintain all work, materials, apparatus, and fixtures, incorporated in the work or stored on the site, free from injury or damage. At the end of the day's work, cover all new work likely to be damaged. Remove snow and ice as necessary for safety and proper execution of the work.
- 6. Protect the building and foundations from damage at all times from rain, ground water and back up from drains or sewers. Provide all equipment and enclosures as necessary to provide this protection.
- 7. Damaged property shall be repaired or replaced in order to return it to its original condition. Damaged lawns shall be replaced with sod.
- 8. Protect materials, work and equipment, not normally covered by above protection, until construction proceeds to a point where the general building protection of the area where located, dispenses with the necessity therefore. Protect work outside of the building lines such as trenches and open excavations, as specified above.
- Take all necessary precautions to protect owner 's property as well as adjacent property, including trees, shrubs, buildings, sanitary and storm sewers, water piping, gas piping, electric conduit or cable, etc., from any and all damage which may result due to work on this project.
- 10. Repair work outside of property line in accordance with the requirements of the authority having jurisdiction.
- 11. Repair any work, damaged by failure to provide proper and adequate protection, to its original state to the satisfaction of owner or remove and replace with new work at the Contractor's expense.
- 12. Protect trees indicated on the drawings to remain and trees in locations that would not interfere with new construction, from all damage. Do not injure trunks, branches, or roots of trees that are to remain. Do cutting and trimming only as approved and as directed by owner. The value of trees destroyed or damaged will be charged against the account of the Contractor responsible for the damage in an amount equal to the expense of replacing the trees with those of similar kind and size.
- I. The contractor shall be fully responsible for inspecting the work of its suppliers, and subcontractors to assure that the work complies with the standards for materials and workmanship required by the contract documents. The Contractor shall:
 - 1. Monitor quality control over subcontractors, suppliers, manufacturers, products, services, site conditions, and work-manship, to produce work of the quality specified in the contract documents.
 - 2. Comply fully with manufacturer's instructions, including each step in sequence.
 - 3. Request clarification from owner before proceeding with work when manufacturers' instructions or reference standards conflict with Subcontract Documents.
 - 4. Comply with specified standards as a minimum quality for the work except when more stringent tolerances, codes, or manufactures instructions require more precise workmanship.
 - 5. Ensure that work is performed by persons specializing in the specific trade and class of work required, and qualified to produce workmanship of specified quality.
- 6. Secure products in place with positive anchorage devices designed and sized to withstand seismic, static and dynamic loading, vibration, physical distortion or disfigurement.

- 1 J. If reference standards or manufacturers' instructions contain provisions that would alter or are at variance with relation-2 ships between the parties to the contract set forth in the contract Documents, the provisions in the contract Documents 3 shall take precedence.
 - K. When required by individual Specification sections, Contractor shall provide the following services from a manufacturer's representative:
 - 1. Review of Specifications and design and concurrence or suggestions for modification.
 - 2. Site observation of conditions of use and substrate.
 - 3. Observation of the installation work in progress and on completion.
 - 4. Start up, testing, and adjustment of equipment.
 - 5. Instruction to the owner in operation and maintenance.
 - 6. Provide written signed report by manufacturer's representative documenting services provided and any comments or recommendations.
 - L. Inspection or testing performed by the owner shall not relieve the Contractor from responsibility for performing his own quality control and for complying with the requirements of the contract Documents. Owner will not be responsible for the Contractor's failure to carry out work in accordance with the contract Documents.

1.20. CODES AND PERMITS

4

5

6

7

8

9

10

11

12

13

14

15

16

17

18 19

20

21

22

23

24

25

26

27

29

30

32

36

39

41

43

44

45

46

47

48

49

50

51

52

53

54

55

56

57

58

59

60

61

- A. Applicable provisions of Public Law, the Constitution and Laws and Statutes of the State of Wisconsin and the codes and regulations of governmental departments are hereby referred to and made a part of this contract and all work performed shall be in accordance with such laws, regulations and the latest edition or supplement or amendment thereto in effect at the time of submittal of bid shall be considered to be the issue in effect (unless shown otherwise) of all applicable codes including, but not limited to:
 - 1. Wisconsin Building Code
 - 2. Wisconsin Electrical Code
 - 3. Wisconsin Mechanical Code
 - 4. Wisconsin Plumbing Code
 - 5. Wisconsin Energy Code
- 28 6. Wisconsin Fire Code
 - 7. NFPA 70 National Electrical Code
 - 8. General Services Administration 41 CFR Part 101-19
- 31 9. Americans with Disabilities Act (ADA)
 - 10. Energy Conservation Performance Standards,
- 33 Local Codes
- 34 12. Occupational Safety and Health Act (OSHA) 35
 - 13. Occupational Safety and Health Standards, Department of Labor
 - 14. Safety and Health Regulations for Construction, Department of Labor
- 37 15. Wisconsin Fire Code
- 16. National Electrical Safety Code, ANSI C2 38
 - 17. Environmental Protection Agency regulations
- 40 18. Clean Air Act
 - 19. Clean Water Act
- 42 20. Resource Conservation and Recovery Act
 - 21. Toxic substances Control Act
 - 22. Wisconsin Department of Health and Family Services
 - 23. State and Regional Water Quality Control Boards
 - 24. County and Municipal ordinances
 - B. In case of conflict or overlap of the above references, the most stringent provision shall apply.
 - C. The newest version of the a code or standard shall apply even if an older version is adopted by the Jurisdiction Having Authority.
 - D. If necessary, file and maintain Notification of Demolition and/or Renovation and Application for Permit Exemption (WDNR Form 4500-113) in accordance with the Wisconsin Administrative Code Chapter NR447.
 - E. Contractor is expected to know or to ascertain, in general and in detail, the requirements of all codes and ordinances, and all rulings and interpretations of code requirements being made by all authorities having jurisdiction over the work performed by them, applicable to the construction and operation of systems covered by this contract. Where codes or standard specifications other than those listed in this paragraph are referred to in the different Divisions of these specifications, it is understood that they apply as fully as if cited here. Where differences exist between codes affecting this work, the code affording the greatest protection to the owner shall govern.
 - F. All cost for items and procedures necessary to satisfy requirements of all applicable codes, ordinances and authorities, whether or not these are specifically covered by drawings or specifications. All cases of serious conflict or omission between the drawings, specifications, and codes shall be brought to the owner's attention as herein before specified. The Contractor shall carry out work and complete construction as required by applicable codes and ordinances and in such a manner as to obtain approval of all authorities whose approval is required.
- 63 G. Contractor is responsible for obtaining permits at its own cost including expenses for supporting documents. Deliver origi-64 nal permits to the owner before work starts. Apply for, arrange and pay for all required installation inspections required.

- Deliver originals of these certificates to the owner. Include copies of the certificates in the Operating and Maintenance Instructions. Contractor shall arrange all required inspections and correct all deficiencies at no cost to owner.
 - H. The Contractor must maintain all licenses required for the work performed and required by authorities. The Contractor must submit proof of holding the license or certificate upon request. If a Contractor loses a license for whatever reason he must inform the owner immediately after learning about that himself.
- I. PERMIT TO PENETRATE GROUND OR EXISTING SURFACES OF OWNER PROPERTY:
 - 1. Prior to any penetration of the ground or existing concrete surfaces (including the use of stakes or poles) in excess of 1.5", the Subcontractor shall obtain from the Project Representative a Permit to penetrate or Excavate Existing Surface of owner property and shall adhere to the conditions of the permit during such work. The Permit and all conditions in it shall be considered part of these specifications and shall be included in the contractor's bid amount.
 - 2. In areas where a Permit to penetrate or excavate existing surfaces of owner property is not required, contractors shall verify by safe means, prior to drilling, that no utilities or services are enclosed within the area to be drilled.

J. FIRE SAFETY PERMIT:

q

- 1. All operations with open flames or that cause sparks or is near gas lines or near combustible storage containers require a daily Fire Safety Permit issued by the Project Representative. Contractor shall not commence such work until the permit is issued. Activities requiring a Permit include, but are not limited to, electric arc and gas welding and flame cutting, other open flame operations, tar kettles, powder activated tools and excavations. Fire watch personnel shall be provided the contractor in sufficient number to continuously monitor all locations where work is conducting requiring a fire permit. The fire watch personnel shall remain on the job at least thirty minutes after such operations are completed. Fire safety personnel may be installers or welders.
- 2. Noncombustible shields or covers shall be provided by the contractor on tables, floors, walls, around the workstation, and over equipment to protect building structures, equipment and personnel from sparks and fragments of hot metal. Contractor shall also take these precautions to protect against sparks and hot metallic oxides generated by grinding, drilling or sawing operations.

1.21. ENVIRONMENT, SAFETY AND HEALTH (EHS)

- A. The owner can request additional safety or environmental protection measures at any time. If contractor does not follow safety or environmental protection requirements, the owner can hire a different contractor or self-perform to ensure compliance and charge the original contractor for the cost.
- B. Contractor shall provide all labor, materials, equipment, services and supervision required to maintain work sites that meet the environment, safety and health (ES&H) requirements of all applicable federal, state, and local regulations and protect the environment and the safety and health of its employees, the employees of its lower tier subcontractors, owner employees and the general public.
- C. The contractor shall provide a qualified onsite EHS Representative with the authority to enforce all of the safety requirements and implement the contractor's Injury and Illness Prevention Program and Hazard Abatement Plan. The contractor shall remove and replace its Health and Safety Representative at the request of the owner, if the Safety Representative is unsuccessful in enforcing the EHS requirements. The contractor's EHS representative shall conduct safety inspections of the project operations, materials, and equipment frequently throughout the day to ensure that all safety deficiencies are identified and corrected. The owner reserves the right to enforce measures if the contractor's onsite EHS representative does not enforce all requirements. Inspection findings and corrective actions taken shall be documented, and the record shall be kept on the construction work site and be made available to owner upon request. If safety deficiencies are found, owner will issue a Safety Deficiency Notice to the contractor. Upon receipt of a written Safety Deficiency Notice from the Owner, the contractor shall take appropriate action to correct the deficiency and discontinue the hazardous activity until the hazard is abated. Failure to correct or eliminate violation(s) within the period specified might result in the order to stop all or any part of the work. The contractor shall submit to the owner a written response to the Safety Deficiency Notice describing what corrective action it has taken, the date such corrective action was completed and actions that it will take to prevent future recurrence of the same incident.
- D. Provide protection for workmen, public, adjacent construction and occupants of existing building(s). Personal Protective Equipment (PPE) such as hard hats, ear plugs and dust masks, shall be provided to all employees and use shall be enforced by the onsite EHS Representative. PPE also shall be provided to site visitors near the main entrances to the jobsite. PPE shall be provided in sufficient numbers to outfit typical number of visitors (i.e. designers, inspectors, shipment workers)
- E. WORK SITE SAFETY ORIENTATION: Each employee shall receive initial EH&S orientation prior to performing any work on the project. The contractor shall maintain on the work site a detailed outline of the orientation and a signed and dated roster of all employees who have completed the project EHS indoctrination. Make documentation available to owner on request. The orientation shall, at a minimum, cover the following points:
 - 1. Employee rights and responsibilities.
 - Construction contractor responsibilities.
 - 3. Alcohol and drug abuse policy
 - Contractor's disciplinary procedures.
 - 5. First aid and medical facilities.
 - Site and project specific hazards.
 - 7. Hazard recognition and procedures for reporting or correcting unsafe conditions or practices.
 - 8. Procedures for reporting accidents and incidents.
 - 9. Fire fighting and other emergency procedures to include local warning and evacuation systems.
- 65 10. Hazard Communication Program.

- 1 11. Access to employee exposure monitoring data and medical records.
 - 12. Protection of the environment, including air, water, and storm drains from construction pollutants.
 - 13. Location of and access to reviewed project Illness and Injury Prevention Program, Hazard Analysis and Hazard Abatement Plan
 - 14. Location and contents of required postings
- 6 F. A comprehensive EH&S program shall be established including but not be limited to:
 - 1. Confined Space Entry
 - Site specific Emergency Response, First Aid, & Medical Services. Identify employees with CPR/First Aid certification available at the work site.
- Fire Protection and Prevention
- 4. Hazard Communications

3

4 5

7

8

9

12

22

23

24 25

26 27

28

29

30

32

36

41 42 43

44

45

46

47 48

49 50

51

- Hazardous Waste Operations
- 13 6. Hazardous Work Permits
- 14 7. Toxic and Hazardous substances
- 15 8. Inspection, Maintenance, and Certification of Heavy Equipment, Cranes, and Motor Vehicles
- Lock Out/Tag Out (LOTO) Subcontractors are required to include LOTO
- 17 10. Personal Protective and Life Saving Equipment
- 18 11. Radiation Protection
- 19 12. Construction Safety Training
- 13. Control of silica dust released during demolition or drilling of concrete or released from work with other materials that
 contain silica.
 - G. A comprehensive activity hazard analysis and hazard abatement plan shall be established including but not be limited to:
 - Description of work phase or activity
 - 2. Identification of potential hazards associated with the activity
 - 3. A list of the contractor's planned controls to mitigate the identified hazards
 - Name of the contractor's employee responsible for inspecting the activity and ensuring that all proposed safety
 measures are followed
 - Construction activities for which an Activity Hazard Analysis and Hazard Abatement Plan may be required include, but are not limited to:
 - Roofing
- 31 7. Hoisting and handling of materials
 - 8. Excavations
- 33 9. Trenching and drilling
- 34 10. Concrete placement and false work
- 35 11. Welding
 - Steel erection
- 37 13. Work performed six feet or higher above ground
- 38 14. Electrical work
- 39 15. Demolition
- 40 16. Work in confined spaces
 - 17. Work that causes the release of silica such as demolition or drilling of concrete or work with materials that contain silica.
 - 18. Work with epoxy coatings
 - 19. Work with or around hazardous materials
 - 20. Work on hilly terrain
 - 21. Use and handling of flammable materials
 - 22. The owner must favorably review the Activity Hazard analysis and Hazard Abatement Plan before work can start on that activity.
 - H. ELECTRICAL WORK:
 - 1. Energized electrical work within panels and equipment is not allowed.
 - 2. Workers shall be qualified to perform electrical tasks in accordance with OSHA 29 CFR 1910 and 1926 requirements.
 - 3. Work practices must be compliant with NFPA 70E, newest edition Standard for Electrical Safety in the Workplace.
- I. Rubbish, debris and scrap shall not be thrown through any window or other opening, or dropped from any great height; it shall be conducted to the ground, to waiting truck(s) or removable container(s) by means of approved chutes or other means of controlled conveyance.
- J. Form and scrap lumber shall have all nails withdrawn or bent over; shall be neatly stacked, placed in trash bins, or removed from the premises.
- K. Take all necessary precautions while dismantling piping containing gas, gasoline, oil or other explosive or toxic fluids or gases. Purge lines and contain materials in accordance with all applicable regulations. Store such piping outdoors until fumes are removed. Verify that all gas and electrical utilities have been abandoned or disconnected and associated hazards mitigated, prior to beginning any demolition.
- 62 L. All material classified by authorities to be a material that needs special treatment must be recycled, reused or disposed of 63 by a special contractor that holds a valid license to work with such material. If hazardous materials are not anticipated, but 64 encountered, terminate operations and contact owner immediately.

- M. CONTROL OF CRYSTALLINE SILICA DUST: The subcontractor shall provide all necessary control measures at the work site to keep worker exposure to crystalline silica dust within the OSHA Established Permissible Exposure Limits (PEL's). Dust control measures may require spraying of water or engineering controls at the dust generating points. It also may include the use of respirators, industrial grade HEPA vacuums, and HEPA filtered locally exhausted tools. Construction operations known to cause the release of silica dusts include, but are not limited to:
 - 1. Chipping, sawing, grinding, hammering, and drilling of concrete, rock, or brick.
 - 2. Work with cementitious materials such as grout, mortar, stucco, gunnite, etc.
 - Dry sweeping of dust originating from concrete or rock

N. CONSTRUCTION ACTIVITY POLLUTION PREVENTION:

- 1. Follow Requirements in Storm Water Pollution Prevention Plan (SWPPP) and Erosion and Sedimentation Control (ESC)
- Stabilize any relocated and moved soil with fast growing grasses and place mulch (hay, woodchips, straw) on it to cover and hold soil
 - 3. Divert surface runoff from distributed areas into sediment basin or sediment traps with a mound of stabilized soil
 - 4. Construct posts with filter fabric media to remove sediment from stormwater leaving the site.
 - 5. Follow requirements in site development plan and don't disturb areas beyond the marked areas

O. INDOOR AIR QUALITY:

- 1. During construction the recommended control measures of the Sheet Metal and Air Conditioning Contractors National Association (SMACNA) IAQ guidelines for occupied buildings under construction, (1995, chapter 3) must be met or exceeded
- 2. Stored on-site or installed absorptive material must be protected from moisture damage.
- 3. In case permanently installed air handlers are used for ventilation, filtration media with a Minimum efficiency Reporting Value (MERV) of 8 shall be used at each return air grille, as determined by ASHRAE 52.2-1999. Contractor shall replace all filtration media immediately prior occupancy.
- 4. All to be installed ductwork, air handlers and other equipment later connected to the indoor air path are to be protected from dirt and debris.

P. FIRE PROTECTION AND PREVENTION:

- The contractor shall develop and maintain an effective fire protection and prevention program at the job site through all phases of demolition, alteration, repair, and construction work. Contractor shall ensure the accessibility and availability of fire protection and suppression equipment.
- 2. Smoking is be prohibited everywhere on the job site no exceptions. Signs shall be posted. In visible locations.
- 3. No burning of rubbish or debris will be allowed at the site. Combustible waste shall be removed immediately or stored in fire resistive containers until disposed of in an approved manner.
- 4. The Contractor shall provide and maintain in working order during the entire construction period, a minimum of three (3) fire extinguishers on each floor level, including basement of the building, and one (1) in temporary office. Extinguishers shall be nonfreezing type such as A-B-C rated dry chemical, of not less than 10-pound capacity each. In addition, any subcontractor who maintains an enclosed shed on the site shall provide and maintain, in an accessible location, one or more similar nonfreezing type fire extinguisher in each enclosed shed.

Q. ACCIDENTS AND SPILLS:

- The contractor shall immediately notify the owner of any accidents, injuries or occupational illnesses that occur on the
 project, regardless of the employer of the involved personnel or the owner of the involved materials or equipment. For
 OSHA recordable injuries, the subcontractor shall also furnish a copy of the OSHA Form 301(or equivalent) to the Project Representative within five days of the injury.
- In the event a job site accident occurs, the contractor shall immediately implement controls and restrictions on the accident site to ensure the site remains undisturbed until released in writing by the owner to resume work. The contractor shall provide accident investigation follow-up and shall support Owner's accident Investigation and reporting protocol.
- 3. The contractor shall promptly report to owner any spill, deposit, leak, drainage, debris, residue, spoil, residual, and/or by-product, whether its presence at the jobsite is occasioned by accident, inadvertence, intent, discarding, or abandonment by the Subcontractor or its lower tier subcontractors. This reporting requirement applies to petroleum products, oil, lubricants, chemical substances, waste materials, and waste substances, which are in such quantities as to constitute a hazardous substance or hazardous waste. All such occurrences of any quantity involving paints, solvents, thinners, degreasers, PCBs, halogenated hydrocarbons, volatile organic compounds, and/or asbestos shall be deemed a reportable event. These identification and reporting requirements shall be the responsibility of the contractor for both its own work forces as well as for any sub tier contractor, material man or supplier performing work on site for the contractor. All removal, cleanup, and associated costs, which result from contractor or lower tier subcontractor, material man, or supplier presence at the jobsite, shall be at the contractor's sole expense.

R. WASTE MANAGEMENT:

- 1. Recycle all recyclable material. This includes any material for which there is a recycling facility in Wisconsin.
- 2. Separate all waste material in plastic, metal, paper, acoustical tile, brick, concrete, clean wood, glass, gypsum drywall, carpet and insulation and provide designated on-site collection areas.
- 3. Keep track of volume and weight of each material and track if it was recycled, reused, donated or disposed otherwise.
- 4. It is permissible to separate waste off-site by specialized recycling contractor. This contractor needs to be provide proof of recycling and needs to be WASTECAP certified as "Accredited Professional in Construction and Demolition Debris Recycling".

3	cling followed by disposal including proper land filling or incineration. Disposal only will be acceptable if other meth-
4	ods are not commercially available. The Waste Management Plan includes but is not limited to the following:
5	a. A list of each material proposed to be salvaged, reused, or recycled, Materials to be included, at a minimum, are
6	the following:
7	i. Concrete: Clean concrete, concrete with rebar, asphalt concrete.
8	ii. Metals: Steel, iron, galvanized sheet steel, stainless steel, aluminum, copper, zinc, lead, brass or bronze,
9	including banding, ductwork, framing, roofing and siding, flashing, piping and rebar.
10	iii. Clean Fill: Earth, rocks, and gravel.
11	iv. Wood: Clean dimensional wood, wood pallets, engineered wood products including plywood, parti-
12	cleboard, I joist.
13	v. Biodegradable landscaping materials.
14	vi. Cardboard, paper, packaging.
15	vii. Masonry: Brick, ceramic tile, CMU.
16	viii. Roofing: Clay or concrete tiles, asphalt shingles.
17	ix. Gypsum board.
18	x. Acoustic ceiling panels.
19	xi. Carpet and pad.
20	xii. Paint.
21	xiii. Insulation.
22	xiv. Plastics: ABS, PVC
23	xv. Beverage containers
24	xvi. Cardboard.
25	xvii.Concrete
26	xviii. Brick and concrete masonry units (CMU).
27	xix. Metals from banding, stud trim, ductwork, piping, rebar, roofing, other trim, steel, iron, galvanized sheet
28	steel, stainless steel, aluminum, copper, zinc, lead, brass, and bronze.
29	xx. Gypsum wallboard.
30	xxi. Clean dimensional wood
31	xxii.Wood doors
32	xxiii. Acoustical ceiling tiles/panels
33	xxiv. Glass
34	b. Separation and Materials Handling Procedures: How waste materials (as identified above), will be separated,
35	cleaned (if necessary) and protected from contamination.
36	c. Waste Material Estimating Sheet (Appendix A at the end of this Section)
37	d. Proposed Alternatives to Land filling: List each material planned to be salvaged or recycled, quantities, and pro-
38	posed destination.
39	6. The contractor shall provide separation, bins for temporary onsite storage, handling, transportation, recycling, sal-
40	vage, and land filling for all demolition and waste materials and keep recycling and waste bins areas neat, clean and
41	clearly marked in order to avoid contamination or mixing materials and maintain logs onsite for each load of materials
42	removed from site.
43	7. During the progress of the work, the General Contractor shall report to owner the quantity of each material recycled,
44	reused, or salvaged, and the receiving party. All contractors shall maintain a record of weight tickets, manifests, re-
45	ceipts, and invoices for review by owner on request.
46	8. At the completion of the project the General Contractor shall submit a final summary of the progress reports, including the progress of remained whether the project the General Contractor shall submit a final summary of the progress reports, including the progress of remained whether the project the General Contractor shall submit a final summary of the progress reports, including the progress reports and the project the General Contractor shall submit a final summary of the progress reports, including the progress reports and the progress reports and the progress reports and the progress reports are progress reports.
47	ing the percentage of recycled waste (weight or volume) to the quantity of waste that would have been otherwise
48	land filled.
49 50	 Contractor is to provide the following documents upon request for payment: a. Waste Materials Estimating Sheet (Appendix A at the end of this Section)
51	b. Landfill Log (Appendix B at the end of this Section)
52	c. Waste Diversion Log (Appendix C at the end of this Section)
53	d. Legible copies of manifests, weight tickets, and receipts. Manifests shall be from recycling and/or disposal site
54	operators that can legally accept the materials for the purpose of reuse, recycling or disposal. These documents
55	shall include the contract number and the job site name.
56	10. Examples of documents include, but are not limited to:
57	a. Cover sheet for hazardous materials recycling contract
58	b. Vendor "Pickup Request"
56 59	
60	c. Vendor "Certificate of Recycling and/or Disposal" d. Vendor invoice
61	
62	 e. Maintain at the Project site Landfill Logs and Waste Diversion Logs for each load of materials removed from site. f. Discuss Waste management plans and implementation during all construction-related meetings.
63	g. Immediately Inform the owner if hazardous materials are encountered or suspected, and stop work in the sus-
64	pect area. Do not proceed with work in the suspect area until approved by the owner.
65	11. The following resources are provided for information only, to aid the Contractor in managing the construction waste:
-	11. The following resources are provided for information only, to aid the contractor in managing the constitution waste.

5. Prior to demolition or construction activities, the General Contractor, with input of all contractors and their subcontractors, shall develop and submit a Waste Management Plan to owner. Priority is given to reuse, followed by recy-

- b. The UW-Extension's Solid and Hazardous Waste Education Center http://www1.uwex.edu/ces/shwec/
- c. WasteCap Wisconsin, Inc. http://www.wastecapwi.org or telephone: 414-961-1100 or 608-245-1100
- 12. The contractor shall provide summaries of type and amount of material recycled, reused or disposed of. Those summaries shall include enough information and detail to satisfy requirements by external auditors. At a minimum the documentation needs to meet the current LEED requirements and requirements set by the EPA and federal government for federally funded projects. These requirements may or may not be mentioned specifically in this contract and the contractor is required to learn about specifics and to add documentation as required by such third party auditors.

1.22. STAIRS, SCAFFOLDS, HOISTS, ELEVATORS OR CRANES

1

2

3

4 5

6

7

8

9 10

11 12

13

14

15

16

17

18

19

20

21

22 23

24

25

26

27

28

29

30

31

32

33

34

35

39

40

41 42

43

44

45

46

47

48

49

57

58

59

60

61

62

63 64

65

- A. The Contractor shall furnish and maintain equipment such as temporary stairs, fixed ladders, ramps, chutes, runways and the like as required for proper execution of work by all trades, and shall remove them on completion of the work. The Contractor shall erect permanent stair framing as soon as possible. Provide stairs with temporary treads, handrails, and shaft protection. Contractors requiring scaffolds shall make arrangements with the Contractor, or shall provide their own and remove them on completion of the work. The Contractor shall underlay its interior scaffolds with planking to prevent uprights from resting directly on the floor construction.
- B. Contractor shall provide and pay for its own hoist/crane or other apparatus necessary for unloading/setting or moving their equipment and materials. Installation and removal of equipment for this activity must be accounted for in the Project Schedule. Equipment and operations for this activity shall comply with applicable Department of Commerce and OSHA requirements. No material hoist may be used to transport personnel unless it meets Department of Commerce and OSHA requirements for that purpose.

1.23. SAFEGUARDS - EXISTING EQUIPMENT, UNDERGROUND UTILITIES AND ARTIFACTS

- A. Existing utilities, including those listed as abandoned, shall not be moved or otherwise disturbed without written verification by the owner that the utility is abandoned.
- When altering existing facilities, the Contractor shall take every precaution to preserve and protect existing facilities, both those to be altered and those to remain unaltered that are within the limits of the work.
- The Contractor shall notify the owner of structural members, piping, conduit, or equipment not indicated for removal that may cause interference with the work. Work shall not proceed in the affected area until instructions have been issued. Do not drill or penetrate existing structures without prior permission. The removal of existing work shall be by methods that will not jeopardize the integrity of structures or systems that are to remain.
- Existing utilities, including but not limited to roof drainage systems, underground cables, ducts, roadways, manholes, building fire alarm, public address or telecommunications wiring shall not be moved or otherwise disturbed, nor electrical circuits or switches operated or taken in or out of service, without prior consent of the owner. Contractor shall compensate loss to the owner resulting from damage to utilities, facilities and other owner or public items damaged.
- 36 Take measures necessary to safeguard all existing work and facilities that are inside and outside the limits of the work or 37 items that are within the construction limits but are intended to remain. Report any damage to the owner immediately. Correct and pay for all damages. 38
 - If bones or artifacts are encountered during digging, the owner requires that the Contractor stop work within a 50-foot radius of the find and immediately notify the owner. Work may continue only with approval from the owner.

1.24. OPERATION AND MAINTENANCE DATA

- A. All OM documents are to be submitted as electronic copy for review at the time the respective equipment is delivered. No hardcopy shall be provided until the OM manuals are approved.
- Submit data bound in 8-1/2 x 11 inch (A4) text pages, Use three D side rings if necessary and binders with durable plastic covers. Submit all documents in electronic form as well as in hardcopy. Prepare binder cover with printed title "OPERATION AND MAINTENANCE INSTRUCTIONS", title of project and subject matter of binder when multiple binders are required.
- Internally subdivide the binder contents with permanent page dividers, logically organized as described below; with tab 50 titling clearly printed under reinforced laminated plastic tabs.
- 51 Contents: Prepare a Table of Contents for each volume, with each Product or system description identified, typed on 20-52 pound white paper, in three parts as follows:
- 53 Part 1: Directory, listing names, addresses, and telephone numbers of Architect/Engineer, Contractor, subcontractors, and E. 54 major equipment suppliers.
- 55 Part 2: Operation and maintenance instructions, arranged by system and subdivided by specification section. For each 56 category, identify names, addresses, and telephone numbers of subcontractors and suppliers. Identify the following:
 - 1. Summary list of maintenance items indicating frequency and type of maintenance required for all systems covered in this contract.
 - 2. List of equipment (including assigned equipment numbers).
 - 3. A description of recommended replacement parts and materials, which the owner should stock.
 - 4. Parts list for each component.
 - 5. A summary of equipment vendors, or location where replacement parts can be purchased.
 - List indicating types and grades of oil and/or grease, packing materials, normal and abnormal tolerances for devices, and method of equipment adjustment.
 - Copies of all approved submittals.

33 within 10 [ten] days after final inspection. 34 1.25. ACCESS PANELS AND DOORS 35 36 All serviceable and replaceable devices, including but not limited to valves, boxes, and dampers shall receive an access at a 37 location and in a size that enables proper servicing and repair of the device without removal of other material. Sizes de-38 scribed are minimum sizes and might be increased if the type and size of device requires it. Install all piping, conduit, 39 ductwork, and accessories to permit access to equipment for maintenance. Coordinate the exact location of wall and ceil-40 ing access panels and doors with the owner making sure that access is available for all equipment and specialties. Relocate access panel or door if equipment is not properly accessible to perform all maintenance and repair at no cost to the own-41 42 er. Minimum size is 12" by 12". Use "Cendrex" products or approved equal. 43 LAY-IN CEILINGS: if 2 X 2 foot is not sufficient for access (i.e. VAV boxes require larger access), the grid shall be arranged in 44 a manner to allow easy removal of grid sections. 45 46 1.26. LOOSE AND DETACHABLE PARTS 47 Contractor shall retain all loose and small detachable parts of apparatus and equipment furnished under this Contract, 48 until completion of the work and shall turn them over to the owner to receive them. 49 Furnish one can of touch-up paint for each different color factory finish furnished by the Contractor. Deliver touch-up 50 paint with other "loose and detachable parts". 51 **PART 2 - PRODUCTS** 52 53 54 2.1. SPECIFIED ITEMS - SUBSTITUTES A. Wherever catalog numbers and specific or trade names are used in conjunction with a designated material, product, item, 55 or service mentioned in these Specifications, they are used to establish the standards of quality, utility, and appearance 56 57 required. Substitutions will be approved, subject to the following provisions: 58 Contractors or manufacturers may request listing of their product in the bid documents up to 10 calendar days prior 59 bid due date. All requests must be accompanied by sufficient information to judge its suitability for this project. 60 b. Owner may reject any substitute request without providing specific reasons. Owner may accept substitution requests after contract award, but reserves the right to refuse review or acceptance 61 of any requests without providing specific reasons. 62 All Substitutions must be accepted by the owner in writing. The owner will accept, in writing, such proposed substi-63 tutions as are in his or her opinion, equal in quality, utility, and appearance to the items or materials specified. Such 64 65 acceptance shall not relieve the Contractor from complying with the requirements of the drawings and specifica-Page **14** of **25** SECTION 01 00 00 - GENERAL REQUIREMENTS- CITY OF MADISON

9. Maintenance instructions for equipment and systems, Preventive maintenance recommendations.

· 10. Maintenance instructions for finishes, including recommended cleaning methods and materials, and special precau-

i. Sequences of operation including points and schematics of operations

Name, address, and telephone number of the person or office to contact for service during the warranty period.

H. Submit all O&M manuals in original electronic form (PDF). Scanned copies are not acceptable. PDF need to be of high qual-

Submit 1 draft copy of completed volumes 15 [fifteen] days after approval of applicable submittal or receipt of the prod-

uct. Revise content of all document sets as required prior to final submission. Submit 2 [two] sets of revised final volumes,

Name, address, and telephone number of the person or service organization to be contacted for service after the

Copies of all checkout tests and calibrations performed by the Contractor (not commissioning tests).

The manual shall be organized and subdivided with permanently labeled tabs for each of the following data

Maintenance instructions, including sensor calibration requirements and methods by sensor type

1

2

3

4

5

6

7

8

9

10

11

12

13 14

15 16

17

18

19

20

21

22

23

24

25

26 27

28

29 30

31

32

8. Operating instructions.

tions identifying detrimental agents.

12. A complete set of record control drawings.

in the given order:

ii.

iii.

V.

Air and water balance reports.

Photocopies of warranties.

Product data.

ity and searchable.

Certificates.

warranty period.

2.

3.

4.

11. Manufacturer's wiring diagrams for electrically powered equipment.

Control drawings

iv. Controller / module data

vi. Thermostats and timers

vii. Sensors and DP switches

Part 3: Project documents and certificates, including the following:

viii. Valves and valve actuators

ix. Dampers and damper actuators

13. Additional information as indicated in the technical specification sections

x. Program setups (software program printouts)

Points lists

- e. The manufacturer shall be a company specializing in the manufacture of the specified equipment and accessories with minimum five years documented experience.
- f. Failure of the Contractor to submit proposed substitutions for approval in the manner described above and within the time prescribed shall be sufficient cause for disapproval by owner of any substitutions otherwise proposed.
- B. Specifications may mention other manufacturers than the specific device specified. Those are manufacturers that in general are acceptable, but may not have a product for this specific project. Those manufacturers still may be rejected without providing specific reasons. The bidder only can rely on using items specifically mentioned in the contract documents.

2.2. APPROVED TESTING LABORATORIES

- A. The following laboratories are approved for providing electrical product safety testing and listing services as required in these specifications:
 - 1. Underwriters Laboratories Inc.
- Electrical Testing Laboratories, Inc.

2.3. HAZARDOUS SUBSTANCES

- A. The Subcontractor shall submit to the Project Representative, for review by the EH&S Division, any proposed procurement, stocking, installing, or other use of materials containing asbestos, cadmium, chromates, or lead.
- B. All materials and applications shall comply with requirements of any and all Districts Regulations, including, but not limited to architectural coatings, general solvent and surface coatings, solvent cleaning operations, adhesive and sealants, visible emissions, and asbestos.
- C. Contractor shall keep and maintain proof of compliance with the above-referenced regulations, including any recordkeeping obligations, for a period of two years after completion of the project. Contractor shall make such documents or evidence available if so requested by owner.
- D. No materials outlawed in any of the 50 US states are to be used. Only equipment and material legal in all 50 states is to be used. All Federal, state, county and local codes and ordinances regarding are to be considered deciding if a piece of equipment or material is to be used.
 - E. The contractor assumes responsibility for proper removal, collection and storage of hazardous substances on site and disposal of those if hazardous substances were known to be present and pointed out in these specifications or on the plans. If hazardous substances are not known to be present and are found, the owner assumes responsibility for additional cost due to removal, collection and storage on site. All hazardous substances are to be disposed in accordance with all federal, state and local laws, codes and regulations. It is the contractor's responsibility to recognize typical hazardous substances not known to be present. This includes all substances that were used in buildings of that type in the period since original construction.
- F. Contractor will assume that all electronic components, machinery, refrigeration devices and other common devices contain hazardous substances and include disposal of such in bid price, even if those substances are not mentioned separately. If special tests are necessary the owner assumes responsibility for such.

G. ASBESTOS:

- 1. Contractor's attention is directed to WAC NR 447, WAC HSS 159 and the Occupational Safety and Health Act (OSHA) in general, part 1926.1101--ASBESTOS in particular. Contractor is responsible for compliance with all applicable regulations when the work includes fastening to or coring through Asbestos Containing Materials (ACM) and disturbance of asbestos containing caulking and mastics. Unless otherwise indicated, all caulking, sealants, glazing compounds, gaskets, asphalt roofing materials and miscellaneous adhesives are assumed to contain asbestos and are considered to be Category I non-friable ACM as defined in NR 447. Waste material containing Category I non-friable ACM, is regulated as Construction and Demolition (C&D) waste and may be disposed of at a Department of Natural Resources (DNR) approved C&D waste landfill. If Contractor's work methods cause non-friable ACM to become friable, the Contractor is responsible for the disposal of the friable asbestos waste at a landfill specifically approved by DNR to accept friable asbestos. A copy of the signed waste manifest for the disposal of all friable asbestos waste shall be provided to owner prior to request for final payment.
- 2. The regulations referenced above require removal of friable ACM and Category II non-friable ACM prior to <u>demolition</u> of a building. Category I non-friable ACM does not need to be removed from a building prior to demolition if the waste generated from the demolition is taken to a DNR approved C & D waste landfill. If the contractor chooses to recycle building materials from a building to be demolished, the contractor is responsible for removal and disposal of all Category I non-friable ACM in accordance with applicable regulations prior to demolition. If the contractor's demolition methods will cause non-friable ACM to become friable, the contractor is responsible for removal and disposal of all Category I non-friable ACM in accordance with applicable regulations prior to demolition.
- 3. The asbestos abatement contractor will require sole occupancy of the workspace during asbestos abatement work. Contractor shall communicate with the asbestos abatement contractor and make adequate allowance for the asbestos abatement work in the work schedule
- H. LEAD BASED PAINT: Conform with OSHA and EPA recommended worker safety requirements when removing lead based paint or material bearing lead based paint or material contaminated with lead by the demolition process. Contractor's attention is directed to the Occupational Safety and Health Act (OSHA) in general and particularly to 29 CFR 1910 (LEAD STANDARD) and to CFR 1926 (LEAD EXPOSURE IN THE CONSTRUCTION INDUSTRY). For OSHA compliance and regulation interpretations, contractors may contact the area OSHA office for this project. [Milwaukee, telephone (414) 297-3315; Ap-

- pleton, telephone (414) 734-4521; Eau Claire, telephone (715) 832-9019]. Dispose of refuse containing lead based paint or contaminated with lead by the demolition process in conformance with State of Wisconsin Hazardous Waste Regulations
- set forth by the Department of Natural Resources and in conformance with OSHA and EPA recommended worker safety requirements.
- 5 I. PCB'S: Contractor shall assume all ballasts and transformers not specifically labelled as "no PCB" type to contain PCB and to dispose properly meeting all regulatory requirements
- J. MERCURY-CONTAINING DEVICES: Mercury containing devices are accumulated in our facilities for eventual recycling through a contracted vendor. These devices include certain building controls and switches, thermometers, and lamps.

 Lamps are stored in accordance with Environmental Protection Agency universal waste regulation 40 CFR part 273 including
- storing them in containers with labels describing the contents and the start date of accumulation.
- 11 K. PAINT AND RELATED PRODUCTS: The oil-based paints are disposed of as hazardous waste
- USED APPLIANCES AND BUILDING EQUIPMENT: Used appliances include microwaves, refrigerators, and ice machines.
 Smaller pieces of building equipment include items such as water heaters and variable-drive motors. All of these items are recycled by a contracted vendor at eh contractor's expense.
 - M. VOC: Volatile Organic Compounds in materials shall be limited to these maximum values:
 - Adhesives and Sealants:
 - Wood Glues: 30 g/L.

16

17

20

35

36

37

39

41

42

49

50

- 18 3. Metal-to-Metal Adhesives: 30 g/L.
- 19 4. Adhesives for Porous Materials (Except Wood): 50 g/L.
 - Subfloor Adhesives: 50 g/L.
- 21 6. Plastic Foam Adhesives: 50 g/L.
- 7. Carpet Adhesives: 50 g/L.
- 23 8. Carpet Pad Adhesives: 50 g/L.
- 9. VCT and Asphalt Tile Adhesives: 50 g/L.
- 25 10. Cove Base Adhesives: 50 g/L.
- 26 11. Gypsum Board and Panel Adhesives: 50 g/L.
- 27 12. Rubber Floor Adhesives: 60 g/L.
- 28 13. Ceramic Tile Adhesives: 65 g/L.
- 29 14. Multipurpose Construction Adhesives: 70 g/L.
- 30 15. Fiberglass Adhesives: 80 g/L.
- 31 16. Contact Adhesive: 80 g/L.
- 32 17. Structural Glazing Adhesives: 100 g/L.
- 33 18. Wood Flooring Adhesive: 100 g/L.
- 34 19. Structural Wood Member Adhesive: 140 g/L.
 - 20. Single-Ply Roof Membrane Adhesive: 250 g/L.
 - 21. Special Purpose Contact Adhesive (contact adhesive that is used to bond melamine covered board, metal, unsupported vinyl, rubber, or wood veneer 1/16 inch or less in thickness to any surface): 250 g/L.
- 38 22. Top and Trim Adhesive: 250 g/L.
 - 23. Plastic Cement Welding Compounds: 250 g/L.
- 40 24. ABS Welding Compounds: 325 g/L.
 - 25. CPVC Welding Compounds: 490 g/L.
 - 26. PVC Welding Compounds: 510 g/L.
- 43 27. Adhesive Primer for Plastic: 550 g/L.
- 44 28. Sheet Applied Rubber Lining Adhesive: 850 g/L.
- 45 29. Aerosol Adhesive, General Purpose Mist Spray: 65 percent by weight.
- 46 30. Aerosol Adhesive, General Purpose Web Spray: 55 percent by weight.
- 47 31. Special Purpose Aerosol Adhesive (All Types): 70 percent by weight.
- 48 32. Other Adhesives: 250 g/L.
 - 33. Architectural Sealants: 250 g/L.
 - 34. Non-membrane Roof Sealants: 300 g/L.
- 51 35. Single-Ply Roof Membrane Sealants: 450 g/L.
- 52 36. Other Sealants: 420 g/L.
- 53 37. Sealant Primers for Nonporous Substrates: 250 g/L.
- 38. Sealant Primers for Porous Substrates: 775 g/L.
- 55 39. Modified Bituminous Sealant Primers: 500 g/L.
- 56 40. Other Sealant Primers: 750 g/L.
- 57 41. Inside Paints and Coatings:
 - 42. Flat Paints, Coatings, and Primers: VOC not more than 50 g/L.
- 59 43. Nonflat Paints and Coatings: VOC not more than 150 g/L.
- 60 44. Dry-Fog Coatings: VOC not more than 400 g/L.
- 61 45. Primers, Sealers, and Undercoaters: VOC not more than 200 g/L.
- 62 46. Anticorrosive and Antirust Paints applied to Ferrous Metals: VOC not more than 250 g/L.
- 63 47. Zinc-Rich Industrial Maintenance Primers: VOC not more than 340 g/L.
- 48. Pretreatment Wash Primers: VOC not more than 420 g/L.
- 65 49. Clear Wood Finishes, Varnishes: VOC not 1 more than 350 g/L.

- 50. Clear Wood Finishes, Lacquers: VOC not more than 550 g/L.
 - 51. Floor Coatings: VOC not more than 100 g/L.
 - 52. Shellacs, Clear: VOC not more than 730 g/L.
 - 53. Shellacs, Pigmented: VOC not more than 550 g/L.
 - 54. Stains: VOC not more than 250 g/L.

2.4. BARRICADES, SIGNS, WARNING DEVICES, AND TEMPORARY PLASTIC BARRIERS

- A. Traffic barricades, traffic signs, and warning devices shall meet the requirements of applicable OSHA standards and the FHA Manual of Uniform Traffic Control Devices (MUTCD).
- B. UV stabilized high-density polyethylene barrier fence free of holes tears and other defects. Provide 4' tall fence in diamond or rectangular pattern. Fencing shall be "safety orange" color, unless otherwise noted.
- C. Posts for temporary plastic barrier fencing shall be 5' tall, minimum 12 gauge, painted metal posts.

2.5. SEALING AND FIRESTOPPING

- A. Manufacturers: 3M, Hilti, Rectorseal, STI/SpecSeal, Tremco, or approved equal.
- B. All firestopping systems shall be provided by the same manufacturer and shall be UL listed.
- C. Submittals: Contractor shall submit product data for each firestop system. Submittals shall include product characteristics, performance and limitation criteria, test data, MSDS sheets, installation details and procedures for each method of installation applicable to this project. For non-standard conditions where no UL tested system exists, submit manufacturer's drawings for UL system with known performance for which an engineering judgment can be based upon.
- D. Use a product that has a rating not less than the rating of the wall or floor being penetrated.
- E. Contractor shall use firestop putty, caulk sealant, intumescent wrapstrips, intumescent firestop collars, firestop blocks, firestop mortar or a combination of these products to provide a UL listed system for each application required for this project. Provide mineral wool backing where specified in manufacturer's application detail.
- F. Where shown or specified, pack annular space with fiberglass batt insulation or mineral wool insulation. Provide 4" sheet metal escutcheon around duct on both sides of partition or floor to cover annular space.
- G. Install approved product in accordance with the manufacturer's instructions where an installation penetrates a fire/smoke rated surface. When pipe is insulated, use a product, which maintains the integrity of the insulation and vapor barrier.
- H. Whenever possible, avoid penetrations of fire and smoke rated partitions. When they cannot be avoided, verify that sufficient space is available for the penetration to be effectively fire and smoke stopped.

PART 3 - EXECUTION

3.1. PROJECT MEETINGS

- A. Project meetings will be held at the time designated by the owner. If the principal of the firm does not attend meetings, a responsible representative of the Contractor who can bind the Contractor to a decision at the meetings shall attend. The contractor will write a report covering all items discussed and decisions reached and copy of such report distributed to all parties involved within 3 business days. All contractors, sub-contractors and other related parties shall attend. Attendance especially is required if such contractor is scheduled to perform work within the next 6 weeks.
- B. PRE-CONSTRUCTION MEETING: Owner, design representatives and all contractor and sub-contractor representatives attend.
- C. PRE-INSTALLATION MEETING: prior installation, layout or other activities related to major systems, separate meetings will be held to ensure proper coordination. These meetings will be initiated by the contractor. Not initiating these meetings doesn't relieve the contractor from coordination responsibilities. The owner may set up such meetings as needed

3.2. CONTINUITY OF SERVICE, TRAFFIC, SHUTDOWN AND ACCESS

A. BUILDING ACCESS: The Parks Department shall provide snow removal to the facility to allow the contractor access to the building and parking lot. Unless otherwise shown or directed, maintain existing access and egress to the facility throughout construction. Do not interrupt access and egress without prior written approval by owner.

3.3. DEMOLITION

- A. Perform all demolition as indicated on the drawings to accomplish new work. Demolition Drawings are based on casual field observation and/or existing record documents. Verify field measurements and circuiting arrangements as shown on Drawings, verify that abandoned wiring, piping, ducting and equipment serve only abandoned facilities. Report discrepancies to the owner before disturbing existing installation. Beginning of demolition means installer accepts existing conditions.
- B. Demolition all abandoned services and devices in areas affected by this contract, even if not shown on plans. This includes but is not limited to wiring, conduits, piping, and equipment.
- C. Before demolition of any load bearing concrete a ground-penetrating radar or concrete X-ray scan needs to be performed to detect any rebar, conduit or other damageable items. This work shall be performed at least a week before demolition starts to give A/E the opportunity to resolve any issues by rebar or other obstacles in unexpected locations. Drawings with existing subsurface obstacles may not be correct and shall not be relied on.
- D. Where pipe or duct is removed and not reconnected with new work, cap ends of existing services as if they were new work. Coordinate work with owner to minimize disruption to the existing building occupants.

- E. All pipe, wiring and associated conduit, insulation, ductwork, and similar items demolished, abandoned, or deactivated are to be removed from the site by the Contractor. Maintain the condition of material and/or equipment that is indicated to be reused equal to that existing before work began.
- F. Patch holes and openings caused by removal of material and equipment, or formerly covered by such, with like material and texture of surrounding surface. Paint to match surroundings.
- G. Disconnect all services in a manner which allows for future connection to that service. Disconnect services to equipment at unions, flanges, valves, or fittings wherever possible.
- 8 H. Approval of all Jurisdictions Having Authority shall be obtained prior to disposal of any equipment and materials. All disposal has to be in compliance with all local, county, state and nationwide regulations.
- 1. All disconnected wiring shall be removed from all raceway systems, panels, enclosures pull boxes, junction boxes etc. irrespective of whether the removal is specified in the construction documents or not. The empty raceway systems shall be tagged spare on both ends of each termination.
- J. Don't demolition or damage equipment and material that is to stay in place. Replace and repair any equipment and installations that get damaged during demolition. The Contractor shall restore all disturbed areas in accordance with the drawings and specifications. If plans and specifications do not address restoration of specific areas, these areas will be restored to pre-construction conditions as approved by owner.
 - K. Verify the locations of, and protect, any buildings, structures, utilities, paved surfaces, signs, streetlights, utilities, landscaping and all other such facilities that are intended to remain or be salvaged. Make such explorations and probes as necessary to ascertain any required protection measures that shall be used before proceeding with demolition.
- 20 L. Provide and maintain adequate catch platforms, warning lights, barricades, guards, weather protection, dust protection, fences, planking, bracing, shoring, piling, signs, and other items required for proper protection.
- 22 M. Report damage of any facilities or items scheduled for salvaging to owner.
- 23 N. Explosives shall not be used for demolition.

18

19

29

30

31

32

33

34

35

36

37

38

39

40

41

42

43

44

45

46

47

48

49

50

51

52

53

54 55

56

57

58

59

60 61

62

63

64

65

- 24 O. Remove all equipment, fixtures and other materials scheduled for salvage prior to beginning demolition operations.
- P. Abandon gas, electric and communication utilities in accordance with local utility company requirements, or applicable substantive requirements if considered private.
- Q. Carry out vehicle loading as necessary within the project boundaries or as defined or indicated on the drawings, but not in locations that block vehicular traffic on the streets or pedestrian traffic on adjacent public walks.
 - R. Dismantle each structure in an orderly manner to provide complete stability of the structure at all times. Provide bracing and shoring where necessary to avoid premature collapse of structure.
 - S. Conduct demolition operations and the removal of rubbish and debris in such a way that a minimum of nuisance dust is caused. Constantly sprinkle rubbish and debris with water if necessary to keep nuisance dust to a minimum.
 - T. Where necessary to prevent collapse of any construction, install temporary shores, underpinning, struts or bracing. Do not commence demolition work until all temporary construction is complete.
 - U. During the execution of the work, provide, operate, and maintain all pumping equipment, suction and discharge lines in a number of capacity as required to keep all cellars and pits free of water from any source whatsoever at all times.
 - V. Masonry and concrete shall be demolished in small sections. Use braces and shores as necessary to support the structure of the building or structure and protect it from damage. Where limits of demolition are exposed in the finished work, cutting shall be made with saws, providing an absolutely straight line, plumb, true and square.
 - W. Operate equipment so as to cause a minimum of damage to plaster which is to remain, and so as to keep dust and dirt to a minimum.
 - X. BUILDING DEMOLITION:
 - 1. Proceed with demolition in a systematic manner, from top of structure to ground. Complete demolition work above each floor or tier before disturbing supporting members on lower levels.
 - 2. Neatly saw or cut joints at the limits of removal; whenever possible, locate cuts at existing joints.
 - 3. Cut existing plaster with power saws equipped with plaster cutting blades and dust collection system.
 - 4. Patch or repair any damaged surfaces or structural members at the limits of removal.
 - 5. Remove structural framing members and lower to ground by hoists, derricks or other suitable means.
 - 6. Remove all existing flooring in accordance with plans. Leave exposed existing sub flooring or surface in suitable condition for receiving new finished flooring.
 - 7. Locate demolition equipment and remove structure so as to not impose excessive loads to supporting walls, floors or framing.
 - 8. Break up and remove concrete slabs-on-grade, unless otherwise shown to remain.

3.4. TEMPORARY CONSTRUCTION

- A. Temporary construction shall conform to all requirements and laws of state and local authorities, which pertain to operation, safety, and fire hazards. Contractor shall furnish and install all items necessary for conformance with such requirements, whether called for under separate sections of these Specifications or not. Contractor shall provide, maintain, and remove upon completion of his work:
- B. The window replacement contractor shall provide temporary tenting and heating to the exterior work space of the building when exterior portions are opened up for extended periods of more than one day. Tenting shall be constructed to minimize heat loss and air infiltration. It shall be the responsibility of the Contractor to see that every precaution is used to prevent unnecessary escape of heat.
- C. TEMPORARY LIGHTING: shall be supplied and maintained by the Contractor so that construction work can be safely performed. The temporary lighting system shall be sufficient to enable all trades to safely complete their work and to enable

owner to check all work as it is being done. Illumination shall be 5 foot-candles minimum in all areas and, in addition, shall meet or exceed the requirements of 29 CFR 1926.56 Illumination (OSHA regulations) or be higher if the type of work requires more lighting for quality control. All temporary electrical circuits for construction purposes shall be equipped with combination ground fault interrupter and circuit breakers meeting the requirements of UL for Class A, Group 1 devices.

D. TEMPORARY HEATING

- 1. The window replacement contractor shall be responsible for providing necessary heating equipment to maintain the temperature of the exterior building wall in order to provide adequate sustained air temperatures per the manufacturer instructions in order to provide proper drying or curing of paints and sealants. The City shall provide and pay for the gas for this heating. Temporary connections may be made to the existing gas lines located in the Mechanical Room in the basement. The contractor is responsible for providing the proper trades for the installation of the temporary gas lines and heating equipment. All portable temporary heating units shall be properly ventilated to prevent combustion gases from remaining in the heating area. Heating equipment shall be able to provide automatic control of space temperatures. Temperatures must be checked during nighttime and on weekends. Restitution shall be made by Contractor responsible for damage to building and contents caused by overheating, freezing, fumes, soot or residue given off by temporary heating or lack of thereof.
- 2. Permanent heating system may be used for temporary heating at owners discretion. Warranty period may not be affected by use of permanent heating. Temporary filters shall be used in the permanent system. If the permanent heating system appears to be dirty after use, owner may require cleaning at contractor's expense.

3.5. INSTALLATION

- A. Install in accordance with manufacturer's instructions and all code requirements. Provide the owner with copy of manufacturer's instructions prior to installation. Coordinate equipment location with piping, ductwork, conduit and equipment of other trades to allow sufficient clearances. Locate equipment to provide access space for servicing all components. Install in accordance with recognized industry practices. The manufacturer's latest recommendations shall be used. It is Contractor's responsibility to enforce these requirements with all the Contractors. The Contractor shall be responsible for correcting any infringement on this requirement at no cost to owner.
- B. Startup and test equipment and adjust operating and safety controls for proper operation.
- C. Contractor shall coordinate work with existing equipment so that all systems, equipment and other components will fit the available space, and will allow proper service and repair. Each location needs to be approved by owner. This also applies to existing equipment if newly installed equipment interferes with its accessibility. Location of equipment has to fit into existing panels, decoration or finish. Owner can request position changes of equipment before the work has begun.
- D. The Contractor shall cooperate in reducing objectionable noise or vibration. If noise or vibration is a result of improper material or installation, these conditions shall be corrected at no cost to owner. Abnormal buzzing in equipment is not acceptable.
 - E. Provide carpentry, cutting, patching, and core drilling required for installation of material and equipment.
 - F. WATERPROOF CONSTRUCTION: Maintain waterproof integrity of penetrations of materials intended to be waterproof. Provide flashings at exterior roof penetrations. Caulk penetrations of foundation walls and floors watertight. Provide membrane clamps at penetrations of waterproof membranes.
 - G. PAINTING OF EQUIPMENT AND HARDWARE: Provide moisture resistant paint for all exterior painting. Colors shall be as shown on the drawings unless specified. All exposed conduits, raceways and gutters inside (finished spaces) and outside the building shall be painted to match the wall color.
 - H. Lubricate all bearings with lubricant as recommended by the manufacturer before the equipment is operated for any reason. Once the equipment has been run, maintain lubrication in accordance with the manufacturer's instructions until the work is accepted by owner. Maintain a log of all lubricants used and frequency of lubrication; include this information in the Operating and Maintenance Manuals at the completion of the project.

3.6. DELIVERY, STORAGE AND HANDLING OF MATERIALS

- A. Contractor must be present to accept delivery of all equipment and material shipments. Owner will not knowingly accept, unload or store anything delivered to the site for the Contractor's use without prior coordination. Inadvertent acceptance of delivered items by owner shall not constitute acceptance or responsibility for any of the materials or equipment. It is the Contractor's responsibility to assume liability for equipment or material delivered to the job site.
- B. Comply with manufacturer's ordering instructions and lead-time requirements to avoid construction delays. Materials and equipment shall be delivered to the site in adequate time to ensure uninterrupted progress of the work and inspection of material by owner. Deliver materials in manufacturer's original, unopened, undamaged containers with identification labels intact. Packaged units shall be delivered in their original crates.
- 56 C. Store in a clean and dry space. Maintain factory wrapping or provide an additional heavy canvas or heavy plastic cover to
 57 protect units from dirt, water, construction debris, and traffic. Promptly inspect shipments to insure that the material is un58 damaged and complies with specifications. Materials or equipment, which do not conform to the Specifications or are dam59 aged shall not be incorporated in the work and shall be immediately removed from the site.
 - D. Arrange for the necessary openings in the building to allow for admittance of all apparatus. When the building access was not previously arranged and must be provided by this Contractor, restore any opening to its original condition after the apparatus has been brought into the building.
 - E. Contractor shall confine equipment, apparatus, storage of materials and operations to limits indicated on the drawings or by specific direction of owner. Storage of materials within the building shall at no time exceed the design carrying capacity of the structural system. The Contractor assumes full responsibility for damage due to the storage of materials.

- F. Material shall be stored according to manufacturer's recommendations as a minimum. Provide and maintain watertight storage sheds on the premises where directed, for storage of materials that might be damaged by weather. Sheds shall have wood floors raised at least 6" above the ground. Materials, construction sheds, and earth stockpiles shall be located so as not to interfere with the installation of the utilities nor cause damage to existing lines. Should it be necessary at any time to move material sheds or storage platforms, the Contractor shall move it at the Contractor's expense, when directed by owner.
 - G. If necessary, material will be stored off site at the Contractor's expense. Offsite storage agreements will not relieve the Contractor from using proper storage techniques. Storage and protection methods must allow inspection to verify products.
 - H. All materials shall be stored in a manner that prevents release of hazardous material to the environment. All hazardous materials, including motor fuels, shall be properly handled and contained to prevent spills or other releases. The Contractor shall develop and maintain a contingency plan to provide emergency response, containment, and cleanup of spills of hazardous materials resulting from contract activities. All spills and releases shall be reported to owner immediately

3.7. CONCRETE WORK

- A. Provide all layout drawings, anchor bolts, metal shapes, and/or templates required to be cast into concrete or used to form concrete for support or installation of electrical, mechanical, plumbing piping, fixtures, specialties and equipment. This includes but is not limited to piping thrust restraints, pipe supports, hydrant supports, manholes, catch basins, grease traps, septic tanks, distribution boxes, valve pits, meter pits, cleanout cover pads, yard hydrant pads, etc. Coordinate locations of equipment, pipe penetrations in wet areas, etc. with other trades.
- B. Unless noted otherwise provide cast in place concrete for equipment pads, manhole bases and thrust blocks. Concrete to be 3,000 psi at 28 days, 3/4 inch aggregate, five bags cement, three inch slump, air entraining admixture. The ACI 614 Recommended Practice for Measuring, Mixing and Placing of Concrete shall constitute the execution requirements.

3.8. OPENINGS, SLEEVES, CUTTING, STRUCTURAL ATTACHMENT, PATCHING AND PAINTING

- A. Before any drilling, cutting or other type of opening the contractor shall verify that no conduits, wires, pipes or other items are in or near opening area. X-ray or ground-penetrating radar technology shall be employed to survey ceilings, slabs or walls when potentially damaging opening techniques are employed. Existing available data and records may not be accurate regarding exact location of structural steel, pipes or conduit.
- B. Openings shall be the responsibility of the Contractor requiring the openings even if such openings are not shown on drawings. The Contractor shall install sleeves for all openings and shall submit to the owner for review and approval, layout drawings of all such required sleeves and/or openings. Sleeve and opening sizes and locations shall be dimensioned from column lines and floor elevations or from a point of reference approved by owner.
- C. All openings shall be made as airtight, watertight, fireproof, smoke-tight, thermally insulated as the wall they are in. Patch wall around sleeve to match adjacent wall construction and finish. In finished spaces where penetration through wall is exposed to view, sheet metal sleeve shall be installed flush with face of wall. Grout area around sleeve in masonry construction. Patching includes repairing openings to match adjacent construction and painting the surface to match existing surface including texture.
- D. For floor pipe and duct penetrations through floors in mechanical rooms and wet locations (all rooms with water tap or connection, Parking ramps, kitchens, food service areas, pumping stations, swimming pools, chemical storage, storage of liquids or locations that can get wet by accident or failure of a component etc.), core drill opening and provide 1-1/2"x 1-1/2" x 1/8" galvanized steel angles fastened to floor surrounding the penetration or group of penetrations to prevent water from getting to penetration. Provide urethane caulk between angles and floor and fasten angles to floor minimum 8"on center. Seal corners water tight with urethane caulk. Or, core drill sleeve opening large enough to insert schedule 40 sleeve and grout area around sleeve with hydraulic setting, non-shrink grout. If the pipe penetrating the sleeve is supported by a pipe clamp resting on the sleeve, weld a collar or struts to the sleeve that will transfer weight to existing floor structure. Size sleeve to allow insulation and paint the sleeve.

E. PIPE SLEEVES:

- 1. Provide galvanized sheet metal sleeves for pipe penetrations through interior and exterior walls to provide a backing for sealant or firestopping. Pipe sleeves in new poured concrete construction shall be schedule 40 steel pipe (sized to allow insulated pipe to run through sleeve), cast in place.
- 2. Pipe sleeves are not required in interior non-rated drywall, plaster or wood partitions and sleeves are not required in existing poured concrete walls where penetrations are core drilled.
- 3. Pipe sleeves in new poured concrete construction shall be schedule 40 steel pipe (sized to allow insulated pipe to run through sleeve), cast in place.
- 4. Extend the top of sleeve 2 inch above the adjacent floor in piping floor penetrations located in the mechanical rooms and wet locations listed below. In finished areas sleeves shall be flush with rough floor.

F. DUCT SLEEVES:

- 1. Duct sleeves are not required in non-rated partitions or floors.
- 2. Provide sleeve required for fire dampers in fire-rated partitions and floors.

G. NON-RATED PENETRATIONS:

1. Conduit Penetrations Through Below Grade Walls: In exterior wall openings below grade, use a modular mechanical type seal consisting of interlocking synthetic rubber links shaped to continuously fill the annular space between the uninsulated conduit and the cored opening or a water-stop type wall sleeve.

- 2. Conduit and Cable Tray Penetrations: At conduit and cable tray penetrations of non-rated interior partitions, floors and exterior walls above grade, use urethane caulk in annular space between conduit and sleeve, or the core-drilled opening.
- 3. In exterior wall openings below grade, assemble rubber links of mechanical seal to the proper size for the pipe and tighten in place, in accordance with manufacturer's instructions.
- H. Do not pierce beams or columns without owner's permission and then only as directed in writing.
- No devices or materials shall be attached to non-structural or structural members or parts of the building without approval by owner. All items shall be attached to structurally stable building parts only. Provide all supporting devices as required for the installation of mechanical equipment and materials. All supports and installation procedures are to conform to the latest requirements of the ANSI Code for building piping. Do not hang any mechanical item directly from a metal deck or run piping so its rests on the bottom chord of any truss or joist. Fasteners depending on soft lead for holding power or requiring powder actuation will not be accepted. Support apparatus and material under all conditions of operation, variations in installed and operating weight of equipment and piping, to prevent excess stress, and allow for proper expansion and contraction.
- J. Provide all supporting steel required for the installation of mechanical equipment and materials, including angles, channels, beams, etc. to suspended or floor supported tanks and equipment. All of this steel may not be specifically indicated on the drawings.

3.9. IDENTIFICATION

A. Label all conductors, receptacles and electrical panels. Size shall be appropriate for the conductor or cable size(s), outlet faceplate layout and patch panel design. All labels shall be self-laminating, white/transparent vinyl and be wrapped around the cable or sheath. Flag type labels are not allowed. The labels shall be of adequate size to accommodate the circumference of the cable being labeled and properly self-laminate over the full extent of the printed area of the label.

3.10. TRAINING AND DEMONSTRATION

A. Not Applicable.

3.11. TESTS, PUNCH LIST AND FINAL ACCEPTANCE

- A. The complete installation consisting of the several parts and systems and all equipment installed according to the requirements of the Contract Documents, shall be ready in all respects for use by onwer and shall be subjected to a test at full operating conditions and pressures for normal conditions of use.
- B. Contractor shall make all necessary adjustments and replacements affecting the work, which is necessary to fulfill owner's requirements and to comply with the directions and recommendations of the manufacturer of the several pieces of equipment, and to comply with all codes and regulations, which may apply to the entire installation. Contractor shall also make all required adjustments to comply with all provisions of the drawings and specifications.
- C. Prior to acceptance, all elements of operating equipment, including those of mechanical nature and those that slide, swing, turn, or are intended to move in any way and those of an electrical nature, shall be given an operating test to assure to the satisfaction of owner that such equipment operates as required. Contractor shall make all adjustments, replacements, and such other modifications as needed. If it is necessary to run equipment in order to complete the work, for periods that exceed the manufacturer's recommended maintenance interval, the Contractor will provide such required maintenance at no additional cost to owner.
- D. Notice that the work is ready for final inspection and acceptance shall be given after the Contractor has carefully inspected all portions of the work, has reviewed in detail the drawings and specifications, and that to the best of the Contractor's knowledge all conditions of the contract documents have been fulfilled. The owner and the Contractor shall make a joint inspection of the work and owner will issue a punchlist.
 - 1. Multiple punch lists can be submitted and neither punchlist may be considered final. Punchlist can be submitted throughout the entire warranty period.
 - 2. If Contractor fails to perform required corrective work in less than 30 days upon receipt of punch list by Contractor, owner can perform corrections or hire a separate contractor and charge the Contractor the full cost.
 - 3. Contractor shall advice owner that the necessary work has been performed. If punch list items were not resolved and the work was not performed in less than 30 days upon receipt of punch list by Contractor, the Contractor shall be required to compensate the owner for additional site visits of project manager, design professional and other related staff at a rate of \$ 100/hour plus mileage. The amount shall be paid to the owner prior to processing the final payment. Payment may be processed as deductive change order.
- E. After deficiencies, if any, have been corrected or accounted for, and after all work is satisfactorily complete, the City will accept the work; and Notice of Completion will be filed by owner. The contractor shall test equipment before claiming completion. Prior to final acceptance, filing of the Notice of Completion or processing of final payment, the following shall be done and submitted reviewed and accepted by owner:
 - 1. Certificates of compliance and guarantees required under various Sections
 - 2. Operating and maintenance manuals
 - 3. Instruction to City personnel, as required
 - 4. Test reports (TAB, fire alarm, elevator etc.)
 - 5. Certifications and registrations (boiler etc.)
- All keys

- 1 7. Replacement material as required in specifications 2 8. All required operations tests 3 9. All documents required by commissioning, LEED certification and other project related documents 4
 - 10. Satisfy all commissioning requirements
 - 11. As -built documents
 - 12. All punch list items resolved
 - 13. All training provided (except deferred seasonal training)
 - 14. All warranty issues brought to Contractor's attention so far resolved
 - 15. Warranty documents signed by representative of manufacturer, guarantee documents, roofing agreement and other warranty related documents

3.12. CLEANING

5

6

7

8

9

10

11 12

13 14

15

16

17

18

19

20

21

22

23

24 25 26

27

28

29 30

31

32

33

34

35

36

37

38

39

40

41 42

43

44 45

- The construction site shall be kept in clean and safe manner. The Contractor shall clean up and remove from the premises, on a daily basis accumulation of surplus materials, rubbish, debris and scrap and shall repair all damage to new and existing equipment resulting from its work. When job is complete, this Contractor shall remove all tools, excess material and equipment, etc., from the site. Contractors or subcontractors found to be in violation may be required to leave the jobsite until their staff is trained in orderly, clean and safe construction site work. Clean and safe construction site includes but is not limited to:
 - All trades keep a separate and neat area for material, equipment etc.
 - 2. Equipment and material not needed anymore is removed from the jobsite
 - Demolition material and equipment is removed from jobsite daily
 - All material and equipment is sorted and stored properly
- Spreading of dirt, dust and other construction related material must be kept to a minimum. Occupied and work areas must be separated by seals. Such seals shall be inspected and repaired frequently as needed to ensure proper sealing at all
- Keep streets, walks and all other adjacent paved areas clean and swept clear of dirt, mud and debris deposited as a result of this operation. Protect surrounding area from dust. Control rodents, and other vermin associated with demolition op-
- All installed items shall be cleaned at time of installation, and all lens exteriors shall be cleaned just prior to final inspection. Equipment shall be thoroughly cleaned of all stains, paint, spots, dirt and dust. All temporary labels not used for instruction or operation shall be removed. Dust, dirt and other foreign matter shall be removed completely from all internal surfaces of all mechanical and electrical units, cabinets, ducts, pipes, etc. Dirt, soil, fingerprints, stains and the like, shall be completely removed from all exposed finished surfaces.
- Contractor shall wash all glass immediately prior to the occupancy of this project. Work shall include the removal of labels, paint splattering, glazing compound and sealant. Surfaces shall include mirrors and both sides of all glass in windows, borrowed lights, partitions, doors and sidelights. In addition to the above, the Contractor shall be responsible for the general "broom" cleaning of the premises and for expediting all of the cleaning, washing, waxing and polishing required within the technical sections of the specifications governing work under this Contract. The Contractor shall also perform "final" cleaning of all exposed surfaces to remove all foreign matter, spots, soil, construction dust, etc., so as to put the project in a complete and finished condition ready for acceptance and use intended.
- If rubbish and debris is not removed, or if surfaces are not cleaned as specified above, the owner reserves the right to have said work done by others and the related cost(s) will be deducted from monies due the Contractor.

END OF SECTION

Instructions: Use as many sheets as needed.

PROJECT TITLE: 5 COMPANY:

DATE:

		Total Amount Generated		Amount Recycled		Amount Salvaged		Amount Sent to Landfill	
Material	Destination	Tons	Cu Yds	Tons	Cu Yds	Tons	Cu Yds	Tons	Cu Yds
			, , , , , , , , , , , , , , , , , , ,	-		·····	:		
									-
			-						
Total									

Instructions:	Use as many sheets as needed.	
Project Title:		
Company:		_
Log Dates:	through	

Date	Destination	Cubic Yards Land filled	Tons Land filled
-			
			· · · · · · · · · · · · · · · · · · ·
· ·			·
	A STATE OF THE STA		
		·	
T-1-)			
Total			

through

Instructions:	Use as	many s	sheets as	need
Project Title:				
Company:				
Log Dates:				th

Material	Date						
iviateriai	Date		÷				
		ion	75			rds	
		Destination	Salvaged	Recycled	S	Cubic Yards	t.
		Des	Salv	Rec	Tons	Cub	Cost
						-	·
							
							·
						-	
Total	<u> </u>						
						· .	

1	SECTION 02 41 19
2	SELECTIVE STRUCTURE DEMOLITION
3	
4	PART 1 - GENERAL
5	
6	SCOPE
7	Include all materials and labor, services and incidentals for the completion of the following
8	scope of work: Glass and Select carpentry.
9	DARTI OFNEDAL
10	PART 1 - GENERAL
11	SCOPE SECTION REQUIREMENTS
12 13	SECTION REQUIREMENTS RELATED WORK
13 14	RELATED WORK
15	PART 2 - PRODUCTS (Not Applicable)
16	TAKT 2- TRODUCTS (Not Applicable)
17	PART 3 - EXECUTION
18	DEMOLITION
19	
20	RELATED WORK
21	Applicable provisions of Division 1 shall govern this section.
22	
23	SECTION REQUIREMENTS
24	
25	Comply with EPA regulations and hauling and disposal regulations of authorities having
26	jurisdiction. Comply with ANSI A10.6 and NFPA 241.
27	
28	Predemolition Photographs: Show existing conditions of adjoining construction and site
29	improvements, including finish surfaces. Submit before Work begins.
30	
31	Owner will occupy portions of building immediately adjacent to selective demolition area.
32	Conduct selective demolition so Owner's operations will not be disrupted.
33	
34	It is not expected that hazardous materials will be encountered in the Work. If materials
35	suspected of containing hazardous materials are encountered, do not disturb; immediately notify
36	Architect and Owner. Hazardous materials will be removed by Owner under a separate
37 38	contract.
39	
40	PART 2 - PRODUCTS (Not Applicable)
41	1 AXI 2-1 RODUCIS (Not Applicable)
42	PART 3 - EXECUTION
43	TAKE DEFECTION
44	DEMOLITION
45	
46	Requirements for Building Reuse:
47	Maintain existing building structure (including structural floor and roof decking) and
48	envelope (exterior skin and framing, excluding window assemblies and nonstructural
49	roofing material) not indicated to be demolished; do not demolish such existing
50	construction beyond indicated limits.

END OF SECTION

1 2 .	SECTION 06 10 00 ROUGH CARPENTRY
3 4	PART 1 - GENERAL
5 6 7 8	SCOPE Include all materials and labor, services and incidentals for the completion of the following scope of work:
9 10 11 12 13	PART 1 - GENERAL SCOPE SECTION REQUIREMENTS RELATED WORK
14 15 16 17 18 19 20 21	PART 2 - PRODUCTS WOOD PRODUCTS, GENERAL TREATED MATERIALS LUMBER ENGINEERED WOOD PRODUCTS STRUCTURE INSULATED PANELS MISCELLANEOUS PRODUCTS
22 23 24	PART 3 - EXECUTION INSTALLATION
25 26 27 28	RELATED WORK Applicable provisions of Division 1 shall govern this section
29 30 31 32	SECTION REQUIREMENTS Submittals: ICC-ES evaluation reports for wood-preservative treated wood, engineered wood products, SIPs, and metal framing anchors. Shop drawings for Structural Insulated Panels (SIPSs)
33 34	PART 2 - PRODUCTS
35 36 37 38 39 40	WOOD PRODUCTS, GENERAL Lumber: Provide dressed lumber, S4S, marked with grade stamp of inspection agency. Engineered Wood Products: Acceptable to authorities having jurisdiction and for which curren model code research or evaluation reports exist that show compliance with building code in effect for Project.
41 42 43 44 45 46	TREATED MATERIALS Preservative-Treated Materials: AWPA C2, except that lumber not in ground contact and not exposed to the weather may be treated according to AWPA C31 with inorganic boron (SBX). Use treatment containing no arsenic or chromium.
47	

1	Kiln-dry lumber after treatment to a maximum moisture content of 19 percent.
2 3	Mark lumber with treatment quality mark of an inspection agency approved by the ALSC
4	Board of Review.
5	Doard of Review.
6	Provide preservative-treated materials for items indicated on Drawings, and the following:
7	
8	Wood members in connection with roofing, flashing, vapor barriers, and waterproofing.
9	
10	Concealed members in contact with masonry or concrete.
11	
12	Wood framing members that are less than 18 inches (460 mm) above the ground.
13	
14	Wood floor plates that are installed over concrete slabs-on-grade.
15	
16	LUMBER
17	Dimension Lumber:
18	M. '
19	Maximum Moisture Content: 19 percent.
20	No. 1 - 1 Province Interior Protitions Construction on No. 2
21	Non-Load-Bearing Interior Partitions: Construction or No. 2.
22	Eventing Other Than Non Load Descripe Interior Portitions, No. 2
23	Framing Other Than Non-Load-Bearing Interior Partitions: No. 2
24 25	Miscellaneous Lumber: Construction, or No. 2 grade with 19 percent maximum moisture
2 <i>5</i> 26	content of any species. Provide for nailers, blocking, and similar members.
20 27	content of any species. Trovide for haners, blocking, and similar members.
28	ENGINEERED WOOD PRODUCTS
28 29	Engineered wood products with allowable design stresses, as published by manufacturer, that
30	meet or exceed those indicated. Manufacturer's published values shall be demonstrated by
31	comprehensive testing.
32	comprehensive testing.
33	Laminated-Veneer Lumber and Laminated Strand Lumber: Manufactured with exterior-type
34	adhesive complying with ASTM D 2559. Allowable design values determined according to
35	ASTM D 5456.
36	
37	Extreme Fiber Stress in Bending, Edgewise: 1,700 psi for 12-inch nominal- (286-mm
38	actual-) depth members.
39	· · · · · · · · · · · · · · · · · · ·
40	Modulus of Elasticity, Edgewise: 1,300,000 psi min
41	2.20 than 2.2 = 2.20 (2.20)
42	STRUCTURE INSULATED PANELS:
43	Reference Standards:
44	
45	ASTM International (ASTM):
46	
17	C578 Standard Specification for Rigid Callular Polystyrana Thermal Insulation

1	Exterior (Wet Use) Exposure Conditions.
2 3	E84 – Standard Test Method for Surface Burning Characteristics of Building Materials.
4	National Institute of Standards and Technology (NIST):
5	Voluntary Product Standard PS 1-09 – Structural Plywood. 5/10. Supersedes PS 1-95
6	Voluntary Product Standard PS 2-10 – Performance Standards for Wood-Based
7	Structural Use Panels. 6/11. Supersedes PS 2-04
8	Voluntary Product Standard PS 20-10 – American Softwood Lumber Standard. 6/10.
9 10	Supersedes PS 20-05
11	NTA, Inc.:
12	NTA IM14 Structural Insulated Panel Evaluation.
13	NTA IM36 Quality System Requirements.
14	
15 16	Western Wood Products Association (WWPA): Western Lumber Grading Rules (G-5).
17	Design Data: Engineering calculations for loading and stresses, bearing seal and signature of
18	professional engineer licensed in the State in which Project is located.
19	
20 21	Molded-Polystyrene Board Insulation: ASTM C578.
22	Surface Burning Characteristics per ASTM E84:
23	Flame Spread: 75.
24	Smoke Developed: <450.
25	T I 10 ((01D-)
26 27	Type I, 10 psi (69 kPa).
28	Lumber Framing:
29	Species: Spruce-Pine-fir or equivalent.
30	Grade: WWPA No. 2.
31	
32	Facings: Provide one of the following types of SIP facings, bearing inspecting agency's trade-
33 34	mark or certification. Products shall contain no urea formaldehyde.
35	Oriented-Strand-Board (OSB): Exposure 1 sheathing, conforming to 2009 IRC and Voluntary
36	Product Standard PS 2-10.
37.	
38	Span Rating: Not less than 24/16.
39	
40 41	Nominal Thickness: Not less than 7/16 inch (11 mm).
41 42	Laminating Adhesive: SIP manufacturer's standard laminating adhesive.
43	
44	Panel Sealant: Type recommended by SIP manufacturer.
45 46	VOC Content of Scalanta Davido acalenta the full-wine limits for VOC - we start
46 47	VOC Content of Sealants: Provide sealants the following limits for VOC content when calculated per 40 CFR 59, Part 59, Subpart D (EPA Method 24):
T/	iated per 40 Cr K 55, rait 55, Subpart D (Er A Meutod 24).

1					
2	Architectural Sealants: 250 g/L.				
3					
4 5	SIP Tape: Type recommended by SIP manufacturer.				
6 7	Fasteners: Galvanized or corrosion resistant coated; types and sizes as recommended by SIP manufacturer.				
8	monate by the manufacture.				
9	Panel Thickness: As shown on drawings.				
10					
11	Install panel system per SIP manufacturer's instructions and approved shop drawings.				
12					
13	MISCELLANEOUS PRODUCTS				
14	Fasteners: Size and type indicated. Where rough carpentry is exposed to weather, in ground				
15	contact, or in area of high relative humidity, provide fasteners with hot-dip zinc coating				
16	complying with ASTM A 153/A 153M.				
17	Device Duivier Feeteners, CADO NED 272				
18	Power-Driven Fasteners: CABO NER-272.				
19 20	Bolts: Steel bolts complying with ASTM A 307, Grade A (ASTM F 568, Property				
21	Class 4.6); with ASTM A 563 (ASTM A 563M) hex nuts and, where indicated, flat				
22	washers.				
23	washers.				
24	Metal Framing Anchors: Structural capacity, type, and size indicated.				
25	Use anchors made from hot-dip galvanized steel complying with ASTM A 653/A 653M,				
26	G60 (Z180) coating designation for interior locations where stainless steel is not				
27	indicated.				
28	Use anchors made from stainless steel complying with ASTM A 666, Type 304 for				
29	exterior locations and where indicated.				
30					
31	Sill Sealer: Closed-cell neoprene foam, 1/4 inch (6.4 mm) thick.				
32					
33	PART 3 - EXECUTION				
34					
35	INSTALLATION				
36	Set rough carpentry to required levels and lines, with members plumb, true to line, cut, and				
37	fitted. Locate nailers, blocking, and similar supports to comply with requirements for attaching other construction.				
38 39	other construction.				
40	Securely attach rough carpentry to substrates, complying with the following:				
41	Securery attach rough carponary to substrates, comprying with the following.				
42	CABO NER-272 for power-driven fasteners.				
43	CLIDO TIDEC BID TOL POTIOL GILLAND INCOMMENT				
44	Published requirements of metal framing anchor manufacturer.				
45	Table 2304.9.1, "Fastening Schedule," in the IBC				
46					
47	END OF SECTION				

1 2 3			SECTION 06 20 00 FINISH CARPENTRY			
3 4						
5	CCOPE		PART 1-GENERAL			
6 7	SCOPE Provide int	erior and exterior and install f	finish architectural wood work	including:		
8						
9		d wood window stops and trim	n to match existing			
10	Wall P					
11 12	T&G C	elling				
13	PART 1 -	GENERAL			4 · · · · ·	
14		SCOPE				
15		RELATED WORK				
1 6		SECTION REQUIREMENT	ΓS			
17	DADEA	DD ODLIGHG				
18	PART 2 -	PRODUCTS MATERIAL CONTRAL			* - *	
19 20		MATERIALS, GENERAL INTERIOR FINISH CARPE	ENTRY			
21		EXTERIOR FINISH CARPI				
22		MISCELLANEOUS MATE				
23						
24	PART 3 -	EXECUTION				
25		INSTALLATION				
26	DELATE	D WODIZ				
27 28	RELATEI		of the Contract and General Re	equirements	s shall govern x	zork un.
29	der this sec		of the Contract and General Re	equilements	s shan govern w	OIK un
30	401 41115 500	Vicin.				
31	SECTION	REQUIREMENTS				
32						
33	Submittals	: Samples for wood trim.				
34			PART 2-PRODUCTS			
35					*	
36		ALS, GENERAL	C	11 4 '	T 1 C	
37		Board of Review.	of inspection agencies certified	by America	an Lumber Stan	dards
38 39	Committee	Board of Review.				
40	INTEDIO	R FINISH CARPENTRY				
41	INTERIO.	K FINISH CAM ENTRI				
42	Clear, kiln-	dried, plain sliced red oak ma	ximum moisture content 15%.			
43		-dried, pine maximum moistur				
44		/ 1				
45	EXTERIO	OR FINISH CARPENTRY				
46			r maximum moisture content 1			**
47	Finished Pl	ywood Panes: Plywood, Exter	rior AC Exposure 1, C-D Plug	ged. Not les	ss than ½ inch n	ominal
48	thickness.					
49						
50						

1	MISCELLANEOUS MATERIALS
2	
3	Fasteners for Finish Carpentry: stainless steel
4	
5	Glue: Aliphatic-resin, polyurethane, or resorcinol wood glue recommended by manufacturer.
6	
7	
8	PART 3-EXECUTION
9	
10	INSTALLATION
l 1	
12	Condition finish carpentry in installation areas for 24 hours before installing.
13	
14	Install finish carpentry level, plumb, true, and aligned with adjacent materials. Scribe and cut to fit ad-
15	joining work. Refinish and seal cuts.
16	
17	Install trim with minimum number of joints practical, using full-length pieces from maximum lengths of
18	lumber available. Stagger joints in adjacent and related trim. Cope at returns and miter at corners.
19	
20	
21	END OF SECTION

1 2	SECTION 07 21 00 THERMAL INSULATION
3 4	PART 1 - GENERAL
5	
6	SCOPE
7	Include all materials and labor, services and incidentals for the completion of the following
8	scope of work:
9	DARTI CENEDAL
10	PART 1 - GENERAL
11	SCOPE BELATED WORK
12	RELATED WORK
13	SECTION REQUIREMENTS
14 15	PART 2 - PRODUCTS
16	INSULATION PRODUCTS
17	INSULATION PRODUCTS
18	PART 3 - EXECUTION
19	INSTALLATION
20	INDIABLATION
21	RELATED WORK
22 23	Applicable provisions of Division 1 shall govern this section.
24	SECTION REQUIREMENTS
25	Submittals: Product Data.
26	
27	PART 2 - PRODUCTS
28	
29	INSULATION PRODUCTS
30	Surface-Burning Characteristics: ASTM E 84, and as follows:
31	Flame-Spread Index: 25 or less where exposed; otherwise, as indicated in Part 2
32	"Insulation Products" Article.
33	Smoked-Developed Index: 450 or less.
34 35	
35	Polyurethane thermoset foam: Medium-density, MDI-based two-component closed cell spray
36	foam with a zero-ozone-depleting HFC blowing agent
37	
38	PART 3 - EXECUTION
39	
40	INSTALLATION
41	Install insulation in areas and in thicknesses indicated or required to produce R-values indicated
42	Cut and fit tightly around obstructions and fill voids with insulation.
43	
44	Except for loose-fill insulation and insulation that is friction fitted in stud cavities, bond units to
45	substrate with adhesive or use mechanical anchorage to provide permanent placement and
46	support of units.
47	
48	END OF SECTION

Page Left Blank Intentionally

1 2	SECTION 07 61 00 SHEET METAL ROOFING	
3	PART 1 - GENERAL	
5	CCOPE	
6	SCOPE	٠ŧ
7 8	Include all materials and labor, services and incidentals for the completion of the following scope work: Sheet metal flashing as shown on drawings.	OI
9	work. Sheet metal mashing as shown on drawings.	
10	PART 1 - GENERAL	
11	SECTION REQUIREMENTS	
12		
13	PART 2 - PRODUCTS	
14	SHEET METAL	
15	ACCESSORIES	
16	FABRICATION	
17	DADE 4 CATEGORIESON	
18	PART 3 - EXECUTION INSTALLATION	
19 20	INSTALLATION	
21	SECTION REQUIREMENTS	
22	Submittals: Product Data, Shop Drawings	
23 -		
24 25	Comply with SMACNA's "Architectural Sheet Metal Manual." Unless otherwise indicated.	
26 27	Comply with Copper Development Association's "Copper Roof Coverings"	
28 29 30	Warranties: Standard form in which roofing Installer agrees to repair or replace sheet metal roofing the fails in materials or workmanship within [five] 5 years from date of Substantial Completion.	ıat
31 32 33 34	Historic Treatment Specialist Qualifications: An experienced firm regularly engaged in historic treatments similar in nature, materials, design, and extent to this Work as specified in each section, and that has completed a minimum of [five] 5 recent projects with a record of successful in-service performance that demonstrate the firm's qualifications to perform this Work.	ıt
36		
37	PART 2 - PRODUCTS	
38		
39	ROOFING SHEET METAL	
40 41	Copper Sheet: ASTM B 370, cold-rolled copper sheet, H00 temper, 16 oz./sq. ft. (0.55 mm thick)	
+1 42		
43	ACCESSORIES	
44	Self-Adhering Sheet Underlayment, High Temperature: Butyl or SBS-modified asphalt; slip-resisting	[-
45	polyethylene surfaced; with release paper backing; cold applied. Stable after testing at 240 deg F (116	
46	deg C) and passes after testing at minus 20 deg F (29 deg C); ASTM D 1970.	
47		
48 49	Paper Slip Sheet: Minumum 4-lb red rosin-sized building paper.	
50 51	Fasteners: Wood screws, annular-threaded nails, self-tapping screws, self-locking rivets and bolts, an other suitable fasteners as recommended by copper sheet manufacturer for copper roofing work.	d

1 2	Exposed Fasteners: Heads matching color of sheet metal roofing using plastic caps or factory-applied
3 4	coating.
5 6	Solder for Copper: ASTM B 32, Grade Sn50.
7 8	Butyl Sealant: ASTM C 1311, solvent-release butyl rubber sealant.
9 10 11	Metal Accessories: Matching sheet metal roofing in finish and material required for a complete weather-tight roofing system, including clips, flashings, trim, copings, fasciae.
12	FABRICATION
13 14 15	Fabricate sheet metal flashing and trim to comply with recommendations in SMACNA's "Architectural Sheet Metal Manual" that apply to the design, dimensions, metal, and other characteristics of the item indicated.
16 17 18 19	Flat-Seam Roofing: Form flat-seam pans from metal sheets 20 by 28 inches (510 by 710 mm) with 3/4-inch notched and folded edges.
20	
21	PART 3 - EXECUTION
22	INSTALLATION
23 24	Apply self-adhering sheet underlayment covering entire roof.
25 26	Apply slip sheet over underlayment before installing metal roof panels.
27 28	Anchor roofing securely in place, with provisions for thermal and structural movement. Install with concealed fasteners unless otherwise indicated.
29 30 31 32	Separate dissimilar metals with a bituminous coating or polymer-modified, bituminous sheet underlayment.
33 34 35	Install work with lines and corners of exposed units true and accurate. Form exposed faces flat and free of buckles, excessive waves, and avoidable tool marks, considering temper and reflectivity of metal. Provide uniform, neat seams with minimum exposure of solder and sealant. Fold back sheet metal to form a
36 37 38	hem on concealed side of exposed edges unless otherwise indicated. Install cleats to hold sheet metal panels in position. Attach each cleat with two fasteners to prevent rotation.
39 40	Nail cleats not more than 12 inches (300 mm) o.c. Bend tabs over nails.
41 42 43 44	Soldered Joints: Clean surfaces to be soldered, removing oils and foreign matter. Pretin edges of sheets to be soldered to a width of 1-1/2 inches (38 mm), except where pretinned surface would show in finished Work.
45 46 47	Do not use torches for soldering. Heat surfaces to receive solder and flow solder into joint. Fill joint completely. Completely remove flux and spatter from exposed surfaces.
48 49 50	Seal joints as shown and as required for leakproof construction. Provide low-slope transverse seams using cleats where backup of moisture may occur.
51	END OF SECTION

1 2	SECTION 08 11 13 HOLLOW METAL DOORS AND FRAMES
3 4	PART 1 - GENERAL
5	SCOPE
7 8	Include all materials and labor, services and incidentals for the completion of the following scope of work: Interior Hollow Metal Frames
9 10	PART 1 - GENERAL
11	SCOPE
12	RELATED WORK
13	SECTION REQUIREMENTS
14	
15	PART 2 - PRODUCTS
16	MATERIALS
17	HOLLOW METAL DOORS AND FRAMES
18	
19	PART 3 - EXECUTION
20	INSTALLATION
21 .	
22	RELATED WORK
23	Applicable provisions of Division 1 shall govern this section.
24 25	Carting 09 71 00 Dags Hardana
23 26	Section 08 71 00 Door Hardware
27	SECTION REQUIREMENTS
28	Submittals: Product Data and Shop Drawings.
29	Submittus. Troduct Data and Shop Diawings.
30	
31 32	PART 2 – PRODUCTS
33	MATERIALS
34 35 36	Metalic-Coated Steel Sheets: ASTM A 653/A 653M, G60 (Z180)
37 38	Frame Anchors: ASTM A 591/A 591M, 40Z (12G) coating designation; mill phosphatized.
39	For anchors built into exterior walls, sheet steel complying with ASTM A 1008/A 1008M, or
40	ASTM A 1011/A 1011M, hot diped galvanized according to ASTM A 153/A 153M, Class B.
41	5.2.2.2.2.2.2.2.2.2.3.3.4.4.4.4.5.4.4.5.4.4.4.4.4.4.4.4.4.4
42	Inserts, Bolts, and Fasteners: Hot-dip galvanized according to ASTM A 153/A 153M.
43	
44	HOLLOW METAL DOORS AND FRAMES
45	Products:
46	
47	Manufacturers: Ceco, Steelcraft, Curries
48	
49	Frames: ANSI A250.8; conceal fastenings unless otherwise indicated.
50	
51	Steel Sheet Thickness for Exterior Doors: 14 guage.

1	
2	Fabricate exterior frames from metallic-coated steel sheet, with mitered or coped and
3	continuously welded corners.
4	
5	Hardware Reinforcement: Fabricate according to ANSI/SDI A250.6 with reinforcement
6 7	plates from same material as frames.
8	Frame Anchors: Not less than 0.042 inch thick and five per jamb.
9	
10	Door Silencers: Three on strike jambs of single-door frames and two on heads of double-door
11	frames.
12	
13	Grout Guards: Provide where mortar might obstruct hardware operation.
14	
15	Prepare doors and frames to receive mortised and concealed hardware according to ANSI
16	A250.6 and ANSI A115 Series Standards. Prepare frame for electric strike.
17	
18	Reinforce doors and frames to receive surface-applied hardware.
19	
20	Prime Finish: Manufacturer's standard, factory-applied coat of lead- and chromate-free primer
21	complying with ANSI/SDI A250.10 acceptance criteria.
22	
23	
24	PART 3 - EXECUTION
25	INSTALLATION
26	Install hollow metal frames to comply with ANSI/SDI A250.11.
27	
28	Install doors to provide clearances between doors and frames as indicated in
29	ANSI/SDI A250.11.
30	
31	Prime-Coat Touchup: Immediately after erection, sand smooth rusted or damaged areas of
32	prime coat and apply touchup of compatible air-drying rust-inhibitive primer. Use galvanizing
33	repair paint for metallic coated surfaces.
34	
35	High –Performance Coating: See Section 09 91 00
36	
37	
38	END OF SECTION

1 2		SECTION 08 14 33 STILE AND RAIL WOOD DOORS
3 4		PART I-GENERAL
5		
6	SCOPE	
7		materials and labor, services and incidentals for the completion of the following scope of
8 9	frames.	rior pre-hung doors and frames. New fire rated door panels installed in existing hollow metal
9 10	names.	
1	PART 1 -	GENERAL
12		SCOPE
13		RELATED WORK
		SECTION REQUIREMENTS
14 15		
6	PART 2 -	
7		STILE AND RAIL DOORS
8		FABRICATION AND FINISHING
9	DADEG	PARCHERON
20	PART 3 -	EXECUTION
11		INSTALLATION
21 22 23	RELATE	D WODK
24		provisions of the conditions of the Contract and General Requirements shall govern work un-
25	der this sec	
26	der tills see	MOI.
26 27	Se	ction 08 80 00 Glazing
28	. 50	tion to to to staring
29	SECTION	REQUIREMENTS
30		: Product Data and Shop Drawings, warranty
31	~ ~ ~ ~ ~ ~ ~ ~ ~ ~ ~ ~ ~ ~ ~ ~ ~ ~ ~ ~	, , , , , , , , , , , , , , , , , , ,
		PART 2- PRODUCTS
32 33		
34	STILE AN	ND RAIL DOORS
35		
86	Safety Gla	ss: Comply with testing requirements in 16 CFR 1201, for Category II materials.
37		
8	Exterior D	oors: Stock doors complying with WDMA I.S.6, Premium or Select grade assembled with
39	wet-use ad	hesives and made from Douglas fir with glazed panels.
10		
1	Entran	ce Doors: WDMA design number G101.
12		
13	FABRICA	ATION AND FINISHING
14		
15	Factory fit	doors to suit existing frame-opening sizes and to comply with referenced quality standard.
16	-	
17	Provid	e 1/8-inch clearance at jambs, heads, and meeting stiles and 1/2 inch at bottom. At thresholds,
18		e 3/8-inch clearance.
19	* .	
50	Compl	y with NFPA 80 for fire-resistance-rated doors.
1	-	

1	Factory machine doors for hardware that is not surface applied.
2	Glaze doors at factory.
4	
5	High Performance Coating
6	
7	
8	PART 3- EXECUTION
9	
10	INSTALLATION
11	
12	Install fire-rated wood door frames level, plumb, true, and aligned with adjacent materials. Countersink
13	fasteners, fill surface flush, and sand smooth.
14	
15	Align and fit doors in frames with uniform clearances and bevels indicated below. Machine doors for
16 17	hardware. Seal cut surfaces after fitting and machining.
18	Provide 1/8-inch (3.2-mm) clearance at jambs, heads, and meeting stiles and 1/8 inch (3.2 mm) at bo
19	tom. At thresholds, provide 1/4-inch (6.4-mm) clearance from bottom of door.
20	tom. At unesholds, provide 174 men (0.4 min) electrone from society of door.
	Align doors in frames for uniform clearances.
22	
21 22 23 24	Repair, refinish, or replace factory-finished doors damaged during installation as directed by Architect.
24	
25	Factory finish doors indicated for opaque finish with manufacturer's standard finish complying with
26	WDMA OP-6, catalyzed polyurethane for grade specified for doors.
27	
28	Sheen: Satin
29	
30	
31	END OF SECTION

1 2		SECTION 08 71 00 DOOR HARDWARE
3		PART I- GENERAL
5	SCOPE	
7 8 9		materials and labor, services and incidentals for the completion of the following scope of ware for Interior Doors.
10 11 12 13	PART 1 -	GENERAL SCOPE RELATED WORK SECTION REQUIREMENTS
14 15 16 17	PART 2 -	PRODUCTS HARDWARE
18 19 20 21	PART 3 -	EXECUTION INSTALLATION HARDWARE SCHEDULE
22 23 24 25	der this sec	provisions of the conditions of the Contract and General Requirements shall govern work untion.
26 27 28 29	Section	08 71 13 Automatic Door Operators 08 14 16 Flush Wood Doors 08 14 33 Stile Rail Wood Doors
30 31	SECTION	REQUIREMENTS
32 33	Submittals:	Hardware schedule
34	Deliver key	rs to Owner. Provide (2) cut keys and (2) blanks per lock installed.
35 36		PART 2- PRODUCTS
37 38 39	HARDWA	RE
40 41	Hinges:	
42	Stainles	ss steel hinges with stainless steel pins for exterior.
43 44	Non rei	movable hinge pins for interior and public interior exposure.
45 46 47	Heavyv	veight Ball bearing hinges comparable to Hagar BB1199
48 49 50		s for 1 ¾ inch (45 mm) thick doors 90 inches (2300) or less in height; 4 hinges for doors more inches (2300) in height.

1				
2	Deadbolts:			
3	Basis of Design: Schlage B500 Series finish US26D.			
4				
5	D-1 Single Cylinder Deadbolt			
6	D-1 Single Cylinder Deaddoort			
7	D-2 Door Bolt w/ No Exterior Trim			
8				
9	Key locks to Owner's existing master-key system.			
10				
11	Cylinders with six pin tumblers			
12	· · · · · · · · · · · · · · · · · · ·			
13	Provide construction keying.			
14	170 vide constitution hey mg.			
15	Electric Strike: Von Duprin 5100 electric strike fail-secure.			
	Electric Strike. Von Duprin 3100 electric strike fan-secure.			
16				
17	Closers:			
18	Basis of Design: LCN 400 series			
19	Mount closers on interior side (room side) of door opening. Provide regular-arm, parallel-arm,			
20	or top-jamb-mounted closers as necessary.			
21				
22	Adjustable delayed opening (accessible to people with disabilities) feature on closers.			
23	trajuntation army our opening (accession to proprio with allegalitities) realistic on crossing			
24	Provide cush-stop on exterior doors			
25	1 Tovide cusir-stop on exterior doors			
	D 1 /D 11			
26	Push /Pull			
27				
28	Basis of Design: Rockwood TBF47 Offset Pull/Push bar set combo. 12" CTC offset pull. 1" OD			
29	US26D			
30				
31	Weatherstrip Basis of Design: Reese 775A Aluminum with black polyurethane insert.			
32				
33	Saddle Threshold: Kickplates Reese S483AO Aluminum with polyurethane insert			
34	Saddle Threshold. Riekplates Reese 5465/10 Mainmain with polyaremane insert			
	Danida II			
35	Provide Hardware finishes as follows:			
36				
37	Hinges: Matching finish of deadbolt			
38				
39	Deadbolts: Satin chrome plated.			
40				
41	Closers: Aluminum enamel			
42				
43	Other hardware: Matching finish of deadbolt			
	other hardware. Matching thinsh of deadoort			
44				
45				
46				
47				
48				

	PART 3-EXECUTION	
INSTALLATION		
Mount hardware in locations recon	nmended by the Door and Hardware	Institute unless otherwise indicat-
ed.	anionada oy dio Boot ana Haraware	mountain thiness surer, the maxeur
HARDWARE SCHEDULE		
Hardware Set HS-1:		
TT'		
Hinges.		
Deadbolt D-1		
Closer		
Push/Pull		
Weatherstrip Threshold		
Electric Strike		
Electric Strike		
ardware Set HS-2:		
araware see its 2.		
Hinges.		
Deadbolt D-2		
Closer		
Push/ Pull		
Weatherstrip		
Threshold		
ardware Set HS-3:		
Hinges.		
Deadbolt D-1		
Closer		
Push/ Pull		
Weatherstrip		
Threshold		
Automatic Door Operator		
_		
	END OF SECTION	

Page Left Blank Intentionally

	SECTION 08 71 13 AUTOMATIC DOOR OPERATORS
C C C D T	PART I- GENERAL
SCOPE	
Supply and	l install operator. Coordinate with electric strike and associated security devices.
PART 1 -	GENERAL
	SCOPE
	RELATED WORK
	SECTION REQUIREMENTS
DADE A	DD ODLICEC
PART 2 -	PRODUCTS DOOR OPENATORS AND ACCESSORIES
	DOOR OPERATORS AND ACCESSORIES
PART 3 -	EXECUTION
	INSTALLATION
RELATEI	
	provisions of the conditions of the Contract and General Requirements shall govern work un-
der this sec	tion.
00.71	
08 71 (00 Door Hardware
OT OTTON	DEOLIDEMENTS
	REQUIREMENTS Product Data, Shop Drawings and maintenance data
Suommals:	Froduct Data, Shop Drawings and mannenance data
	PART 2 - PRODUCTS
DOOR OF	PERATORS AND ACCESSORIES
Swinging I	Door Operators: Electromechanical
	j
Basis of De	esign: Stanley Magic Force
_	
Type:	Power door operators complying with BHMA A156.10 and egress requirement in the IBC.
<u> </u>	
	ontrols: Wall push-plate switch with back box recessed in wall. Provide electrical interlocks to
	ivation of operator when door is locked. Push plate to be round with universal accessibility
symbol and	"Push to Open" message.
Cianaaa. A	a required by sited DIMA standard for the true of courter
Signage: A	as required by cited BHMA standard for the type of operator.
Finish: To	match Frame color.
1 misn. 10	match I rame color.

1	PART 3- EXECUTION
2	
3	INSTALLATION
4	
5	Coordinate with electric strike and associated security device.
6	
7	Install power door operators and controls. After use, readjust door operators and controls and lubricate
8	hardware and moving parts. Provide concealed wiring and direct connections, coordinate with electrician
9	
0	Power Door Operator Installation Standard: BHMA A156.10.
1	
2	Low-Energy Door Operator Installation Standard: BHMA A156.19.
3	
14	Signage: Apply inside of glass on each door as required by cited BHMA standard for type of door opera-
15	tor and direction of pedestrian travel.
16	
17	
8	END OF SECTION 08 71 13

1 2.	SECTION 08 80 00 GLAZING
3	
4	PART 1 - GENERAL
5	
6	SCOPE
7	Include all materials and labor, services and incidentals for the completion of the following
8	scope of work:
9	
10	PART 1 - GENERAL
11	SCOPE
12	RELATED WORK
13	SECTION REQUIREMENTS
14	DARMA PRODUCTO
15	PART 2 - PRODUCTS
16	INSULATING-GLASS TYPES
17	GLAZING SEALANTS
18	DARTA EVECTORION
19	PART 3 - EXECUTION
20	INSTALLATION
21	RELATED WORK
22 . 22	
2 <i>3</i> 24	Applicable provisions of Division 1 shall govern this section.
22 23 24 25 26	Section 08 14 33 Stile and Rail Wood Doors
23 26	Section 08 14 33 Stile and Kan Wood Doors
27	SECTION REQUIREMENTS
28	SECTION REQUIREMENTS
29	Submittals: Product Data and 12-inch- (300-mm-) square Samples.
30	Submittais. 110tuet Data and 12-men- (500-mm-) square Samples.
31	Safety Glass: Category II materials complying with testing requirements in 16 CFR 1201.
32	Safety Glass. Category if materials complying with testing requirements in 10 Cr R 1201.
33	Glazing Publications: Comply with published recommendations of glass product manufacturers
34	and organizations below, unless more stringent requirements are indicated.
35	and organizations octovi, and so more sumperior requirements are marcarea.
36	GANA Publications: GANA's "Glazing Manual.
37	Old Will deliberate Old Will Old Manager Flantaux
38	IGMA Publication for Insulating Glass: SIGMA TM-3000, "North American Glazing
39	Guidelines for Sealed Insulating Glass Units for Commercial and Residential Use."
40	· · · · · · · · · · · · · · · · · · ·
41	Safety Glazing Labeling: Where safety glazing labeling is indicated, permanently mark glazing
42	with certification label of the SGCC or another certification agency acceptable to authorities
43	having jurisdiction. Label shall indicate manufacturer's name, type of glass, thickness, and
14	safety glazing standard with which glass complies.
15	

1	PART 2 - PRODUCTS
2 3	GLASS PRODUCTS
4 5 6	Insulating-Glass Units: Factory-assembled units consisting of sealed lites of glass separated by a dehydrated interspace, qualified according to ASTM E 2190.
7 8 9	INSULATING-GLASS TYPES Glass Type [GL-1]: Low-e-coated, clear insulating glass.
10 11	Overall Unit Thickness: 1 inch (25 mm)
12 13 14	Thickness of Each Glass Lite: 3.0 mm
15 16	Outdoor Lite: Float glass (Fully tempered float glass).
17 18	Interspace Content: Argon.
19 20	Indoor Lite: Float glass (Fully tempered float glass).
21 22	Visible Light Transmittance: 60 percent minimum.
23 24	Winter Nighttime U-Factor: .25 maximum.
25 26	Summer Daytime U-Factor: .21 maximum.
27 28 29	Solar Heat Gain Coefficient: .3 maximum. Provide safety glazing labeling.
30 31	GLAZING SEALANTS
32 33 34	Glazing Sealant: Neutral-curing silicone glazing sealant complying with ASTM C 920, Type S, Grade NS, Class 25, Use NT.
35 36	PART 3 - EXECUTION
37 38 39 40	INSTALLATION Comply with combined recommendations of manufacturers of glass, sealants, gaskets, and other glazing materials, unless more stringent requirements are contained in GANA's "Glazing Manual."
41 42 43	Set glass lites in each series with uniform pattern, draw, bow, and similar characteristics. Remove nonpermanent labels, and clean surfaces immediately after installation.
44 45	END OF SECTION

1 2	SECTION 09 01 90 MAINTENANCE OF PAINTING AND COATING
3	PART 1 - GENERAL
5 6	SCOPE
7 8 9	Include all materials and labor, services and incidentals for the completion of the following scope of work: Refinishing of Interior and Exterior Wood Trim.
10	PART 1 - GENERAL
11	SCOPE
12	RELATED WORK
13	SUBMITTALS
14	QUALITY ASSURANCE
15	SEQUENCING AND SCHEDULING
16	BEQUEITER OF THE SCHEDULING
17	PART 2 - PRODUCTS
18	CLEANING MATERIALS
19	PAINT MATERIALS
20	FAINT MATERIALS
21	PART 3 - EXECUTION
22	EXAMINATION
23	CLEANING
24	PAINT REMOVAL
25	SUBSTRATE REPAIR DARWE A DRI ICATION CENERAL
26	PAINT APPLICATION, GENERAL
27	CLEANUP AND PROTECTION
28	SURFACE-PREPARATION SCHEDULE
29	PAINT SCHEDULE
30	
31	RELATED WORK
32	
33	Section: 09 91 00 Painting
34	
35	SUBMITTALS
36	Product Data: For each paint system and type of product indicated.
37	
38	Product List: Printout of current "MPI Approved Products List" for each MPI-product category specified
39	in paint systems, with the proposed product highlighted.
40	
41	QUALITY ASSURANCE
42	Contractor shall warrant his/her work against defects in workmanship for a period of two (2) years.
43	
44	SEQUENCING AND SCHEDULING
45	Perform maintenance of painting in the following general sequence:
46	
47	Dismantle existing surface-mounted objects and hardware except items indicated to remain in
48	place. Include removal of door panels. These shall not be refinished while hung.
49	place. Metade temoral of door panels. These shall not be relimished while hang.
17	

1 2	Verify that temporary protections have been installed according to General Requirements. Install additional protections to suit Project conditions.
3 4	Examine condition of surfaces to be painted.
5 6 7	Remove existing paint to the degree required for each substrate and surface condition of existing paint.
8	A
9 10	Apply paint system.
11 12	Reinstall dismantled surface-mounted objects and hardware, and rehang doors, except as otherwise indicated.
13	
14 15	PART 2 - PRODUCTS
16	
17	CLEANING MATERIALS
18	Water: Potable.
19 20	Hot Water: Water heated to a temperature of 140 to 160 deg F.
21	The Water Water heated to a temperature of The to You degri
22 23 24	Detergent Solution: Solution prepared by mixing 2 cups of tetrasodium polyphosphate, 1/2 cup of laundry detergent that contains no ammonia, 5 quarts of 5 percent sodium hypochlorite bleach, and 15 quarts of warm water for each 5 gal. of solution required.
25 26 27 28 29	PAINT MATERIALS General: See Division 09 Painting Sections for paint materials and application methods unless otherwise indicated in this Section.
30 31 32	Transition Coat: Paint manufacturer's recommended coating for use where a residual existing coating is not compatible with the paint system.
33	
34	PART 3 - EXECUTION
35 36	EXAMINATION
37	Examine substrates and conditions, with historic treatment specialist present, for compliance with re-
38	quirements for maximum moisture content and other conditions affecting performance of the painting
39	work. Comply with paint manufacturer's written instructions for inspection.
40 41	Verify suitability of substrates, including surface conditions and compatibility with existing finishes and
42 43	primers.
44 45	Begin coating application only after unsatisfactory conditions have been corrected and surfaces are dry.
46 47	Beginning coating application constitutes Contractor's acceptance of substrates and conditions.
48	CLEANING
49	General: Clean all surfaces, corners, contours, and interstices.

Where existing degree of soiling prevents examination, preclean surface and allow it to dry before

46 47

48 49 making an evaluation.

1 2	Repair substrate defects according to "Substrate Repair" Article.
3	Surface Preparation for MPI DSD 0 Degree of Surface Degradation:
4 5	Surface Condition: Existing paint film in good condition and tightly adhered.
6 7	Paint Removal: Not required.
8	•
9 10	Preparation for Painting: Wash surface by detergent cleaning. Roughen or degloss cleaned surfaces to ensure paint adhesion according to paint manufacturer's written instructions.
11	es to ensure paint achesion according to paint manufacturer's written instructions.
12 13	Surface Preparation for MPI DSD 1 Degree of Surface Degradation:
14	Surface Condition: Paint film cracked or broken but adhered.
15	
16	Paint Removal: Scrape by hand-tool cleaning methods to remove loose paint until only tightly ad-
17 18	hered paint remains.
19 20 21	Preparation for Painting: Wash surface by detergent cleaning; use other cleaning methods for small areas of bare substrate if required. Roughen, degloss, and sand the cleaned surfaces to ensure paint adhesion and a smooth finish according to paint manufacturer's written instructions.
22	action and a smooth family according to paint managed the without more actions.
23 24	Surface Preparation for MPI DSD 2 Degree of Surface Degradation:
25 26	Surface Condition: Paint film loose, flaking, or peeling.
27 28	Paint Removal: Remove loose, flaking, or peeling paint film by hand-tool
29	Preparation for Painting: Wash surface by detergent cleaning. Use other cleaning methods for
30	small areas of bare substrate if required. Sand surfaces to smooth remaining paint film edges. Pre-
31	pare bare cleaned surface to be painted according to paint manufacturer's written instructions for
32	substrate construction materials.
33	substrate construction materials.
33	PAINT SCHEDULE AND APPLICATION
35	See Section 09 91 00
36	See Section 09 91 00
30 37	
38	END OF SECTION
20	

KONTEXT Project No. 1428 Yahara Hills Facility Improvements- Window Replacement 09 01 90 - 4

1 2	SECTION 09 29 00 GYPSUM BOARD
3	G11 SUM BOARD
4	PART 1 - GENERAL
5	CCORE
6	SCOPE Include all materials and labour complete and incidentals for the completion of the following
7 8	Include all materials and labor, services and incidentals for the completion of the following
9	scope of work:
10	PART 1 - GENERAL
11	SCOPE
12	RELATED WORK
13	SECTION REQUIREMENTS
14	SECTION TE CONTINUE (OR ANY METERS)
15	PART 2 - PRODUCTS
16	PERFORMANCE REQUIREMENTS
17	PANEL PRODUCTS
18	ACCESSORIES
19	
20	PART 3 - EXECUTION
21	INSTALLATION
22 23	
23	RELATED WORK
24 25	Applicable provisions of Division 1 shall govern this section.
25	
26	
27	PART 2 - PRODUCTS
28	
29	PERFORMANCE REQUIREMENTS
30	Fire-Resistance-Rated Assemblies: Provide materials and construction identical to those tested
31	in assemblies per ASTM E 119 by an independent testing and inspecting agency acceptable to
32	authorities having jurisdiction.
33	
34	STC-Rated Assemblies: Provide materials and construction identical to those tested in
35	assemblies per ASTM E 90 and classified per ASTM E 413 by a qualified independent testing
36	and inspecting agency.
37	DANIEL DEODLIGIES
38	PANEL PRODUCTS Describe in maximum lengths available to minimize and to and buttining
39 40	Provide in maximum lengths available to minimize end-to-end butt joints.
40 41	Interior Gypsum Board: ASTM C 36/C 36M or ASTM C 1396/C 1396M, in thickness
41 42	indicated, with manufacturer's standard edges.
42 43	ACCESSORIES
43 44	Trim Accessories: ASTM C 1047, formed from galvanized or aluminum-coated steel sheet,
14 45	rolled zinc, plastic, or paper-faced galvanized-steel sheet. For exterior trim, use accessories
+3 46	formed from hot-dip galvanized-steel sheet, plastic, or rolled zinc.
+0 4 <i>7</i>	tornica from not-dip garvanized-steer sheet, plastic, or rolled zinc.

1	Provide cornerbead at outside corners unless otherwise indicated.
2 3	Provide LC-bead (J-bead) at exposed panel edges.
4	
5	Provide control joints where indicated.
6	
7	Aluminum Accessories: Extruded-aluminum accessories indicated with manufacturer's
8	standard corrosion-resistant primer
9	
10	Joint-Treatment Materials: ASTM C 475/C 475M.
11	
12	Joint Tape: Paper unless otherwise recommended by panel manufacturer.
13	
14	Joint Compounds: Drying-type, ready-mixed, all-purpose compounds
15	
16	Acoustical Sealant for Exposed and Concealed Joints: Nonsag, paintable, nonstaining latex
17	sealant complying with ASTM C 834.
18	
19	DADE A TAXABONE
20	PART 3 - EXECUTION
21	TRICTUAL TATION
22	INSTALLATION
23	T 4 11 1 1 1 1 1 1 1 1 1 1 1 1 1 1 1 1 1
24	Install gypsum board to comply with ASTM C 840.
25	Tould a second and association Constitution of second at 1 and 1 D 11
26	Isolate gypsum board assemblies from abutting structural and masonry work. Provide
27	edge trim and acoustical sealant.
28	Circle I seem Footonius Matheder Footon semenus una de te semente suith
29	Single-Layer Fastening Methods: Fasten gypsum panels to supports with screws.
30	Einighing Commun Board, ASTM C 940
31	Finishing Gypsum Board: ASTM C 840.
32	IIulan athematica indicated annuity I and 4 Coich. Each of term and annula annual Cont
33	Unless otherwise indicated, provide Level 4 finish: Embed tape and apply separate first,
34	fill, and finish coats of joint compound to tape, fasteners, and trim flanges.
35	
36	END OF SECTION
37	END OF SECTION
38	

1 2	SECTION 09 65 13 RESILIENT BASE AND ACCESSORIES
3 4	PART 1 - GENERAL
5	
6	SCOPE
7	Include all materials and labor, services and incidentals for the completion of the following
8	scope of work:
9	DADT 1 CENEDAL
10 11	PART 1 - GENERAL SCOPE
12	RELATED WORK
13	SECTION REQUIREMENTS
14	SECTION REQUIREMENTS
15	PART 2 - PRODUCTS
16	RESILIENT BASE
17	INSTALLATION ACCESSORIES
1 8	
19	PART 3 - EXECUTION
20	INSTALLATION
21	
22 23	RELATED WORK
23	Applicable provisions of Division 1 shall govern this section.
24	CECTION DECLIDEMENTS
25 26	SECTION REQUIREMENTS
26 27	Submittals: Product Data and Samples.
27 28	Extra Materials: Deliver to Owner at least 4 linear feet (linear m) of each type and color of
29	resilient wall base installed.
30	resment wan base instance.
31	PART 2 - PRODUCTS
32	
33	RESILIENT BASE
34	
35	Products:
36	Basis of Design: Johnsonite traditional wall base.
37	
38	Color and Pattern: As selected by Owner from manufacture's standard colors.
39	
40	ASTM F 1861, Type TP (rubber, thermoplastic)
41	Company (Manufacture Mada 1), I (m.11.1)
42 43	Group (Manufacturing Method): I (solid)
44	Style: Cove (base with toe)
45	Style. Cove (base with toe)
46	Minimum Thickness: 0.125 inch (3.2 mm)
47	
48	Height: 4 inches (102 mm).

1	
2	Lengths: Coils in manufacturer's standard lengths
3	
4	Outside Corners: Preformed.
5	
6	Inside Corners: Job formed
7	
8	Finish: Satin
9	
10	INSTALLATION ACCESSORIES
11	Trowelable Leveling and Patching Compounds: Latex-modified, portland cement- or blended
12	hydraulic cement-based formulation provided or approved by flooring manufacturer for
13	applications indicated.
14	
15	Adhesives: Water-resistant type recommended by manufacturer to suit products and substrate
16	conditions. Maximum V.O.C. 50 g/l.
17	
18	Metal Edge Strips: Extruded aluminum with mill finish of width shown, of height required to
19	protect exposed edges of tiles, and in maximum available lengths to minimize running joints.
20	
21	
22	PART 3 - EXECUTION
23	INSTALLATION
24	Prepare concrete substrates according to ASTM F 710. Verify that substrates are dry and free
25	of curing compounds, sealers, and hardeners.
26	<i>2</i>
27	Adhesively install resilient wall base and accessories.
28	
29	Install wall base in maximum lengths possible. Apply to walls, columns, pilasters, casework,
30	and other permanent fixtures in rooms or areas where base is required.
31	and other permanent intented at tooms of areas where outs to require
32	Install reducer strips at edges of floor coverings that would otherwise be exposed.
33	mount readest surps at eages of most construings that mount office to exposed,
34	
35	
36	END OF SECTION
50	END OF SECTION

1 2 3	SECTION 09 65 19 RESILIENT TILE FLOORING
4	PART 1 - GENERAL
5 6	SCOPE
7 8	Include all materials and labor, services and incidentals for the completion of the following scope of work: Resilient Tile Flooring
9 10	PART 1 - GENERAL
11	SCOPE
12	RELATED WORK
12 13 14	SECTION REQUIREMENTS
15	PART 2 - PRODUCTS
16	RUBBER FLOOR TILE
17	INSTALLATION ACCESSORIES
18	
19	PART 3 - EXECUTION
20	INSTALLATION
21	
22	RELATED WORK
22 23 24	Applicable provisions of Division 1 shall govern this section.
24 25	SECTION REQUIREMENTS
26 27	Submittals: Product Data and Samples.
28 29 30	Extra Materials: Deliver to Owner one box for every 50 boxes or fraction thereof, of each type and color of resilient floor tile installed.
31 32 33	PART 2 - PRODUCTS
32	RUBBER FLOOR TILE RFT
34	Products:
35	Basis of Design: Nora Systems norament 992 grams
36	Dasis of Design. Nota Systems notation 792 grains
37 38	Color and Pattern: Selected by Owner from manufacture's standard colors.
39 40	Tile Standard: ASTM F 1344, Class II-B, laminated rubber tile, mottled wear layer.
41 42	Fire-Test Response: Critical radiant flux classification of Class I, not less than 0.45 W/sq. cm per ASTM E 648.
13 14 15	Hardness: Not less than 70 as required by ASTM F 1344, measured using Shore, Type A durometer per ASTM D 2240.
16 17	Wearing Surface: Textured.
18 19	Thickness: 9 mm

1	
2	Size: 24 by 24 inches (609.6 by 609.6 mm)
3	
4	INSTALLATION ACCESSORIES
5	Trowelable Leveling and Patching Compounds: Latex-modified, portland cement- or blended
6	hydraulic cement-based formulation provided or approved by flooring manufacturer for
7	applications indicated.
8	approactions indicated.
9	Adhesives: Water-resistant type recommended by manufacturer to suit resilient products and
10	substrate conditions indicated.
11	substrate conditions indicated.
12	PART 3 - EXECUTION
	FARI 5 - EAECUTION
13	
14	INSTALLATION
15	Prepare concrete substrates according to ASTM F 710. Verify that substrates are dry and free
16	of curing compounds, sealers, and hardeners.
17	
18	Lay out tiles so tile widths at opposite edges of room are equal and are at least one-half of a tile.
19	
20	Match tiles for color and pattern by selecting tiles from cartons in same sequence as
21	manufactured and packaged. Lay tiles with grain running in one direction.
22	
23	
24	END OF SECTION

1 2	SECTION 09 91 00 PAINTING
3 4	PART 1 - GENERAL
5	
6	SCOPE
7	Include all materials and labor, services and incidentals for the completion of the following
8	scope of work: Refinishing existing doors and frames, and painting new doors and frames.
9	
10	PART 1 - GENERAL
11	SCOPE
12	RELATED WORK
13	QUALITY ASSURANCE
14	SECTION REQUIREMENTS
15	
16	PART 2 - PRODUCTS
17	PAINT
18	
19	PART 3 - REHABILITATION OF PAINTS
20	PREPARATION (NEW MATERIALS)
21	APPLICATION
22	EXTERIOR PAINT APPLICATION SCHEDULE
23	INTERIOR PAINT APPLICATION SCHEDULE
24	
25	RELATED WORK
26	Applicable provisions of Division 1 shall govern this section.
27	
28	Section: 09 01 90 Maintenance of Painting and Coating
29	
30	QUALITY ASSURANCE
31	Manufacturer shall warrant product against material defects for a period of ten (10) years.
32	
33	SECTION REQUIREMENTS
34	Submittals:
35	
36	Product Data. Include printout of MPI's "MPI Approved Products List" with product
37	highlighted.
38	
39	Extra Materials: Deliver to Owner an additional 5%, but not less than 1 gal. of each color and
40	type of finish coat paint used on Project, in containers, properly labeled and sealed.
41	
42	PART 2 - PRODUCTS
43	D A TOWN
44	PAINT
45	Products:
46	ICI D
47	ICI Devoe
48 49	Sherwin Williams Co
44	SHEWIH WHIRE VO

1	
2	Hallman Lindsay
3	
4	Benjamin Moore Paints
5	
6	Mautz
7	MDI Ct., d., d., D.,
8	MPI Standards: Provide materials that comply with MPI standards indicated and listed in its
9	"MPI Approved Products List."
10 11	Material Compatibility: Provide materials that are compatible with one another and with
12	substrates.
13	Substrates.
14	For each coat in a paint system, provide products recommended in writing by
15	manufacturers of topcoat for use in paint system and on substrate indicated.
16	manatavarers of topoda for all in paint system and on substate material.
17	Colors: As selected by Owner for Manufacturers' standards.
18	Colors, I'm selected by Children for Managastalers Standards
19	
20	PART 3 - EXECUTION
21	
21 22 23 24 25 26	REHABILITATION OF PAINTS
23	For surfaces with paints to be rehabilitated, see Section 09 01 90 for cleaning, preparation and
24	substrate repairs.
25	
26	PREPARATION (NEW MATERIALS)
27 2 8	Comply with recommendation in MPI's "MPI Architectural Painting Specification Manual"
28	applicable to substrates indicated.
29	
30	Remove hardware and similar items that are not to be painted. Mask items that cannot be
31	removed. Reinstall items in each area after painting is complete.
32	
33	Clean and prepare surfaces in an area before beginning painting in that area. Schedule painting
34	so cleaning operations will not damage newly painted surface.
35	A DOMESTIC A MINISTER OF THE STATE OF THE ST
36	APPLICATION
37	Comply with recommendations in MPI's "MPI Architectural Painting Specification Manual"
38	applicable to substrates indicated.
39	Point and a second
40	Paint exposed surfaces, new and existing, unless otherwise indicated.
41	A make mainta according to manufacturous verittan instructions
42 - 43	Apply paints according to manufacturer's written instructions.
	Use brushes only for exterior painting and where the use of other applicators is not
44 45	practical.
46	practical.
47	Apply paints to produce surface films without cloudiness, spotting, holidays, laps, brush marks,
48	roller tracking, runs, sags, ropiness, or other surface imperfections. Cut in sharp lines and color
49	breaks

1	
2	If undercoats or other conditions show through topcoat, apply additional coats until cured
3	film has a uniform paint finish, color, and appearance.
4	
5	EXTERIOR PAINT APPLICATION SCHEDULE
6	Dressed Lumber: Including architectural wood work
7	
8 9	Solid-Color Latex Stain: Two coats: MPI EXT 6.3K.
10	High Performance Coating for Galvanized hollow metal frames:
	gar terretained comming and our managed monor, mount managed
11	Semigloss Water-Based, Light-Industrial Coating System: Two coat(s) over factory
12	primer: MPI EXT 5.3G.
13	
14	INTERIOR PAINT APPLICATION SCHEDULE
15	Transparent Finish -Architectural oak woodwork: Satin Polyurethane: Two coats over stain:
16	MPI INT 6.3E.
17	
18	Dressed Lumber: Including architectural wood work
19	
20	Solid-Color Latex Stain: Two coats: MPI EXT 6.3K.
21	
22	Gypsum Board
23	Eggshellsave
24 25	Latex: Two coats over primer/sealer: MPI INT 9.2A.
25	
26	
27	END OF SECTION

Page Left Blank Intentionally

1 2	SECTION 26 05 00 COMMON WORK RESULTS FOR ELECTRICAL
3 4	SCOPE
5	Include all materials and labor, services and incidentals for the completion of the following
6	scope of work:
7	seepe oz nom.
8	PART 1 - GENERAL
9	SCOPE
10	SECTION REQUIREMENTS
11	RELATED WORK
12	
13	PART 2 - PRODUCTS
14	CONDUCTORS AND CABLES
15	GROUNDING MATERIALS
16	ELECTRICAL IDENTIFICATION MATERIALS
17	SUPPORT AND ANCHORAGE COMPONENTS SUFFYES FOR BACEWAYS AND CARLES
18 19	SLEEVES FOR RACEWAYS AND CABLES
20	PART 3 - EXECUTION
21	GENERAL ELECTRICAL EQUIPMENT INSTALLATION REQUIREMENTS
22	RACEWAY AND CABLE INSTALLATION
23	WIRING METHODS
24	GROUNDING
25	IDENTIFICATION
26	INSTALLATION OF HANGERS AND SUPPORTS
27	SLEEVE AND SLEEVE SEALS INSTALLATION
28	
29	RELATED WORK
30	Applicable provisions of Division 1 shall govern this section.
31 32	SECTION REQUIREMENTS
33	Electrical Commonants Devices and Accessories, Listed and labeled as defined in NEDA 70
34 35	Electrical Components, Devices, and Accessories: Listed and labeled as defined in NFPA 70, by a qualified testing agency, and marked for intended location and application.
36 37	Comply with NFPA 70.
3 <i>1</i>	Comply with NFA 70.
39	
40	PART 2 – PRODUCTS
41	
42	CONDUCTORS AND CABLES
43	Conductors:
44	
45	Conductors, No. 10 AWG and Smaller: Solid or stranded copper.
46	
47	Conductors, Larger Than No. 10 AWG: Stranded copper.
48	
49	Insulation: Thermoplastic, rated at 75 deg C minimum.

48 49

1 2 3	SUPPORT AND ANCHORAGE COMPONENTS Steel Slotted Support Systems: Comply with MFMA-4, factory-fabricated components for field assembly, and provide finish suitable for the environment in which installed.
4 5	Channel Dimensions: Selected for structural loading and applicable seismic forces.
6	
7 8	Raceway and Cable Supports: As described in NECA 1.
9 10	Conduit and Cable Support Devices: Steel and malleable-iron hangers, clamps, and fittings.
11 12	Support for Conductors in Vertical Conduit: Factory-fabricated assembly consisting of threaded malleable-iron body and insulating wedging.
13 14 15	Structural Steel for Fabricated Supports and Restraints: ASTM A 36/A 36M, steel plates, shapes, and bars; black and galvanized.
16 17 18	Mounting, Anchoring, and Attachment Components:
19 20	Powder-Actuated Fasteners: Threaded-steel stud.
21 22 23	Mechanical-Expansion Anchors: Insert-wedge-type, zinc-coated steel, for use in hardened portland cement concrete.
24 25 26	Concrete Inserts: Steel or malleable-iron, slotted-support-system units similar to MSS Type 18; complying with MFMA-3 or MSS SP-58.
27 28	Clamps for Attachment to Steel Structural Elements: MSS SP-58, type suitable for attached structural element.
29 30 31	Through Bolts: Structural type, hex head, high strength; complying with ASTM A 325.
32 33	Toggle Bolts: All-steel springhead type.
34 35	Hanger Rods: Threaded steel.
36 37 38	SLEEVES FOR RACEWAYS AND CABLES Steel Pipe Sleeves: ASTM A 53/A 53M, Type E, Grade B, Schedule 40, galvanized steel, plain ends.
39	PART 3 - EXECUTION
40 41 42 43 44	GENERAL ELECTRICAL EQUIPMENT INSTALLATION REQUIREMENTS Install electrical equipment to allow maximum possible headroom unless specific mounting heights that reduce headroom are indicated.
45 46 47	Install electrical equipment to provide for ease of disconnecting the equipment with minimum interference to other installations.
48 49	Install electrical equipment to allow right of way for piping and conduit installed at required slope.

1	
2	Install electrical equipment to ensure that connecting raceways, cables, wireways, cable trays, and
3	busways are clear of obstructions and of the working and access space of other equipment.
4	
5	Install required supporting devices and set sleeves in cast-in-place concrete, masonry walls, and
6	other structural components as they are constructed.
7	
8	Coordinate location of access panels and doors for electrical items that are behind finished sur-
9	faces or otherwise concealed.
10	
11	Install sleeve and sleeve seals of type and number required for sealing electrical service penetra-
12	tions of exterior walls.
13	
14	Comply with NECA 1.
15	
16	RACEWAY AND CABLE INSTALLATION
17	Outdoor Raceways Applications:
18	
19	Exposed or Concealed: IMC. EMT where allowed by NEC.
20	
21	Underground, Single Run: IMC
22	•
23	Boxes and Enclosures: Metallic, NEMA 250, Type 3R or Type 4.
24	
25	Indoor Raceways Applications:
26	Exposed or Concealed: EMT.
27	
28	Connection to Vibrating Equipment: FMC; in wet or damp locations, use LFMC.
29	
30	Damp or Wet Locations: IMC.
31	D 1E 1 N 1 1 NEW A 250 E 1 1 1 1 1 1 1 1
32	Boxes and Enclosures: Metallic, NEMA 250, Type 1, unless otherwise indicated.
33	
34	Conceal raceways and cables, unless otherwise indicated, within finished walls, ceilings, and
35	floors.
36 37	Install null veiros in amnte recovers
38	Install pull wires in empty raceways.
39	WIRING METHODS
	Exposed Feeders, Branch Circuits, and Class 1 Control Circuits, Including in Crawlspaces:
40 41	, , , , , , , , , , , , , , , , , , , ,
41 42	Type THHN-THWN, single conductors in raceway
43	Feeders and Branch Circuits Concealed in Ceilings, Walls, Partitions, and Crawlspaces:
43 44	Type THHN-THWN, single conductors in raceway
44 45	Type TTHEN-TITWIN, Single conductors in faceway
43 46	Class 2 Control Circuits: Type THHN-THWN, in raceway
40 47	Class 2 Control Circuits. Type TTMMY-TTTWIN, III faceway
48	GROUNDING
40 49	Pipe and Equipment Grounding Conductor Terminations: Bolted.

1	
1 2 3	Underground Connections: Welded.
4 5	Connections to Structural Steel: Bolted.
6 7 8 9	Install grounding conductors routed along shortest and straightest paths possible unless otherwise indicated or required by Code. Avoid obstructing access or placing conductors where they may be subjected to strain, impact, or damage.
10 11	Make connections without exposing steel or damaging coating if any.
12 13 14	Install bonding straps and jumpers in locations accessible for inspection and-maintenance, except where routed through short lengths of conduit.
	IDENTIFICATION
5	IDENTIFICATION
6	Accessible Raceways and Cables of Auxiliary Systems: Identify the following systems with color-
7	coded, self-adhesive color coding tape-in bands:
8	Fire-Alarm System: Red.
9	
20	Security System: Blue and yellow.
21	
21 22 23	Telecommunication System: Green and yellow.
23	THE ALL AND OF THE MOTION OF THE PROPERTY OF T
24 25 26	INSTALLATION OF HANGERS AND SUPPORTS Fasten hangers and supports securely in place, with provisions for thermal and structural movement. Install with concealed fasteners unless otherwise indicated.
27	
28 29	Separate dissimilar metals and metal products from contact with wood or cementitious materials, by painting each metal surface in area of contact with a bituminous coating or by other permanent separation.
30 31 32 33	Mounting and Anchorage of Surface-Mounted Equipment and Components: Anchor and fasten electrical items and their supports to building structural elements by the following methods, unless otherwise indicated or required by Code:
34 35	To Wood: Fasten with lag screws or through bolts.
36 37	To New Concrete: Bolt to concrete inserts.
88 89	To Masonry: Approved toggle-type bolts on hollow masonry units and expansion anchor fasteners on solid masonry units.
10	
11 12	To Existing Concrete: Expansion anchor fasteners.
13 14	To Steel: Welded threaded studs complying with AWS D1.1/D1.1M, with lock washers and nuts
15 16	To Light Steel: Sheet metal screws.
17 18	Drill holes for expansion anchors in concrete at locations and to depths that avoid reinforcing bars.
-	

49

1	SLEEVE AND SLEEVE-SEALS INSTALLATION
2	Cut sleeves to length for mounting flush with both wall surfaces.
3	
4	Extend sleeves installed in floors 2 inches (50 mm) above finished floor level.
5	
6	Size pipe sleeves to provide 1/4-inch (6.4-mm) annular clear space between sleeve and cable unless
7	sleeve seal is to be installed.
8	
. 9	Seal space outside of sleeves with grout for penetrations of concrete and masonry and with approved join
10	compound for gypsum board assemblies.
11	
12	Interior Penetrations of Non-Fire-Rated Walls and Floors: Seal annular space between sleeve and cable,
13	using joint sealant appropriate for size, depth, and location of joint.
14	
15	Aboveground Exterior-Wall Penetrations: Seal penetrations using sleeves and mechanical sleeve seals.
16	Size sleeves to allow for 1-inch (25-mm) annular clear space between pipe and sleeve for installing me-
17	chanical sleeve seals.
18	
19	END OF SECTION



February 16, 2015

Department of Public Works

Engineering Division

Robert F. Phillips, P.E., City Engineer

City-County Building, Room 115
210 Martin Luther King, Jr. Boulevard
Madison, Wisconsin 53703
Phone: (608) 266-4751
Fax: (608) 264-9275
engineering@cityofmadison.com
www.cityofmadison.com/engineering

Assistant City Engineer Michael R. Dailey, P.E.

> Principal Engineer 2 Gregory T. Fries, P.E.

Principal Engineer 1

Christina M. Bachmann, P.E. Eric L. Dundee, P.E. John S. Fahrney, P.E.

Christopher J. Petykowski, P.E. Facilities & Sustainability

Jeanne E. Hoffman, Manager

Operations Manager Kathleen M. Cryan

Mapping Section Manager Eric T. Pederson, P.S.

> Financial Manager Steven B. Danner-Rivers

NOTICE OF ADDENDUM ADDENDUM NO. 1

CONTRACT NO. 7459, PROJECT NO. 53W1772, MUNIS NO. 107814 YAHARA HILLS FACILITY IMPROVEMENTS-WINDOW REPLACEMENT

Revise and amend the contract document(s) for the above project as stated in this addendum, otherwise, the original document shall remain in effect.

Item 1:

Change the bid submission date from February 20, 2015 (1:00 P.M.) to March 6, 2015 (1:00 P.M.) The bids shall be opened at 1:30 P.M. on March 6, 2015. Sealants for the windows and exterior building envelope were tested for asbestos and these samples were found positive, requiring a change in the scope of the window replacement work. Addendum #2 shall be issued on Friday February 20, 2015 to clarify these changes.

Item #2:

The thickness of the glazing units was brought into question with respect to it structural integrity and its ability to resist breakage. This shall also be addressed in Addendum #2

Item #3:

On page 2 of 25 of Division 01, SECTION 01 00 00- GENERAL REQUIREMENTS, Subsection 1.5 WORK BY THE OWNER AND OWNER FURNISHED EQUIPMENT. Paragraph B.:

Omit the sentence "The locations of this panel shall be in the electrical room on the east side of the basement." and replace it with "The location of this panel is centrally located on the north wall in the basement mechanical room. The Electrical contractor has the option to investigate and utilize open circuits in other existing panels within the basement area. See Attachment 1 for panel locations.

Item #4:

On page 19 of 25 of Division 01, SECTION 01 00 00- GENERAL REQUIREMENTS, Subsection 3.4 TEMPORARY CONSTRUCTION. Paragraph D-1.:

Add the sentence to the end of the paragraph "The contractor has the option to utilize the gas connection for the kitchen stove on the main level."

Item #5:

It was noted at the pre-bid walk thru meeting on 2/4/15, that ADT security sensor are embedded in the frame of the exterior doors. These sensors have been abandoned and are disconnected from the security 2/16/2015-7459 Addendum 1.doc

February 16, 2015 Page 2

system and do not need to be preserved for future use.

Item #6:

The downloadable forms in Section C only on Bid Express were found to be corrupt and have been replaced.

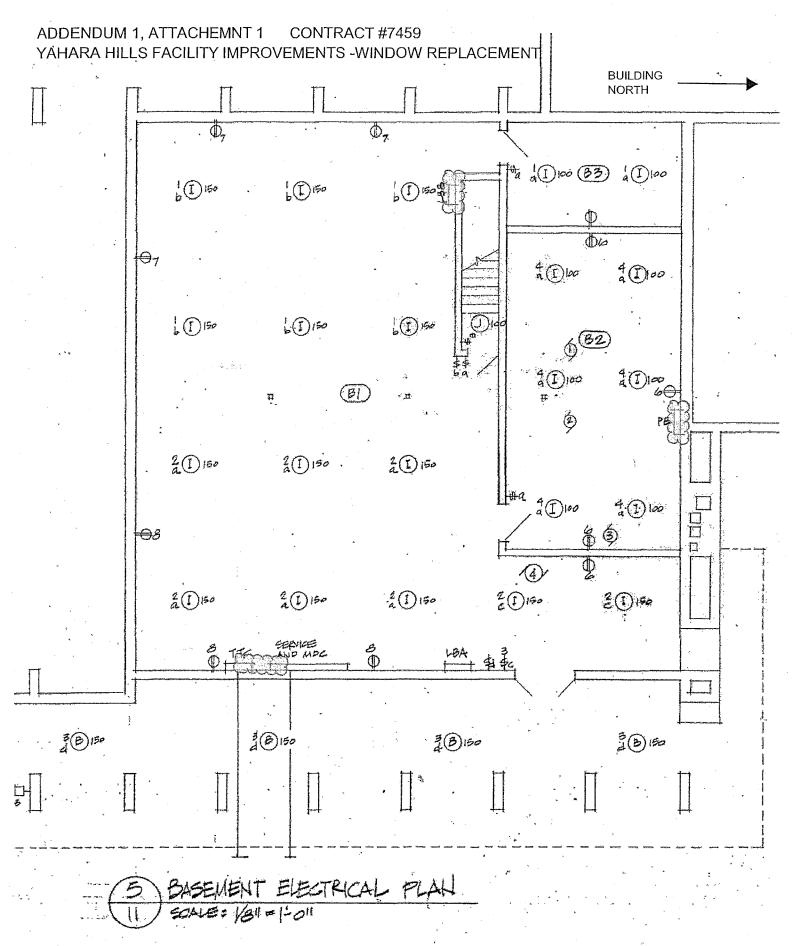
Please acknowledge this addendum on page E1 of the contract documents and/or in Section E: Bidder's Acknowledgement on Bid Express.

Electronic version of these documents can be found on the Bid Express web site at:

http://www.bidexpress.com

If you are unable to download plan revisions associated with the addendum, please contact the Engineering office at 608-266-4751 receive the material by another route.

Robert F. Phillips, P.E., City Engineer



LOCATION OF EXISTING ELECTRICAL PANELS IN BASEMENT AREA.

THIS DRAWING IS INTENDED TO SHOW THE LOCATION OF THE EXISTING PANELS ONLY. THIS IS THE ORIGINAL ELECTRICAL DRAWING FOR THE FACILITY AND DOES NOT REFLECT CHANGES OR MODIFICATION TO THE ELECTRICAL SYSTEM OR BUILDING.



Department of Public Works

Engineering Division

Robert F. Phillips, P.E., City Engineer

City-County Building, Room 115
210 Martin Luther King, Jr. Boulevard
Madison, Wisconsin 53703
Phone: (608) 266-4751
Fax: (608) 264-9275
engineering@cityofmadison.com
www.cityofmadison.com/engineering

Assistant City Engineer
Michael R. Dailey, P.E.

Principal Engineer 2 Gregory T. Fries, P.E.

Principal Engineer 1

Christina M. Bachmann, P.E. Eric L. Dundee, P.E.

John S. Fahrney, P.E. Christopher J. Petykowski, P.E.

Facilities & Sustainability
Jeanne E. Hoffman, Manager

Operations Manager Kathleen M. Cryan

Mapping Section Manager Eric T. Pederson, P.S.

> Financial Manager Steven B. Danner-Rivers

February 20, 2015

NOTICE OF ADDENDUM ADDENDUM NO. 2

CONTRACT NO. 7459, PROJECT NO. 53W1772, MUNIS NO. 107814 YAHARA HILLS FACILITY IMPROVEMENTS-WINDOW REPLACEMENT

Revise and amend the contract document(s) for the above project as stated in this addendum, otherwise, the original document shall remain in effect.

Item #1:

Page 2 of 25 of Division 01, SECTION 01 00 00- GENERAL REQUIREMENTS, Subsection 1.5 WORK BY THE OWNER AND OWNER FURNISHED EQUIPMENT. Paragraph A.: Omit paragraph A and replace with the following:

Bulk samples were collected by A&A Environmental, Inc., from the exterior window glazing and window/door frame caulking on February 5th, 2015, Samples 8 through 15 were reported to contain 2% asbestos. The caulking and glazing are in good condition, however, when disturbed will become friable.

- Door frame caulking.
- Window frame caulking on 25 windows.
- Window glazing on 25 windows.

Sample 16 was flexible brown window caulking applied over some of the caulking that reported positive of asbestos. See CEI Labs, Asbestos Analytical Report Dated 2/11/15 (Attachment Item #1). The contractor shall be responsible for the removal of the asbestos in this work area.

The contractor removing existing windows and door shall comply with Wisconsin Administrative Code Chapter Department of Health Services 159-Certification and Training Requirements for Asbestos Activities. Workers removing the existing windows on this project shall be full asbestos certified by Wisconsin DHS at a level of worker or supervisor (not exterior certified only). The Contractor shall also coordinate directly with any and all regulatory agencies having jurisdiction over the licensing, removal, permitting, inspection, and disposal of hazardous materials as described in these documents.

The Contractor shall coordinate directly with A&A Environmental for all contractual inspections associated with the execution of this contract. Inspections and approvals received from A&A Environmental does not preclude the contractor from obtaining required regulatory inspections.

It is the intent of this contract to remove all of the asbestos immediately surrounding the areas of the doors/windows/abandon ticket window as indicated on the plans. This includes the caulking between the brick work and the adjoining wood.

February 20, 2015 Page 2

Item #2:

Replace Section 02 41 00 SELECTIVE STRUCTURE DEMOLITION with 02 41 00 SELECTIVE STRUCTURE DEMOLITION-REVISION 1 (Attachment Item #2)

Item #3:

Add: Section 07 92 00 JOINT SEALANTS (Attachment Item #3).

Item #4:

Replace Section 08 80 00 GLAZING with Section 08 80 00 GLAZING- REVISION 01 (Attachment Item #4)

Item #5:

Changes to Section 09 91 00 PAINTING
Page 09 91 00-2 Line 6: Add: Diamond Vogel Paints

Item #6:

Replace DRAWING A100 with DRAWING A100R (Attachment Item #6)

Please acknowledge this addendum on page E1 of the contract documents and/or in Section E: Bidder's Acknowledgement on Bid Express.

Electronic version of these documents can be found on the Bid Express web site at:

http://www.bidexpress.com

If you are unable to download plan revisions associated with the addendum, please contact the Engineering office at 608-266-4751 receive the material by another route.

Robert F. Phillips, P.E., City Engineer



February 11, 2015

A & A Environmental N4381 US Highway 51 Poynette, WI 53955

CLIENT PROJECT:

6701 Hwy. 12/18; AA 3825

CEI LAB CODE:

A15-1594

Dear Customer:

Enclosed are asbestos analysis results for PLM Bulk samples received at our laboratory on February 10, 2015. The samples were analyzed for asbestos using polarizing light microscopy (PLM) per the EPA 600 Method.

Sample results containing >1% asbestos are considered asbestos-containing materials (ACMs) per EPA regulatory requirements. The detection limit for the EPA 600 Method is <1% asbestos by weight as determined by visual estimation.

Thank you for your business and we look forward to continuing good relations. If you have any questions, please feel free to call our office at 919-481-1413.

Kind Regards,

Tianbao Bai, Ph.D., CIH Laboratory Director





ASBESTOS ANALYTICAL REPORT By: Polarized Light Microscopy

Prepared for

A & A Environmental

CLIENT PROJECT: 6701 Hwy. 12/18; AA 3825

CEI LAB CODE: A15-1594

TEST METHOD: EPA 600 / R93 / 116 and EPA 600 / M4-82 / 020

REPORT DATE: 02/11/15

TOTAL SAMPLES ANALYZED: 9

SAMPLES >1% ASBESTOS: 8

TOTAL LAYERS ANALYZED: 9

TEL: 866-481-1412

www.ceilabs.com



Asbestos Report Summary By: POLARIZING LIGHT MICROSCOPY

PROJECT: 6701 Hwy. 12/18; AA 3825

CEI LAB CODE: A15-1594

METHOD: EPA 600 / R93 / 116 and EPA 600 / M4-82 / 020

Client ID.	Layer Lab ID	Color	Sample Description	ASBESTOS %
08	A1913636	Black	Window Caulking	Ghiysoille 2%
09	A1913637	White	Window Glazing	Chrysotile 2%
10	A1913638	Black	Window Caulking	Chrysofile 2%
11 -	A1913639	Brown	Window Glazing	Chrysofile 2%
12	A1913640	Black	Window Caulking	Chrysotile 2%
13	A1913641	White	Window Glazing	Chrysotile 2%
14	A1913642	Black	Window Caulking	GITYSOTIE 29/8
15	A1913643	Brown	Window Glazing	Chrysotile 2%
16	A1913644	Brown	Window Caulking	None Detected



ASBESTOS BULK ANALYSIS

By: POLARIZING LIGHT MICROSCOPY

Client: A & A Environmental

N4381 US Highway 51 Poynette, WI 53955 CEI Lab Code: A15-1594

Date Received: 02-10-15 Date Analyzed: 02-11-15

Date Reported: 02-11-15

Project: 6701 Hwy. 12/18; AA 3825

ASBESTOS BULK PLM, EPA 600 METHOD

Client ID Lab ID	Lab Description	Lab Attributes		N-ASBESTOS TOUS		NENTS Fibrous		ASBESTOS %
08 A1913636	Window Caulking	Homogeneous Black Fibrous Bound			60% 30% 8%	Binder Calc Carb Paint	-	2% Chrysotile
09 A1913637	Window Glazing	Homogeneous White Fibrous Loose	3%	Cellulose	70% 25%	Calc Carb Binder		2% Gurysotile
10 A1913638	Window Caulking	Homogeneous Black Fibrous Bound			60% 30% 8%	Binder Calc Carb Paint		2% Chrysotile
11 A1913639	Window Glazing	Homogeneous Brown Fibrous Bound			60% 38%	Binder Calc Carb		2% Chrysotile
12 A1913640	Window Caulking	Homogeneous Black Fibrous Bound			60% 30% 8%	Binder Calc Carb Paint		2% Chrysotile
13 A1913641	Window Glazing	Homogeneous White Fibrous Loose	3%	Cellulose	70% 25%	Calc Carb Binder	-	2% Chrysotile
14 A1913642	Window Caulking	Homogeneous Black Fibrous Bound			60% 30% 8%	Binder Calc Carb Paint		2% Chrysotile



ASBESTOS BULK ANALYSIS

By: POLARIZING LIGHT MICROSCOPY

Client: A & A Environmental

N4381 US Highway 51 Poynette, WI 53955 CEI Lab Code: A15-1594

Date Received: 02-10-15 Date Analyzed: 02-11-15

Date Reported: 02-11-15

Project: 6701 Hwy. 12/18; AA 3825

ASBESTOS BULK PLM, EPA 600 METHOD

Glient ID Lab ID	Lab Description	Lab Attributes		N-ASBESTOS rous		NENTS Tibrous	ASBESTOS %
15	Window Glazing	Homogeneous			60%	Binder	2% Chrysofile
A1913643		Brown			38%	Calc Carb	
		Fibrous					
		Bound					
16	Window Caulking	Homogeneous	5%	Cellulose	70%	Binder	None Detected
A1913644		Brown			25%	Calc Carb	
		Fibrous					
		Bound				*	



LEGEND:

Non-Anth

= Non-Asbestiform Anthophyllite

Non-Trem

= Non-Asbestiform Tremolite

Calc Carb

= Calcium Carbonate

METHOD: EPA 600 / R93 / 116 and EPA 600 / M4-82 / 020

LIMIT OF DETECTION: <1% by visual estimation

REGULATORY LIMIT: >1% by weight

Due to the limitations of the EPA 600 method, nonfriable organically bound materials (NOBs) such as vinyl floor tiles can be difficult to analyze via polarized light microscopy (PLM). EPA recommends that all NOBs analyzed by PLM, and found not to contain asbestos, be further analyzed by Transmission Electron Microscopy (TEM). Please note that PLM analysis of dust and soil samples for asbestos is not covered under NVLAP accreditation.

This report relates only to the samples tested or analyzed and may not be reproduced, except in full, without written approval by CEI Labs, Inc. CEI Labs makes no warranty representation regarding the accuracy of client submitted information in preparing and presenting analytical results. Interpretation of the analytical results is the sole responsibility of the client. This report may not be used by the client to claim product endorsement by NVLAP or any other agency of the U.S. Government.

ANALYST:

Sarah Talley

APPROVED BY

Tianbao Bai, Ph.D., CIH Laboratory Director

MALVA

NVLAP Lab Code 101768-0

7459-ADDENDUM 2 ATTACHMENT ITEM #2

1	SECTION 02 41 19	
2	SELECTIVE STRUCTURE DEMOLITION -REVISION 1	
3	DADT 1 CENEDAI	
4	PART 1 - GENERAL	
5	SCOPE	
6 7		~
8	Include all materials and labor, services and incidentals for the completion of the following	g
9	scope of work: Glass and Select carpentry.	
10	PART 1 - GENERAL	
11	SCOPE	
12	SECTION REQUIREMENTS	
13	RELATED WORK	
14	KELATED WORK	
15	PART 2 - PRODUCTS (Not Applicable)	
16	1 ART 2 - 1 RODOCTS (Not Applicable)	,
17	PART 3 - EXECUTION	
18	DEMOLITION	
19	DEMOCITION	
20	RELATED WORK	
21	Applicable provisions of Division 1 shall govern this section.	
22	Applicable provisions of Division I shall govern this section.	
23	SECTION REQUIREMENTS	
24	SECTION REQUIREMENTS	
25	Comply with EPA regulations and hauling and disposal regulations of authorities having	
26	jurisdiction. Comply with ANSI A10.6 and NFPA 241.	
27	jurisdiction. Compry with Attornation and 1411/12-11.	
28	Predemolition Photographs: Show existing conditions of adjoining construction and site	
29	improvements, including finish surfaces. Submit before Work begins.	
30	improvements, including limish surfaces. Submit before work begins.	
31	Owner will occupy portions of building immediately adjacent to selective demolition area	
32	Conduct selective demolition so Owner's operations will not be disrupted.	•
33	Conduct selective demonstron so owner is operations with not occurs appear.	
34		
35		
36	PART 2 - PRODUCTS (Not Applicable)	
37	Tittl' Titobools (not rippicable)	
38	PART 3 - EXECUTION	
39 .		
40	DEMOLITION	
41		
42	Requirements for Building Reuse:	
43	Maintain existing building structure (including structural floor and roof decking) ar	ıd
44	envelope (exterior skin and framing, excluding window assemblies and nonstructure	
45	roofing material) not indicated to be demolished; do not demolish such existing	~
46	construction beyond indicated limits.	
47		
48	Maintain existing interior nonstructural elements (interior walls, doors, floor cover-	กอร
49	and ceiling systems) not indicated to be demolished; do not demolish such existing	.150,
50	construction beyond indicated limits.	

KONTEXT Project No. 1428 Yahara Hills Facility Improvements- Window Replacement 02 41 19 - 1

Maintain services/systems indicated to remain and protect them against damage during selective demolition operations. Before proceeding with demolition, provide temporary services/systems that bypass area of selective demolition and that maintain continuity of services/systems to other parts of the building.

Locate, identify, shut off, disconnect, and seal or cap off indicated utility services and mechanical/electrical systems serving areas to be selectively demolished.

Provide temporary barricades and other protection required to prevent injury to people and damage to adjacent buildings and facilities to remain.

Provide and maintain shoring, bracing, and structural supports as required to preserve stability and prevent movement, settlement, or collapse of construction and finishes to remain, and to prevent unexpected or uncontrolled movement or collapse of construction being demolished. Provide temporary weather protection to prevent water leakage and damage to structure and interior areas.

Protect walls, ceilings, floors, and other existing finish work that are to remain. Erect and maintain dustproof partitions. Cover and protect furniture, furnishings, and equipment that have not been removed.

Neatly cut openings and holes plumb, square, and true to dimensions required. Use cutting methods least likely to damage construction to remain or adjoining construction. Promptly remove demolition waste materials from Project site and legally dispose of them. Do not burn demolished materials.

Clean adjacent structures and improvements of dust, dirt, and debris caused by demolition operations. Return adjacent areas to condition existing before demolition operations began.

END OF SECTION

7459-ADDENDUM 2 ATTACHMENT ITEM #3

1 2	SECTION 07 92 00 JOINT SEALANTS
3 4	PART 1 - GENERAL
5	CCOPT
6	SCOPE
7 8	Include all materials and labor, services and incidentals for the completion of the following scope of work: Sealants between disparate materials in project area.
9	scope of work. Seafains between disparate materials in project area.
10	PART 1 - GENERAL
11	SCOPE
12	RELATED WORK
13	SECTION REQUIREMENTS
14	
15	PART 2 - PRODUCTS
16	JOINT SEALANTS
17	MISCELLANEOUS MATERIALS
18	
19	PART 3 - EXECUTION
20	PREPARATION
21	INSTALLATION
22	
23	RELATED WORK
24	Applicable provisions of Division 1 shall govern this section
25 26	CECTION DECITIDEMENTS
26 27	SECTION REQUIREMENTS Submittals: Product Data and color Samples.
28·	Submittais. Froduct Data and Color Samples.
28 29	Environmental Limitations: Do not proceed with installation of joint sealants when ambient
30	and substrate temperature conditions are outside limits permitted by joint-sealant manufacturer
31	or are below 40 deg F (4.4 deg C).
32	
33	
34	PART 2 – PRODUCTS
35	
36	JOINT SEALANTS
37 -	Compatibility: Provide joint sealants, joint fillers, and other related materials that are
38	compatible with one another and with joint substrates under service and application conditions.
39	
40	Sealant for General Exterior Use Where Another Type Is Not Specified:
41	
42	Single-component, polyurethane hybrid sealant, ASTM C 920, Type S; Grade NS; Class 25;
43	for Use NT.
44 45	Scalant for Interior Hea at Berimeters of Deer and Window Enemals
45 46	Sealant for Interior Use at Perimeters of Door and Window Frames:
40 47	Acrylic latex or siliconized acrylic latex, ASTM C 834, Type OP, Grade NF
寸 /	Activite lates of siliconized activite lates, ASTIVI C 654, Type Or, Otalic IVI

Sealant for Interior use between brick and drywall or wood trim:

Pre-compressed, self expanding joint seal.

Sealant for Bedding Thresholds: Butyl Sealant

MISCELLANEOUS MATERIALS

Provide sealant backings of material that are nonstaining; are compatible with joint substrates, sealants, primers, and other joint fillers; and are approved for applications indicated by sealant manufacturer based on field experience and laboratory testing.

Cylindrical Sealant Backings: ASTM C 1330, of size and density to control sealant depth and otherwise contribute to producing optimum sealant performance.

Bond-Breaker Tape: Polyethylene tape or other plastic tape recommended by sealant manufacturer for preventing sealant from adhering to rigid, inflexible joint-filler materials or joint surfaces at back of joint. Provide self-adhesive tape where applicable.

Primer: Material recommended by joint-sealant manufacturer where required for adhesion of sealant to joint substrates indicated, as determined from preconstruction joint-sealant-substrate tests and field tests.

PART 3 - EXECUTION

PREPARATION

Remove all existing sealant by cutting, scraping or grinding. See General Requirements 2.3 Hazardous Substances for asbestos, lead and polychlorinated biphenyls.

On porous material such as concrete, masonry or stone, the bulk of the existing caulking shall first be cut out and the final caulking substrate shall then be removed by slightly cutting into (grinding) the porous substrate and "peeling" off the residue, without leaving any trace of the caulking on the interfaces. Continue substrate preparation as specified hereinafter.

After the joint has been cut out, all loose material shall be removed by brush, air jet, or water stream.

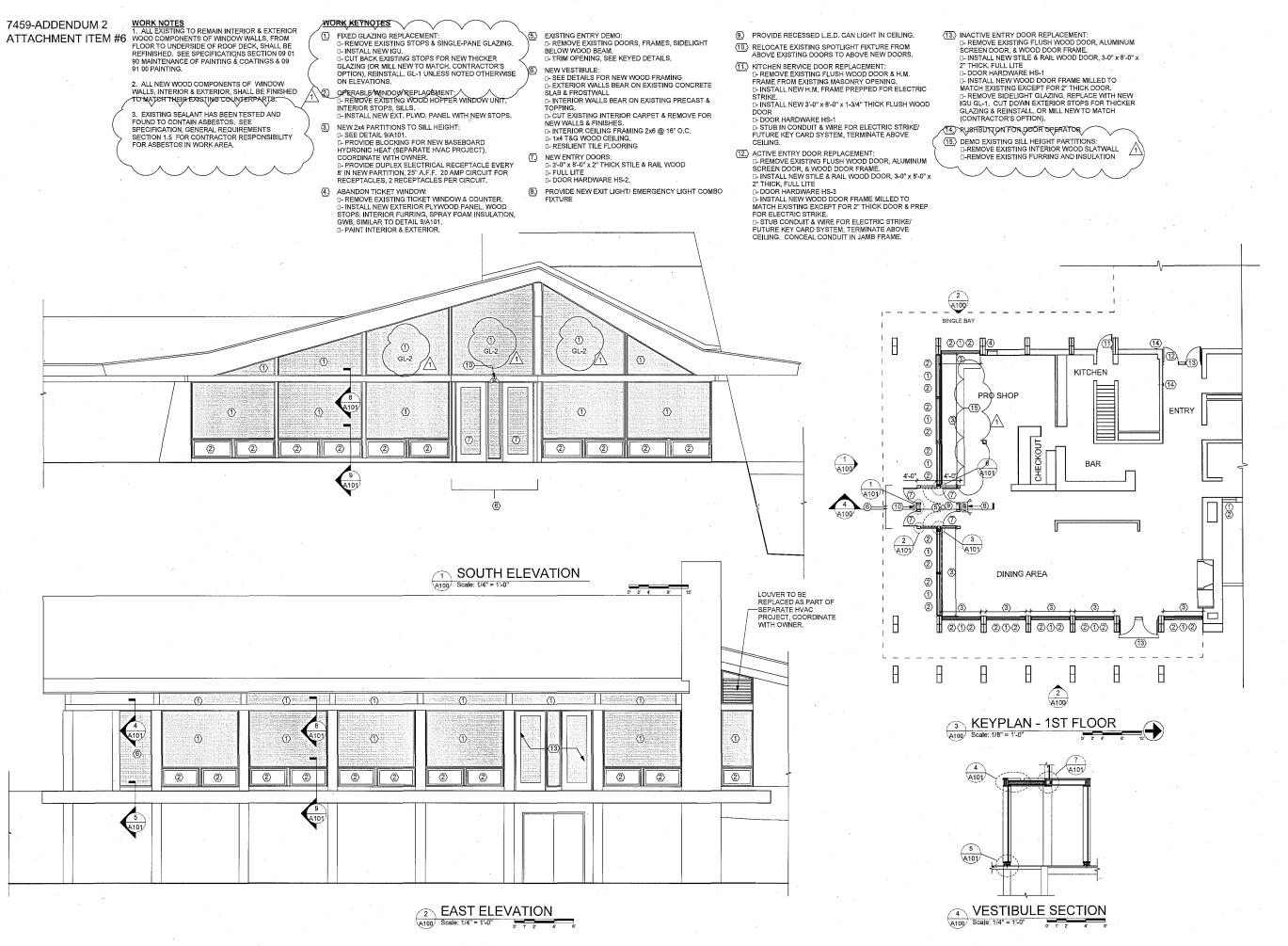
INSTALLATION

Comply with ASTM C 1193.

Install sealant backings to support sealants during application and to produce cross-sectional shapes and depths of installed sealants that allow optimum sealant movement capability. Install bond-breaker tape behind sealants where sealant backings are not used between sealants and backs of joints.

END OF SECTION

1 2	SECTION 08 80 00 GLAZING -REVISION 01
3	
4	PART 1 - GENERAL
5 .	
6	SCOPE
7	Include all materials and labor, services and incidentals for the completion of the following
8	scope of work:
9	DADT 1 CENEDAL
10	PART 1 - GENERAL
11	SCOPE RELATED WORK
12	
13	SECTION REQUIREMENTS
14 15	PART 2 - PRODUCTS
16	INSULATING-GLASS TYPES
17	GLAZING SEALANTS
18	GLAZING SEALANTS
19	PART 3 - EXECUTION
20	INSTALLATION
21	HVSTABLATION
22	RELATED WORK
23	Applicable provisions of Division 1 shall govern this section.
24	Tippinedict providend of Division 1 chain govern this section.
25	Section 08 14 33 Stile and Rail Wood Doors
26	
27	SECTION REQUIREMENTS
28	
29	Submittals: Product Data and 12-inch- (300-mm-) square Samples.
30	
31	Safety Glass: Category II materials complying with testing requirements in 16 CFR 1201.
32	
33	Glazing Publications: Comply with published recommendations of glass product manufacturers
34	and organizations below, unless more stringent requirements are indicated.
35	
36	GANA Publications: GANA's "Glazing Manual.
37	entre de la companya de la companya La companya de la co
38	IGMA Publication for Insulating Glass: SIGMA TM-3000, "North American Glazing
39	Guidelines for Sealed Insulating Glass Units for Commercial and Residential Use."
40	
41	Safety Glazing Labeling: Where safety glazing labeling is indicated, permanently mark glazing
42	with certification label of the SGCC or another certification agency acceptable to authorities
43	having jurisdiction. Label shall indicate manufacturer's name, type of glass, thickness, and
44	safety glazing standard with which glass complies.
15	



KONTEXT architects CITY OF MADISON 210 MARTIN LUTHER KING, JR BLVD, RM. 115 MADISON, WI 53703-3342 YAHARA HILLS FACILITY IMPROVEMENTS
- WÎNDOW REPLACEMENT
CITY OF MADISON
CONTRACT NO. 7459 Date: Description: 02/20/2015 GLAZING & DEMO NOTI ADDENDUM #2

> Graphic Scale

> > 1428

© KONTEXT architects

01/14/2015

A100R

				e de la companya de
	y			
	1			
	4. A			
		-		

WORK NOTES

1. ALL EXISTING TO REMAIN INTERIOR & EXTERIOR WOOD COMPONENTS OF WINDOW WALLS, FROM FLOOR TO UNDERSIDE OF ROOF DECK, SHALL BE REFINISHED. SEE SPECIFICATIONS SECTION 09 01 90 MAINTENANCE OF PAINTING & COATINGS & 09

2. ALL NEW WOOD COMPONENTS OF WINDOW WALLS, INTERIOR & EXTERIOR, SHALL BE FINISHED TO MATCH THEIR EXISTING COUNTERPARTS.

WORK KEYNOTES

- (1.) FIXED GLAZING REPLACEMENT: -- REMOVE EXISTING STOPS & SINGLE-PANE GLAZING, · INSTALL NEW IGU.
 - CUT BACK EXISTING STOPS FOR NEW THICKER GLAZING (OR MILL NEW TO MATCH, CONTRACTOR'S OPTION), REINSTALL.
- ②. OPERABLE WINDOW REPLACEMENT:
 REMOVE EXISTING WOOD HOPPER WINDOW UNIT,
 INTERIOR STOPS, SILLS. - INSTALL NEW EXT. PLWD. PANEL WITH NEW STOPS.
- (3) NEW 2x4 PARTITIONS TO SILL HEIGHT: .. SEE DETAIL 9/A101.
 .. PROVIDE BLOCKING FOR NEW BASEBOARD
 HYDRONIC HEAT (SEPARATE HVAC PROJECT),
 COORDINATE WITH OWNER.
 PROVIDE DUPLEX ELECTRICAL RECEPTACLE EVERY SEE DETAIL 9/A101.
- 8' IN NEW PARTITION, 25" A.F.F. 20 AMP CIRCUIT FOR RECEPTACLES, 2 RECEPTACLES PER CIRCUIT.
- (4.) ABANDON TICKET WINDOW: REMOVE EXISTING TICKET WINDOW & COUNTER.

 - INSTALL NEW EXTERIOR PLYWOOD PANEL, WOOD STOPS, INTERIOR FURRING, SPRAY FOAM INSULATION, GWR SIMILAR TO DETAIL 9/A101

- (5.) EXISTING ENTRY DEMO:
 ... REMOVE EXISTING DOORS, FRAMES, SIDELIGHT BELOW WOOD BEAM. · TRIM OPENING, SEE KEYED DETAILS.
- NEW VESTIBULE:
 SEE DETAILS FOR NEW WOOD FRAMING
 EXTERIOR WALLS BEAR ON EXISTING CONCRETE
 SLAB & FROSTWALL
 INTERIOR WALLS BEAR ON EXISTING PRECAST &
- TOPPING. TOPPING.

 - CUT EXISTING INTERIOR CARPET & REMOVE FOR NEW WALLS & FINISHES.

 - INTERIOR CEILING FRAMING 2x6 @ 15" O.C.

 - 1x4 T&G WOOD CEILING.
- RESILIENT TILE FLOORING NEW ENTRY DOORS:
- NEW ENTRY DOORS.

 3'-0" x 8'-0" x 2" THICK STILE & RAIL WOOD

 FULL LITE

 DOOR HARDWARE HS-2.
- PROVIDE NEW EXIT LIGHT/ EMERGENCY LIGHT COMBO FIXTURE

- (9.) PROVIDE RECESSED L.E.D. CAN LIGHT IN CEILING.
- $\langle \overline{10}. \rangle$ RELOCATE EXISTING SPOTLIGHT FIXTURE FROM ABOVE EXISTING DOORS TO ABOVE NEW DOORS
- (11.) KITCHEN SERVICE DOOR REPLACEMENT REMOVE EXISTING FLUSH WOOD DOOR & H.M. FRAME FROM EXISTING MASONRY OPENING.

 INSTALL NEW H.M. FRAME PREPPED FOR ELECTRIC
 - INSTALL NEW 3'-0" x 8'-0" x 1-3/4" THICK FLUSH WOOD
- ... INSTALL NEW 3-0" x 8-0" x 1-3/4" THICK FLUSH WOO DOOR DOOR HARDWARE HS-1 ... STUB IN CONDUIT & WIRE FOR ELECTRIC STRIKE/ FUTURE KEY CARD SYSTEM, TERMINATE ABOVE CEILING.
- (12.) ACTIVE ENTRY DOOR REPLACEMENT: ACTIVE ENTIT DOOR REPLACEMENT.

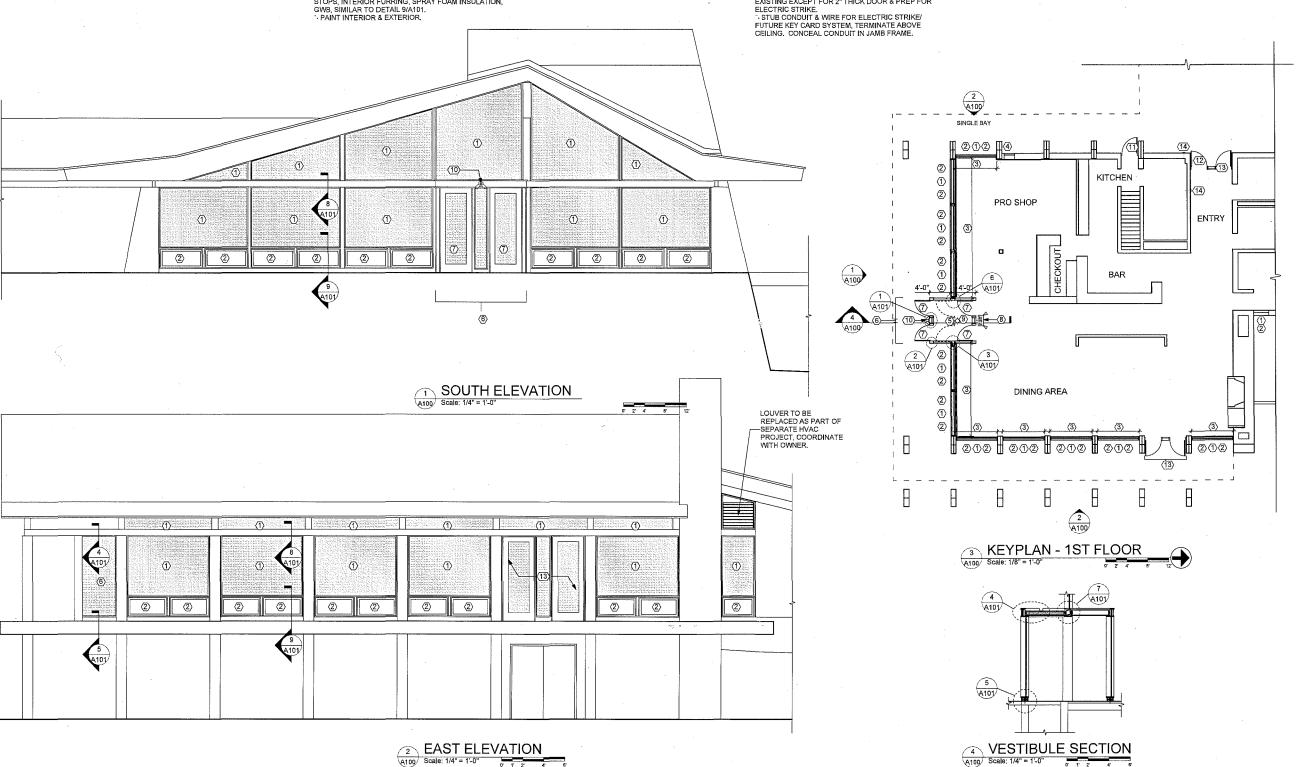
 - REMOVE EXISTING FLUSH WOOD DOOR, ALUMINUM SCREEN DOOR, & WOOD DOOR FRAME.


 - INSTALL NEW STILE & RAIL WOOD DOOR, 3-0" x 8-0" x 2" THICK, FULL LITE
 - ODOR HARDWARE HS-3
 INSTALL NEW WOOD DOOR FRAME MILLED TO MATCH
 EXISTING EXCEPT FOR 2" THICK DOOR & PREP FOR
- (13.) INACTIVE ENTRY DOOR REPLACEMENT:
 . REMOVE EXISTING FLUSH WOOD DOOR, ALUMINUM SCREEN DOOR, & WOOD DOOR FRAME.
 .INSTALL NEW STILE & RAIL WOOD DOOR, 3-0" x 8'-0" x 2" THICK, FULL LITE

 DOOR HARDWARE HS-1

 INSTALL NEW WOOD DOOR FRAME MILLED TO MATCH EXISTING EXCEPT FOR 2" THICK DOOR. EXISTING EXCEPT FOR 2" FINCK DOOR,
 REMOVE SIDELIGHT GLAZING, REPLACE WITH NEW
 IGU GL-1. CUT DOWN EXTERIOR STOPS FOR THICKER
 GLAZING & REINSTALL, OR MILL NEW TO MATCH
- (14.) PUSHBUTTON FOR DOOR OPERATOR

(CONTRACTOR'S OPTION)





REPLACED BY ALOOR

	•	

SECTION E: BIDDERS ACKNOWLEDGEMENT

YAHARA HILLS FACILITY IMPROVEMENTS-WINDOW REPLACEMENT CONTRACT NO. 7459

Bidder must state a Unit Price and Total Bid for each item. The Total Bid for each item must be the product of quantity, by Unit Price. The Grand Total must be the sum of the Total Bids for the various items. In case of multiplication errors or addition errors, the Grand Total with corrected multiplication and/or addition shall determine the Grand Total bid for each contract. The Unit Price and Total Bid must be entered numerically in the spaces provided. All words and numbers shall be written in ink.

	그는 그 그는 그는 회의 학자를 가고 하는 이 학자를 되었다. 그는 그는 학교를 가고 그는 그는 사람들이 가는 것이 되었다. 이 등 등이 많은 학생들이 되었다. 사람들은 모든
1.	The undersigned having familiarized himself/herself with the Contract documents, including Advertisement for Bids, Instructions to Bidders, Form of Proposal, City of Madison Standard Specifications for Public Works Construction - 2014 Edition thereto, Form of Agreement, Form of Bond, and Addenda issued and attached to the plans and specifications on file in the office of the City Engineer, hereby proposes to provide and furnish all the labor, materials, tools, and expendable equipment necessary to perform and complete in a workmanlike manner the specified construction on this project for the City of Madison; all in accordance with the plans and specifications as prepared by the City Engineer, including Addenda to the Contract Nos. through issued thereto, at the prices for said work as contained in this proposal. (Electronic bids submittals shall acknowledge addendum under Section E and shall not
	acknowledge here)
2.	If awarded the Contract, we will initiate action within seven (7) days after notification or in accordance with the date specified in the contract to begin work and will proceed with diligence to bring the project to full completion within the number of work days allowed in the Contract or by the calendar date stated in the Contract.
3.	The undersigned Bidder or Contractor certifies that he/she is not a party to any contract,
	combination in form of trust or otherwise, or conspiracy in restraint of trade or commerce or any other violation of the anti-trust laws of the State of Wisconsin or of the United States, with respect to this bid or contract or otherwise.
4.	I hereby certify that I have met the Bid Bond Requirements as specified in Section 102.5. (IF BID BOND IS USED, IT SHALL BE SUBMITTED ON THE FORMS PROVIDED BY THE CITY. FAILURE TO DO SO MAY RESULT IN REJECTION OF THE BID).
5.	I hereby certify that all statements herein are made on behalf of <u>Joe Daniels Construction Co Inc.</u> (name of corporation, partnership, or person submitting bid) a corporation organized and existing under the laws of the State of <u>Wisconsin</u>
	a partnership consisting of; an individual trading as ; of the City of Madison State
etalij ^a statuj	of <u>Wisconsin</u> ; that I have examined and carefully prepared this Proposal, from the plans and specifications and have checked the same in detail before submitting this Proposal; that I have fully authority to make such statements and submit this Proposal in (its, their) behalf; and that the said statements are true and correct.
SIGNA	ORE Joseph A. Daniels
Presi	4. (表現) 사람들은 사람들이 가는 사람들이 있는 사람들이 되었다. 그는 사람들이 가는 사람들이 되었다.
	IF ANY
III In Ing.	
Swort	n and subscribed to before me this
	day of March, 20 15
77	
1/2	ea el Daindory
	ry Public or other officer authorized to administer oaths)
	ommission Expires 07/17/2016
Bidde	rs shall not add any conditions or qualifying statements to this Prebesal.

Contract 7459 – Joe Daniels Construction Co., Inc.

Section E: Bidder's Acknowledgement

This section is a required document for the bid to be considered complete. There are two methods for completing the Bidder Acknowledgement Report. Method one: The report can be downloaded, completed, and uploaded to this site to be included with your electronic bid. Method two: The report can be downloaded from the site and submitted by hand to the City of Madison. Either method of submission requires that the Bidder Acknowledgement Report be received by the bid due date.

Please select the method of submission below. The form is in the section below to download and upload to the site or download and submit by hand.

Please check the box in the Upload section if submitting the report by hand.

Method of Submittal for Bidder Acknowledgement (click in box below to choose) * I will download Bidder Acknowledgement Downloadable Document, complete, and upload online.

The bidder acknowledges receipt of the following addenda to the contract for the above designated project. Please check the appropriate box for each addendum reviewed. If no addenda have been issued, then no boxes are required to be checked.

Any addenda issues after 12:00 P.M. on the Wednesday proceeding the bid due date shall include a provision extending the bid due date.

Addendum Acknowledgement

Acknowledge each Addenda reviewed by checking the appropriate checkboxes below.

!	Addendum 1
7	Addendum 2
J	Addendum 3
	Addendum 4
	Addendum 5
	Addendum 6

	•				
					*

Section F: Disclosure of Ownership and BVC

This section is a required document for the bid to be considered complete. There are two methods for completing the Disclosure of Ownership and BVC form. Method one: The form can be filled out online and submitted to this site to be included with your electronic bid. Method two: The form can be downloaded from the site and submitted by hand to the City of Madison.

Method of Submittal for Disclosure of Ownership and BVC (click in box below to choose) * I will submit Bid Express fillable online form (Disclosure of Ownership and BVC).

Notice required under Section 15.04(1)(m), Wisconsin Statutes. The statutory authority for the use of this form is prescribed in Sections 66.0903(12)(d), Wisconsin Statutes. The use of this form is mandatory. The penalty for failing to complete this form is prescribed in Section 103.005(12). Personal information you provide may be used for secondary purposes.

- (1) On the date a contractor submits a bid to or completes negotiations with a state agency or local governmental unit, on a project subject to Section 66.0903 or 103.49, Wisconsin Statutes, the contractor shall disclose to such state agency or local governmental unit the name of any "other construction business", which the contractor, or a shareholder, officer or partner of the contractor, owns or has owned within the preceding three (3) years.
- (2) The term "other construction business" means any business engaged in the erection, construction, remodeling, repairing, demolition, altering or painting and decorating of buildings, structures or facilities. It also means any business engaged in supplying mineral aggregate, or hauling excavated material or spoil as provided by Sections 66.0903(3), 103.49(2) amd 103.50(2), Wisconsin Statues.
- (3) This form must ONLY be filed, with the state agency or local governmental unit that will be awarding the contract, if both (A) and (B) are met.
- (A) The contractor, or a shareholder, officer or partner of the contractor:
- 1. Owns at least a 25% interest in the "other construction business", indicated below,on the date the contractor submits a bid or completes negotiations.
- 2. Or has owned at least a 25% interest in the "other construction business" at any time within the preceding three (3) years.
- (B) The Wisconsin Department of Workforce Development (DWD) has determined that the "other construction business" has failed to pay the prevailing wage rate or time and one-half the required hourly basic rate of pay, for hours worked in excess of the prevailing hours of labor, to any employee at any time within the preceding three (3) years.

Other Construction Business
Not Applicable
Name of Business
Street Address or PO Box City, State and Zip Code
Best Value Contracting 1. The Contractor shall indicate the non-apprenticeable trades used on this contract.
2. Madison General Ordinance (M.G.O.), 33.07(7), does provide for some exemptions from the active apprentice requirement. Apprenticeable trades are those trades considered apprenticeable by the State of Wisconsin. Please check applicable box if you are seeking an exemption.
Contractor has a total skilled workforce of four or less individuals in all apprenticeable trades combined.
No available trade training program; The Contractor has been rejected by the only available trade training program, or there is no trade training program within 90 miles.
Contractor is not using an apprentice due to having a journey worker on layoff status, provided the journey worker was employed by the contractor in the past six months.
First time contractor on City of Madison Public Works contract requests a onetime exemption but intends to comply on all future contracts and is taking steps typical of a "good faith" effort.
Contractor has been in business less than one year.
Contractor doesn't have enough journeyman trade workers to qualify for a trade training program in that respective trade.
3. The Contractor shall indicate on the following section which apprenticeable trades are to be used on this contract. Compliance with active apprenticeship, to the extent required by M.G.O. 33.07(7), shall be satisfied by documentation from an applicable trade training body; an apprenticeship contract with the Wisconsin Department of Workforce Development or a similar agency in another state; or the U.S Department of Labor. This documentation is required prior to the Contractor beginning work on the project site.
The Contractor has reviewed the list and shall not use any apprenticeable trades on this project.
LIST APPRENTICABLE TRADES (check all that apply to your work to be performed on this contract)

·		

Γ	BRICKLAYER
V	CARPENTER
	CEMENT MASON / CONCRETE FINISHER
	CEMENT MASON (HEAVY HIGHWAY)
	CONSTRUCTION CRAFT LABORER
П	DATA COMMUNICATION INSTALLER
	ELECTRICIAN
SEI	ENVIRONMENTAL SYSTEMS TECHNICIAN / HVAC SERVICE TECH/HVAC INSTALL / RVICE
Γ	GLAZIER
	HEAVY EQUIPMENT OPERATOR / OPERATING ENGINEER
	INSULATION WORKER (HEAT and FROST)
	IRON WORKER
	IRON WORKER (ASSEMBLER, METAL BLDGS)
	PAINTER and DECORATOR
	PLASTERER
L	PLUMBER
	RESIDENTIAL ELECTRICIAN
	ROOFER and WATER PROOFER
	SHEET METAL WORKER
	SPRINKLER FITTER
	STEAMFITTER
<u></u>	STEAMFITTER (REFRIGERATION)
L.	STEAMFITTER (SERVICE)
<u></u>	TAPER and FINISHER
	TELECOMMUNICATIONS (VOICE, DATA and VIDEO) INSTALLER-TECHNICIAN
Γ	TILE SETTER

•

YAHARA HILLS FACILITY IMPROVEMENTS-WINDOW REPLACEMENT CONTRACT NO. 7459

Small Business Enterprise Compliance Report

This information may be submitted electronically through Bid Express or submitted with bid in sealed envelope.

Cover Sheet

Prime Bidder Information	
Company: Joe Daniels Construction Co., Inc.	
Address: 919 Applegate Road, Madison, WI 53713	
Telephone Number: 608/271-4800	Fax Number: 608/271-4570
Contact Person/Title: Joseph A. Daniels - President	
Prime Bidder Certification	
Joseph A. Daniels	President of
Name	Title
Joe Daniels Construction Co., Inc.	certify that the information
Company	
contained in this SBE Compliance Report is true and com	rect to the best of my knowledge and belief.
Lua I. Sainsbury	hoeph Tamal
Witness' Signature	Bidder's Signature
March 6, 2015	
Date	

YAHARA HILLS FACILITY IMPROVEMENTS-WINDOW REPLACEMENT CONTRACT NO. 7459

Small Business Enterprise Compliance Report

Summary Sheet

SBE Subcontractors Who Are NOT Suppliers

Name(s) of SBEs Utilized	Type of Work	% of Total Bid Amount
All American Electric & Power	Electric	2.98 %
		%
		%
		%
		%
		%
		%
		<u>%</u>
		%
		%
		%
		%
		%
Subtotal SBE who are NOT suppliers:		2.98 %
SBE Subcontractors Who Are Suppliers		
Name(s) of SBEs Utilized	Type of Work	% of Total Bid Amount
		%
		%
		%
		%
		%
		<u>%</u>
Subtotal Contractors who are suppliers:	% x 0.6 = _	-0- % (discounted to 60%)
Total Percentage of SBE Utilization:	2.98 %.	

DANIELS

General Contractors

March 6, 2015

Affirmative Action Department Madison Municipal Building 215 Martin Luther King Jr. Blvd. Madison, WI 53701-1626

Re:

Yahara Hills Facility Improvements - Window Replacement Contract #7459

On the above listed project, we intend to subcontract the following work.

Electric, Asbestos Abatement, Roofing, Spray Insulation, Flooring and Auto Door Operators

Sincerely,

Joseph A. Daniels

President

kis

YAHARA HILLS FACILITY IMPROVEMENTS - WINDOW REPLACEMENT

CONTRACT NO. 7459

Date: 3/6/15

Joe Daniels Construction

		ove Dameis oc	msuucuon
Item Qu	antity	Price	Extension
Section B: Proposal Page			
1 - Lump Sum Bid - LS	1.00	\$162,776.00	\$162,776.00
Totals			\$162,776.00



, et de la company de la compa

Department of Public Works City Engineering Division

608 266 4751

بريوب بالمحاودة والماء

Robert F. Phillips, P.E. City Engineer

City-County Building, Room 115 210 Martin Luther King, Jr. Boulevard Madison, Wisconsin 53703 608 264 9275 FAX 1 866 704 2315 Textnet Principal Engineers Michael R. Dailey, P.E. Christina M. Bachmann, P.E. John S. Fahrney, P.E. Gregory T. Fries, P.E.

Facilities & Sustainability Jeanne E. Hoffman, Manager James C. Whitney, A.I.A.

> Operations Manager Kathleen M. Cryan GIS Manager

David A. Davis, R.L.S.
Financial Officer
Steven B. Danner-Rivers
Hydrogeologist
Brynn Bemis

BIENNIAL BID BOND

Joe Daniels Construction Co. Inc.	Hy
(a corporation of the State of Wisconsin	
(individual), (partnership), (hereinafter referred to as the "Principal") and The Cincinnati Insurance Company	
a corporation of the State of Ohio (hereinafter referred to as the "Surety") business in the State of Wisconsin, are held and firmly bound unto the City of Machine (hereinafter referred to as the "City"), in the sum equal to the individual proposal generated bid or bids of the Principal herein accepted by the City, for the payment of and the Surety hereby jointly and severally bind ourselves, our heirs, execute successors and assigns.	Madison, Wisconsin guaranty amounts of which the Principal
The condition of this obligation is that the Principal has submitted to the City certs from the time period of February 1st, 2014 through January 31st, 201	± p
If the Principal is awarded the contract(s) by the City and, within the time and man after the prescribed forms are presented for its signature, the Principal enters into (a)	

after the prescribed forms are presented for its signature, the Principal enters into (a) written contract(s) in accordance with the bid(s), and files with the City its bond(s) guaranteeing faithful performance and payment for all labor and materials, as required by law, or if the City rejects all bids for the work described, then this obligation shall be null and void; otherwise, it shall remain in full force and effect.

In the event the Principal shall fail to execute and deliver the contract(s) or the performance and payment bond(s), all within the time specified or any extension thereof, the Principal and Surety agree jointly and severally to pay to the City within ten (10) calendar days of written demand a total equal to the sum of the individual proposal guaranty amounts of the total bid(s) as liquidated damages.

The Surety, for value received, hereby agrees that the obligations of it and its bond shall be in no way impaired or affected by any extension of time within which the City may accept a bid, and the Surety does hereby waive notice of any such extension.

This bond may be terminated by the Surety upon giving thirty (30) days written notice to the City of its intent to terminate this bond and to be released and discharged therefrom, but such termination shall not operate to relieve or discharge the Surety from any liability already accrued or which shall accrue before the expiration of such thirty (30) day period.

IN WITNESS WHEREOF, the Principal and the Surety have hereunto set their hands and seals, and such of them as are corporations have caused their corporate seals to be hereto affixed and these presents to be signed by their proper officers, on the day and year set forth below.

PRINCIPAL

Joe Daniels Construction Co. Inc.	1/13/14
COMPANY NAME AFFIX S	EAL DATE
By: SCNATURE AND TITLE JOSEPH A. Daniels - Presid SURETY	<u></u>
SONETT	
The Cincinnati Insurance Company	1/13/14
By: KOM KUM	EAL DATE
SIGNATURE IND TITLE Brooke L. Parke	as an agent for the Surety in Wisconsin under License No. ar 2014, and appointed as attorney in
	which power of attorney has not been revoked.
1/13/14 DATE	AGENTBrooke L. Parker, Hausmann-Johnson
, -	700 Regent St.
	Madison, WI 53715 CITY, STATE AND ZIP CODE
	608-257-3795

Note to Surety and Principal: Any bid submitted which this bond guarantees may be rejected if the Power of Attorney form showing that the Agent of Surety is currently authorized to execute bonds on behalf of Surety is not attached to this bond.

THE CINCINNATI INSURANCE COMPANY

Fairfield, Ohio

POWER OF ATTORNEY

KNOW ALL MEN BY THESE PRESENTS: That THE CINCINNATI INSURANCE COMPANY, a corporation organized under the laws of the State of Ohio, and having its principal office in the City of Fairfield, Ohio, does hereby constitute and appoint

Tim Hausmann; Jeff Hausmann; Steven L. Squires; Sheila Dickey; Judith A. Walker; Patrick A. McKenna; Brooke L. Parker and/or Kelsey Jacobson

of Madison, Wisconsin

its true and lawful Attorney(s)-in-Fact to sign, execute, seal

and deliver on its behalf as Surety, and as its act and deed, any and all bonds, policies, undertakings, or other like instruments, as follows:

Any such obligations in the United States, up to

Thirty Million and No/100 Dollars (\$30,000,000.00).

This appointment is made under and by authority of the following resolution passed by the Board of Directors of said Company at a meeting held in the principal office of the Company, a quorum being present and voting, on the 6th day of December, 1958, which resolution is still in effect:

"RESOLVED, that the President or any Vice President be hereby authorized, and empowered to appoint Attorneys-in-Fact of the Company to execute any and all bonds, policies, undertakings, or other like instruments on behalf of the Corporation, and may authorize any officer or any such Attorney-in-Fact to affix the corporate seal; and may with or without cause modify or revoke any such appointment or authority. Any such writings so executed by such Attorneys-in-Fact shall be binding upon the Company as if they had been duly executed and acknowledged by the regularly elected officers of the Company."

This Power of Attorney is signed and sealed by facsimile under and by the authority of the following Resolution adopted by the Board of Directors of the Company at a meeting duly called and held on the 7th day of December, 1973.

"RESOLVED, that the signature of the President or a Vice President and the seal of the Company may be affixed by facsimile on any power of attorney granted, and the signature of the Secretary or Assistant Secretary and the seal of the Company may be affixed by facsimile to any certificate of any such power and any such power of certificate bearing such facsimile signature and seal shall be valid and binding on the Company. Any such power so executed and sealed and certified by certificate so executed and sealed shall, with respect to any bond or undertaking to which it is attached, continue to be valid and binding on the Company."

IN WITNESS WHEREOF, THE CINCINNATI INSURANCE COMPANY has caused these presents to be sealed with its corporate seal, duly attested by its Vice President this 10^{th} day of May, 2012.

CORPORATE CO S E A L

STATE OF OHIO COUNTY OF BUTLER) ss:

THE CINCINNATI INSURANCE COMPANY

Vice President

On this 10th day of May, 2012, before me came the above-named Vice President of THE CINCINNATI INSURANCE COMPANY, to me personally known to be the officer described herein, and acknowledged that the seal affixed to the preceding instrument is the corporate seal of said Company and the corporate seal and the signature of the officer were duly affixed and subscribed to said instrument by the authority and direction of said corporation.

RIAL OF STATE OF STAT

MARK J. HULLER, Attorney at Law NOTARY PUBLIC - STATE OF OHIO

My commission has no expiration date. Section 147.03 O.R.C.

I, the undersigned Secretary or Assistant Secretary of THE CINCINNATI INSURANCE COMPANY, hereby certify that the above is a true and correct copy of the Original Power of Attorney issued by said Company, and do hereby further certify that the said Power of Attorney is still in full force and effect.

GIVEN under my hand and seal of said Company at Fairfield, Ohio.

this

3 day of January, Zerl

Assistant Secretary

BN-1005 (5/12)

SECTION H: AGREEMENT

THIS AGREEMENT made this ______ day of ______ in the year Two Thousand and Fifteen between <u>JOE DANIELS CONSTRUCTION CO., INC.</u> hereinafter called the Contractor, and the City of Madison, Wisconsin, hereinafter called the City.

WHEREAS, the Common Council of the said City of Madison under the provisions of a resolution adopted **MARCH 31**, **2015**, and by virtue of authority vested in the said Council, has awarded to the Contractor the work of performing certain construction.

NOW, THEREFORE, the Contractor and the City, for the consideration hereinafter named, agree as follows:

Scope of Work. The Contractor shall, perform the construction, execution and completion of the following listed complete work or improvement in full compliance with the Plans, Specifications, Standard Specifications, Supplemental Specifications, Special Provisions and contract; perform all items of work covered or stipulated in the proposal; perform all altered or extra work; and shall furnish, unless otherwise provided in the contract, all materials, implements, machinery, equipment, tools, supplies, transportation, and labor necessary to the prosecution and completion of the work or improvements:

YAHARA HILLS FACILITY IMPROVEMENTS-WINDOW REPLACEMENT CONTRACT NO. 7459

- 2. Completion Date/Contract Time. Construction work must begin within seven (7) calendar days after the date appearing on mailed written notice to do so shall have been sent to the Contractor and shall be carried on at a rate so as to secure full completion <u>SEE SPECIAL PROVISIONS</u>, the rate of progress and the time of completion being essential conditions of this Agreement.
- 3. **Contract Price.** The City shall pay to the Contractor at the times, in the manner and on the conditions set forth in said specifications, the sum of <u>ONE HUNDRED SIXTY-TWO THOUSAND</u>

 <u>SEVEN HUNDRED SEVENTY-SIX</u> (\$162,776.00) Dollars being the amount bid by such Contractor and which was awarded to him/her as provided by law.
- 4. Wage Rates for Employees of Public Works Contractors

General and Authorization. The Contractor shall compensate its employees at the prevailing wage rate in accordance with section 66.0903, Wis. Stats., DWD 290 of the Wisconsin Administrative Code and as hereinafter provided unless otherwise noted in Section D: Special Provisions, Subsection 102.10 – Minimum Rate of Wage Scale.

"Public Works" shall include building or work involving the erection, construction, remodeling, repairing or demolition of buildings, parking lots, highways, streets, bridges, sidewalks, street lighting, traffic signals, sanitary sewers, water mains and appurtenances, storm sewers, and the grading and landscaping of public lands.

"Building or work" includes construction activity as distinguished from manufacturing, furnishing of materials, or servicing and maintenance work, except for the delivery of mineral aggregate such as sand, gravel, bituminous asphaltic concrete or stone which is incorporated into the work under contract with the City by depositing the material directly in final place from transporting vehicle.

"Erection, construction, remodeling, repairing" means all types of work done on a particular building or work at the site thereof in the construction or development of the project, including without limitation, erecting, construction, remodeling, repairing, altering, painting, and decorating, the transporting of materials and supplies to or from the building or work done by the employees of the Contractor, Subcontractor, or Agent thereof, and the manufacturing or furnishing of

materials, articles, supplies or equipment on the site of the building or work, by persons employed by the Contractor, Subcontractor, or Agent thereof.

"Employees working on the project" means laborers, workers, and mechanics employed directly upon the site of work.

"Laborers, Workers, and Mechanics" include pre-apprentices, helpers, trainees, learners and properly registered and indentured apprentices but exclude clerical, supervisory, and other personnel not performing manual labor.

Establishment of Wage Rates. The Department of Public Works shall periodically obtain a current schedule of prevailing wage rates from DWD. The schedule shall be used to establish the City of Madison Prevailing Wage Rate Schedule for Public Works Construction (prevailing wage rate). The Department of Public Works may include known increases to the prevailing wage rate which can be documented and are to occur on a future specific date. The prevailing wage rate shall be included in public works contracts subsequently negotiated or solicited by the City. Except for known increases contained within the schedule, the prevailing wage rate shall not change during the contract. The approved wage rate is attached hereto.

Workforce Profile. The Contractor shall, at the time of signature of the contract, notify the City Engineer in writing of the names and classifications of all the employees of the Contractor, Subcontractors, and Agents proposed for the work. In the alternative, the Contractor shall submit in writing the classifications of all the employees of the Contractor, Subcontractors and Agents and the total number of hours estimated in each classification for the work. This workforce profile(s) shall be reviewed by the City Engineer who may, within ten (10) days, object to the workforce profile(s) as not being reflective of that which would be required for the work. The Contractor may request that the workforce profile, or a portion of the workforce profile, be submitted after the signature of the contract but at least ten (10) days prior to the work commencing. Any costs or time loss resulting from modifications to the workforce profile as a result of the City Engineer's objections shall be the responsibility of the Contractor.

Payrolls and Records. The Contractor shall keep weekly payroll records setting forth the name, address, telephone number, classification, wage rate and fringe benefit package of all the employees who work on the contract, including the employees of the Contractor's subcontractors and agents. Such weekly payroll records must include the required information for all City contracts and all other contracts on which the employee worked during the week in which the employee worked on the contract. The Contractor shall also keep records of the individual time each employee worked on the project and for each day of the project. Such records shall also set forth the total number of hours of overtime credited to each such employee for each day and week and the amount of overtime pay received in that week. The records shall set forth the full weekly wages earned by each employee and the actual hourly wage paid to the employee.

The Contractor shall submit the weekly payroll records, including the records of the Contractor's subcontractors and agents, to the City Engineer for every week that work is being done on the contract. The submittal shall be within twenty-one (21) calendar days of the end of the Contractor's weekly pay period.

Employees shall receive the full amounts accrued at the time of the payment, computed at rates not less than those stated in the prevailing wage rate and each employee's rate shall be determined by the work that is done within the trade or occupation classification which should be properly assigned to the employee.

An employee's classification shall not be changed to a classification of a lesser rate during the contract. If, during the term of the contract, an employee works in a higher pay classification than the one which was previously properly assigned to the employee, then that employee shall be considered to be in the higher pay classification for the balance of the contract, receive the appropriate higher rate of pay, and she/he shall not receive a lesser rate during the balance of the

Rev. 1/13/2015-7459specs.doc H-2

contract. For purposes of clarification, it is noted that there is a distinct difference between working in a different classification with higher pay and doing work within a classification that has varying rates of pay which are determined by the type of work that is done within the classification. For example, the classification "Operating Engineer" provides for different rates of pay for various classes of work and the Employer shall compensate an employee classified as an "Operating Engineer" based on the highest class of work that is done in one day. Therefore, an "Operating Engineer's" rate may vary on a day to day basis depending on the type of work that is done, but it will never be less than the base rate of an "Operating Engineer". Also, as a matter of clarification, it is recognized that an employee may work in a higher paying classification merely by chance and without prior intention, calculation or design. If such is the case and the performance of the work is truly incidental and the occurrence is infrequent, inconsequential and does not serve to undermine the single classification principle herein, then it may not be required that the employee be considered to be in the higher pay classification and receive the higher rate of pay for the duration of the contract. However, the Contractor is not precluded or prevented from paying the higher rate for the limited time that an employee performs work that is outside of the employee's proper classification.

Questions regarding an employee's classification, rate of pay or rate of pay within a classification, shall be resolved by reference to the established practice that predominates in the industry and on which the trade or occupation rate/classification is based. Rate of pay and classification disputes shall be resolved by relying upon practices established by collective bargaining agreements and guidelines used in such determination by appropriate recognized trade unions operating within the City of Madison.

The Contractor, its Subcontractors and Agents shall submit to interrogation regarding compliance with the provisions of this ordinance.

Mulcting of the employees by the Contractor, Subcontractor, and Agents on Public Works contracts, such as by kickbacks or other devices, is prohibited. The normal rate of wage of the employees of the Contractor, Subcontractor, and Agents shall not be reduced or otherwise diminished as a result of payment of the prevailing wage rate on a public works contract.

Hourly contributions. Hourly contributions shall be determined in accordance with the prevailing wage rate and with DWD. 290.01(10), Wis. Admin. Code.

Apprentices and Subjourney persons. Apprentices and sub journeypersons performing work on the project shall be compensated in accordance with the prevailing wage rate and with DWD 290.02, and 290.025, respectively, Wis. Admin. Code.

Straight Time Wages. The Contractor may pay straight time wages as determined by the prevailing wage rate and DWD 290.04, Wis. Admin. Code.

Overtime Wages. The Contractor shall pay overtime wages as required by the prevailing wage rate and DWD 290.05, Wis. Admin. Code.

Posting of Wage Rates and Hours. A clearly legible copy of the prevailing wage rate, together with the provisions of Sec. 66.0903(10)(a) and (11)(a), Wis. Stats., shall be kept posted in at least one conspicuous and easily accessible place at the project site by the Contractor and such notice shall remain posted during the full time any laborers, workers or mechanics are employed on the contract.

Evidence of Compliance by Contractor. Upon completion of the contract, the Contractor shall file with the Department of Public Works an affidavit stating:

a. That the Contractor has complied fully with the provisions and requirements of Sec. 66.0903(3), Wis. Stats., and Chapter DWD 290, Wis. Admin. Code; the Contractor has received evidence of compliance from each of the agents and subcontractors; and the

names and addresses of all of the subcontractors and agents who worked on the contract.

b. That full and accurate records have been kept, which clearly indicate the name and trade or occupation of every laborer, worker or mechanic employed by the Contractor in connection with work on the project. The records shall show the number of hours worked by each employee and the actual wages paid therefore; where these records will be kept and the name, address and telephone number of the person who will be responsible for keeping them. The records shall be retained and made available for a period of at least three (3) years following the completion of the project of public works and shall not be removed without prior notification to the municipality.

Evidence of Compliance by Agent and Subcontractor. Each agent and subcontractor shall file with the Contractor, upon completion of their portion of the work on the contract an affidavit stating that all the provisions of Sec. 66.0903(3), Wis. Stats., have been fully complied with and that full and accurate records have been kept, which clearly indicate the name and trade or occupation of every laborer, worker or mechanic employed by the Contractor in connection with work on the project. The records shall show the number of hours worked by each employee and the actual wages paid therefore; where these records shall be kept and the name, address and telephone number of the person who shall be responsible for keeping them. The records shall be retained and made available for a period of at least three (3) years following the completion of the project of public works and shall not be removed without prior notification to the municipality.

Failure to Comply with the Prevailing Wage Rate. If the Contractor fails to comply with the prevailing wage rate, she/he shall be in default on the contract. In addition, if DWD finds that a contractor or subcontractor violated the prevailing wage law, DWD will assess liquidated damages of 100% of the wages owed to employees.

Establishment of Wage Rates. The Department of Public Works shall periodically obtain a current schedule of prevailing wage rates from DWD. The schedule shall be used to establish the City of Madison Prevailing Wage Rate Schedule for Public Works Construction (prevailing wage rate). The Department of Public Works may include known increases to the prevailing wage rate which can be documented and are to occur on a future specific date. The prevailing wage rate shall be included in public works contracts subsequently negotiated or solicited by the City. Except for known increases contained within the schedule, the prevailing wage rate shall not change during the contract. The approved wage rate and DWD prevailing wage requirements are attached hereto as Sec. J of the contract.

5. **Affirmative Action.** In the performance of the services under this Agreement the Contractor agrees not to discriminate against any employee or applicant because of race, religion, marital status, age, color, sex, disability, national origin or ancestry, income level or source of income, arrest record or conviction record, less than honorable discharge, physical appearance, sexual orientation, gender identity, political beliefs, or student status. The Contractor further agrees not to discriminate against any subcontractor or person who offers to subcontract on this contract because of race, religion, color, age, disability, sex, sexual orientation, gender identity or national origin.

The Contractor agrees that within thirty (30) days after the effective date of this agreement, the Contractor will provide to the City Affirmative Action Division certain workforce utilization statistics, using a form to be furnished by the City.

If the contract is still in effect, or if the City enters into a new agreement with the Contractor, within one year after the date on which the form was required to be provided, the Contractor will provide updated workforce information using a second form, also to be furnished by the City. The second form will be submitted to the City Affirmative Action Division no later than one year after the date on which the first form was required to be provided.

The Contractor further agrees that, for at least twelve (12) months after the effective date of this contract, it will notify the City Affirmative Action Division of each of its job openings at facilities in Dane County for which applicants not already employees of the Contractor are to be considered. The notice will include a job description, classification, qualifications and application procedures and deadlines. The Contractor agrees to interview and consider candidates referred by the Affirmative Action Division if the candidate meets the minimum qualification standards established by the Contractor, and if the referral is timely. A referral is timely if it is received by the Contractor on or before the date started in the notice.

Articles of Agreement Article I

The Contractor shall take affirmative action in accordance with the provisions of this contract to insure that applicants are employed, and that employees are treated during employment without regard to race, religion, color, age, marital status, disability, sex, sexual orientation, gender identity or national original and that the employer shall provide harassment free work environment for the realization of the potential of each employee. Such action shall include, but not be limited to, the following: employment, upgrading, demotion or transfer, recruitment or recruitment advertising, layoff or termination, rates of pay or other forms of compensation and selection for training including apprenticeship insofar as it is within the control of the Contractor. The Contractor agrees to post in conspicuous places available to employees and applicants notices to be provided by the City setting out the provisions of the nondiscrimination clauses in this contract.

Article II

The Contractor shall in all solicitations or advertisements for employees placed by or on behalf of the Contractors state that all qualified or qualifiable applicants will be employed without regard to race, religion, color, age, marital status, disability, sex, sexual orientation, gender identity or national origin.

Article III

The Contractor shall send to each labor union or representative of workers with which it has a collective bargaining agreement or other contract or understanding a notice to be provided by the City advising the labor union or worker's representative of the Contractor's equal employment opportunity and affirmative action commitments. Such notices shall be posted in conspicuous places available to employees and applicants for employment.

Article V

The Contractor agrees that it will comply with all provisions of the Affirmative Action Ordinance of the City of Madison, including the contract compliance requirements. The Contractor agrees to submit the model affirmative action plan for public works contractors in a form approved by the Affirmative Action Division Manager.

Article VI

The Contractor will maintain records as required by Section 39.02(9)(f) of the Madison General Ordinances and will provide the City Affirmative Action Division with access to such records and to persons who have relevant and necessary information, as provided in Section 39.02(9)(f). The City agrees to keep all such records confidential, except to the extent that public inspection is required by law.

Article VII

In the event of the Contractor's or subcontractor's failure to comply with the Equal Employment Opportunity and Affirmative Action Provisions of this contract or Section 39.03 and 39.02 of the Madison General Ordinances, it is agreed that the City at its option may do any or all of the following:

- 1. Cancel, terminate or suspend this Contract in whole or in part.
- 2. Declare the Contractor ineligible for further City contracts until the Affirmative Action requirements are met.
- 3. Recover on behalf of the City from the prime Contractor 0.5 percent of the contract award price for each week that such party fails or refuses to comply, in the nature of liquidated damages, but not to exceed a total of five percent (5%) of the contract price, or five thousand dollars (\$5,000), whichever is less. Under public works contracts, if a subcontractor is in noncompliance, the City may recover liquidated damages from the prime Contractor in the manner described above. The preceding sentence shall not be construed to prohibit a prime Contractor from recovering the amount of such damage from the non-complying subcontractor.

Article VIII

The Contractor shall include the above provisions of this contract in every subcontract so that such provisions will be binding upon each subcontractor. The Contractor shall take such action with respect to any subcontractor as necessary to enforce such provisions, including sanctions provided for noncompliance.

Article IX

The Contractor shall allow the maximum feasible opportunity to small business enterprises to compete for any subcontracts entered into pursuant to this contract. (In federally funded contracts the terms "DBE, MBE and WBE" shall be substituted for the term "small business" in this Article.)

6. Substance Abuse Prevention Program Required.

Prior to commencing work on the Contract, the Contractor, and any Subcontractor, shall have in place a written program for the prevention of substance abuse among its employees as required under Wis. Stat. Sec. 103.503.

YAHARA HILLS FACILITY IMPROVEMENTS-WINDOW REPLACEMENT CONTRACT NO. 7459

IN WITNESS WHEREOF, the Contractor has hereunto set his/her hand and seal and the City has caused these presents to be sealed with its corporate seal and to be subscribed by its Mayor and City Clerk the day and year first above written.

Countersigned:	JOE DANIELS CONSTRUCTION CO., INC.
	Company Name
1. a D Sainsbury	
Leea el. Sainstilly 4/1/15	septot lance 4/1/15
Witness Date	President Date
Keeal Sainsbury	Joseph A. Daniets
Lea el Saersbor 4/1/15	MARAN M Drange 4/1/15
Witness Date	Secretary Date
Keea I. Sainsbury	Jerrald M. Daniels
Reca 1. Samsoury	periald M. Daniels
CITY OF MADIOCAL VALIDOONION	
CITY OF MADISON, WISCONSIN	
Descriptions have been used to now the lightiller	Answersed as to former
Provisions have been made to pay the liability	Approved as to form:
that will accrue under this contract.	
Ω I	
- July Winedull	
Finance Director	/City Attorney
1 446	
Signed this day of	20 15
X70 N	Vi Allinia
	1900/491 - 4-16-15
Witness	Mayor V Date
Thurs of Valorial	Mainthe With - Rell 4-2-2015
Witness	City Clerk Date

Bond No. 1208190

SECTION I: PAYMENT AND PERFORMANCE BOND

know all Men by These Presents, that we principal, and Cincinnati Insurance Company	JOE DANIELS CONSTRUCTION CO., INC. as
	surety, are held and firmly bound unto the City of
SEVENTY-SIX (\$162,776.00) Dollars, lawful money of the City of Madison, we hereby bind ourselves and ou these presents.	the United States, for the payment of which sum to
The condition of this Bond is such that if the above perform all of the terms of the Contract entered into be construction of:	bounden shall on his/her part fully and faithfully etween him/herself and the City of Madison for the
YAHARA HILLS FACILITY IMPROVED CONTRACT	
in Madison, Wisconsin, and shall pay all claims for prosecution of said work, and save the City harmless fin the prosecution of said work, and shall save harmle (under Chapter 102, Wisconsin Statutes) of employees to be void, otherwise of full force, virtue and effect.	rom all claims for damages because of negligence ess the said City from all claims for compensation
Signed and sealed thislstday of	April 2015
Countersigned:	JOE DANIELS CONSTRUCTION CO., INC.
Leea D. Sainsbury	Company Name (Principal)
Witness Keea I. Sainsbury MANUE MAN	Joseph A. Daniels Seal (no seal)
Secretary Jerrald M. Daniels	
Approved as to form:	CINCINNATI INSURANCE COMPANY
Now My	Surety Seal Salary Employee Commission By
City Attorney	Attorney-in-Fact
This certifies that I have been duly licensed as an a License No. 2349196 for the year 20_ authority to execute this payment and performance bon	15, and appointed as attorney-in-fact with
April 1, 2015) A A
Date	Agent Signature
	Patrick A. McKenna

	,	

THE CINCINNATI INSURANCE COMPANY

Fairfield, Ohio

POWER OF ATTORNEY

KNOW ALL MEN BY THESE PRESENTS: That THE CINCINNATI INSURANCE COMPANY, a corporation organized under the laws of the State of Ohio, and having its principal office in the City of Fairfield, Ohio, does hereby constitute and appoint

> Tim Hausmann; Jeff Hausmann; Sheila Dickey; Judith A. Walker: Patrick A. McKenna: Brooke L. Parker and/or Katherine L. Howe

of Madison, Wisconsin

its true and lawful Attorney(s)-in-Fact to sign, execute, seal and deliver on its behalf as Surety, and as its act and deed, any and all bonds, policies, undertakings, or other like instruments, as follows:

Any such obligations in the United States, up to

Thirty Million and No/100 Dollars (\$30,000,000.00).

This appointment is made under and by authority of the following resolution passed by the Board of Directors of said Company at a meeting held in the principal office of the Company, a quorum being present and voting, on the 6th day of December, 1958, which resolution is still in effect:

"RESOLVED, that the President or any Vice President be hereby authorized, and empowered to appoint Attorneys-in-Fact of the Company to execute any and all bonds, policies, undertakings, or other like instruments on behalf of the Corporation, and may authorize any officer or any such Attorney-in-Fact to affix the corporate seal; and may with or without cause modify or revoke any such appointment or authority. Any such writings so executed by such Attorneys-in-Fact shall be binding upon the Company as if they had been duly executed and acknowledged by the regularly elected officers of the Company."

This Power of Attorney is signed and sealed by facsimile under and by the authority of the following Resolution adopted by the Board of Directors of the Company at a meeting duly called and held on the 7th day of December, 1973.

"RESOLVED, that the signature of the President or a Vice President and the seal of the Company may be affixed by facsimile on any power of attorney granted, and the signature of the Secretary or Assistant Secretary and the seal of the Company may be affixed by facsimile to any certificate of any such power and any such power of certificate bearing such facsimile signature and seal shall be valid and binding on the Company. Any such power so executed and sealed and certified by certificate so executed and sealed shall, with respect to any bond or undertaking to which it is attached, continue to be valid and binding on the Company."

IN WITNESS WHEREOF, THE CINCINNATI INSURANCE COMPANY has caused these presents to be sealed with its corporate seal, duly attested by its Vice President this 10th day of May, 2012.

CORPORAT

STATE OF OHIO COUNTY OF BUTLER) ss:

THE CINCINNATI INSURANCE COMPANY

Vice President

On this 10th day of May, 2012, before me came the above-named Vice President of THE CINCINNATI INSURANCE COMPANY. to me personally known to be the officer described herein, and acknowledged that the seal affixed to the preceding instrument is the corporate seal of said Company and the corporate seal and the signature of the officer were duly affixed and subscribed to said instrument by the authority and direction of said corporation.

MARK J. HULLER, Attorney at Law NOTARY PUBLIC - STATE OF OHIO My commission has no expiration

date. Section 147.03 O.R.C.

I, the undersigned Secretary or Assistant Secretary of THE CINCINNATI INSURANCE COMPANY, hereby certify that the above is a true and correct copy of the Original Power of Attorney issued by said Company, and do hereby further certify that the said Power of Attorney is still in full force and effect.

GIVEN under my hand and seal of said Company at Fairfield, Ohio.

this

day of APN1 2015

Assistant Secretary

BN-1005 (5/12)

*		

SECTION J: PREVAILING WAGE RATES

PREVAILING WAGE RATE DETERMINATION
Issued by the State of Wisconsin
Department of Workforce Development
Pursuant to s. 66.0903, Wis. Stats.
Issued On: 1/7/2015

DETERMINATION NU	MBER: 201500014
	WIDER. 201000014
EXPIRATION DATE:	Prime Contracts MUST Be Awarded or Negotiated On Or Before 12/31/2015. If NOT, You MUST Reapply.
PROJECT NAME:	ALL PUBLIC WORKS PROJECTS UNDER SEC. 66.0903, STATS-CITY OF MADISON
PROJECT LOCATION	: MADISON CITY, DANE COUNTY, WI
CONTRACTING AGE	NCY: CITY OF MADISON - ENGINEERING
CLASSIFICATION:	Contractors are responsible for correctly classifying their workers. Either call the Department of Workforce Development (DWD) with trade or classification questions or consult DWD's Dictionary of Occupational Classifications & Work Descriptions on the DWD website at: dwd.wisconsin.gov/er/prevailing_wage_rate/Dictionary/dictionary_main.htm.
OVERTIME:	Time and one-half must be paid for all hours worked: over 10 hours per day on prevailing wage projects over 40 hours per calendar week Saturday and Sunday on all of the following holidays: January 1; the last Monday in May; July 4; the 1st Monday in September; the 4th Thursday in November; December 25; The day before if January 1, July 4 or December 25 falls on a Saturday; The day following if January 1, July 4 or December 25 falls on a Sunday. Apply the time and one-half overtime calculation to whichever is higher between the Hourly Basic Rate listed on this project determination or the employee's regular hourly rate of pay. Add any applicable Premium or DOT Premium to the Hourly Basic Rate before calculating overtime.
FUTURE INCREASE:	A DOT Premium (discussed below) may supersede this time and one-half requirement. When a specific trade or occupation requires a future increase, you MUST add the full hourly increase to the "TOTAL" on the effective date(s) indicated for the specific trade or occupation.
PREMIUM PAY:	If indicated for a specific trade or occupation, the full amount of such pay MUST be added to the "HOURLY BASIC RATE OF PAY" indicated for such trade or occupation, whevenever such pay is applicable.
DOT PREMIUM:	This premium only applies to highway and bridge projects owned by the Wisconsin Department of Transportation and to the project type heading "Airport Pavement or State Highway Construction." DO NOT apply the premium calculation under any other project type on this determination.
APPRENTICES:	Pay apprentices a percentage of the applicable journeyperson's hourly basic rate of pay and hourly fringe benefit contributions specified in this determination. Obtain the appropriate percentage from each apprentice's contract or indenture.
SUBJOURNEY:	Subjourney wage rates may be available for some of the trades or occupations indicated below with the exception of laborers, truck drivers and heavy equipment operators. Any employer interested in using a subjourney classification on this project MUST complete Form ERD-10880 and request the applicable wage rate from the Department of Workforce Development PRIOR to using the subjourney worker on this project.

This document **MUST BE POSTED** by the **CONTRACTING AGENCY** in at least one conspicuous and easily accessible place **on the site of the project**. A local governmental unit may post this document at the place normally used to post public notices if there is no common site on the project. This document **MUST** remain posted during the entire time any worker is employed on the project and **MUST** be physically incorporated into the specifications and all contracts and subcontracts. If you have any questions, please write to the Equal Rights Division, Labor Standards Bureau, P.O. Box 8928, Madison, Wisconsin 53708 or call (608) 266-6861.

The following statutory provisions apply to local governmental unit projects of public works and are set forth below pursuant to the requirements of s. 66.0903(8), Stats.

- s. 66.0903 (1) (f) & s. 103.49 (1) (c) "PREVAILING HOURS OF LABOR" for any trade or occupation in any area means 10 hours per day and 40 hours per week and may not include any hours worked on a Saturday or Sunday or on any of the following holidays:
 - 1. January 1.
 - 2. The last Monday in May.
 - 3. July 4.
 - 4. The first Monday in September.
 - 5. The 4th Thursday in November.
 - 6. December 25.
 - 7. The day before if January 1, July 4 or December 25 falls on a Saturday.
 - 8. The day following if January 1, July 4 or December 25 falls on a Sunday.

s. 66.0903 (10) RECORDS; INSPECTION; ENFORCEMENT.

(a) Each contractor, subcontractor, or contractor's or subcontractor's agent performing work on a project of public works that is subject to this section shall keep full and accurate records clearly indicating the name and trade or occupation of every person performing the work described in sub. (4) and an accurate record of the number of hours worked by each of those persons and the actual wages paid for the hours worked.

s. 66.0903 (11) LIABILITY AND PENALTIES.

- (a) 1. Any contractor, subcontractor, or contractor's or subcontractor's agent who fails to pay the prevailing wage rate determined by the department under sub. (3) or who pays less than 1.5 times the hourly basic rate of pay for all hours worked in excess of the prevailing hours of labor is liable to any affected employee in the amount of his or her unpaid wages or his or her unpaid overtime compensation and in an additional amount as liquidated damages as provided under subd. 2., 3., whichever is applicable.
- 2. If the department determines upon inspection under sub. (10) (b) or (c) that a contractor, subcontractor, or contractor's or subcontractor's agent has failed to pay the prevailing wage rate determined by the department under sub. (3) or has paid less than 1.5 times the hourly basic rate of pay for all hours worked in excess of the prevailing hours of labor, the department shall order the contractor to pay to any affected employee the amount of his or her unpaid wages or his or her unpaid overtime compensation and an additional amount equal to 100 percent of the amount of those unpaid wages or that unpaid overtime compensation as liquidated damages within a period specified by the department in the order.
- 3. In addition to or in lieu of recovering the liability specified in subd. 1. as provided in subd. 2., any employee for and in behalf of that employee and other employees similarly situated may commence an action to recover that liability in any court of competent jurisdiction. If the court finds that a contractor, subcontractor, or contractor's or subcontractor's agent has failed to pay the prevailing wage rate determined by the department under sub. (3) or has paid less than 1.5 times the hourly basic rate of pay for all hours worked in excess of the prevailing hours of labor, the court shall order the contractor, subcontractor, or agent to pay to any affected employee the amount of his or her unpaid wages or his or her unpaid overtime compensation and an additional amount equal to 100 percent of the amount of those unpaid wages or that unpaid overtime compensation as liquidated damages.
- 5. No employee may be a party plaintiff to an action under subd. 3. unless the employee consents in writing to become a party and the consent is filed in the court in which the action is brought. Notwithstanding s. 814.04 (1), the court shall, in addition to any judgment awarded to the plaintiff, allow reasonable attorney fees and costs to be paid by the defendant.

BUILDING OR HEAVY CONSTRUCTION

Includes sheltered enclosures with walk-in access for the purpose of housing persons, employees, machinery, equipment or supplies and non-sheltered work such as canals, dams, dikes, reservoirs, storage tanks, etc. A sheltered enclosure need not be "habitable" in order to be considered a building. The installation of machinery and/or equipment, both above and below grade level, does not change a project's character as a building. On-site grading, utility work and landscaping are included within this definition. Residential buildings of four (4) stories or less, agricultural buildings, parking lots and driveways are NOT included within this definition.

	SKILLED TRADES			***
CODE	Fringe Benefits Must Be Paid On <u>All</u> Hours Worked TRADE OR OCCUPATION	HOURLY BASIC RATE OF PAY \$	HOURLY FRINGE BENEFITS \$	<u>TOTAL</u> \$
101	Acoustic Ceiling Tile Installer Future Increase(s): Add \$1.42/hr on 6/1/2015; Add \$1.42/hr on 6/1/2016.	32.72	16.00	48.72
102	Boilermaker Future Increase(s): Add \$1.50/hr. on 01/01/2016	33.35	28.24	61.59
103	Bricklayer, Blocklayer or Stonemason Future Increase(s): Add \$1.40 on 06/01/2015; Add \$1.45 on 06/06/2016 Premium Increase(s): DOT PREMIUM: Pay two times the hourly basic rate on Sunday, New Year's Day, Memorial Day, Independence Day, Labor Day, Thanksgiving Day & Christmas Day.	32.82	18.66	51.48
104	Cabinet Installer Future Increase(s): Add \$1.42/hr on 6/1/2015; Add \$1.42/hr on 6/1/2016.	32.72	16.00	48.72
105	Carpenter Future Increase(s): Add \$1.42/hr on 6/1/2015; Add \$1.42/hr on 6/1/2016. Premium Increase(s): DOT PREMIUM: Pay two times the hourly basic rate on Sunday, New Year's Day, Memorial Day, Independence Day, Labor Day, Thanksgiving Day & Christmas Day.	32.72	16.00	48.72
106	Carpet Layer or Soft Floor Coverer Future Increase(s): Add \$1.42/hr on 6/1/2015; Add \$1.42/hr on 6/1/2016.	32.72	16.00	48.72
107	Cement Finisher	31.98	12.04	44.02
108	Drywall Taper or Finisher	26.05	18.23	44.28
109	Future Increase(s): Add \$1.20/hr on 6/1/15; Add \$1.25/hr on 6/1/16. Premium Increase(s): DOT PREMIUM: Pay two times the hourly basic rate on Sunday, New Year's Day, Memorial Day, Independence Day, Labor Day, Thanksgiving Day & Christmas Day.	34.82	19.67	54.49
110	Elevator Constructor	43.84	27.09	70.93

CODE	Fringe Benefits Must Be Paid On <u>All</u> Hours Worked TRADE OR OCCUPATION	HOURLY BASIC RATE <u>OF PAY</u> \$	HOURLY FRINGE BENEFITS	TOTAL \$
111	Fence Erector	18.00	6.09	24.09
112	Fire Sprinkler Fitter	36.79	18.81	55.60
113	Glazier Future Increase(s): Add \$.75/hr eff. 06/01/2015; Add \$.90/hr eff. 06/01/2016	37.07	14.42	51.49
114	Heat or Frost Insulator	33.43	25.81	59.24
115	Insulator (Batt or Blown) Future Increase(s): Add \$1.42/hr on 6/1/2015; Add \$1.42/hr on 6/1/2016.	32.72	16.00	48.72
116	Ironworker	31.50	20.01	51.51
117	Lather	31.40	15.90	47.30
118	Line Constructor (Electrical)	39.50	17.73	57.23
119	Marble Finisher	16.25	2.32	18.57
120	Marble Mason	32.09	18.04	50.13
121	Metal Building Erector	19.05	8.08	27.13
122	Millwright Future Increase(s): Add \$1.47/hr on 6/1/2015; Add \$1.47/hr on 6/1/2016.	34.44	16.07	50.51
123	Overhead Door Installer	27.46	1.98	29.44
124	Painter	25.75	16.60	42.35
125	Pavement Marking Operator	30.10	17.34	47.44
126	Piledriver Future Increase(s): Add \$1.50/hr on 6/1/2015; Add \$1.60/hr on 6/1/2016. Premium Increase(s): Add \$.65/hr for Piledriver Loftsman; Add \$.75/hr for Sheet Piling Loftsman. DOT PREMIUM: Pay two times the hourly basic rate on Sunday, New Year's Day, Memorial Day, Independence Day, Labor Day, Thanksgiving Day & Christmas Day.	30.11	26.51	56.62
127	Pipeline Fuser or Welder (Gas or Utility)	30.83	20.89	51.72
129	Plasterer Future Increase(s): Add \$1.56 on 06/01/2015; Add \$1.61 on 06/01/2016; Add\$1.66 on 06/01/2017	32.65	19.36	52.01
130	Plumber Future Increase(s): Add \$1.80 on 6/1/15	37.57	17.47	55.04

CODE	Fringe Benefits Must Be Paid On <u>All</u> Hours Worked TRADE OR OCCUPATION	HOURLY BASIC RATE OF PAY \$	HOURLY FRINGE BENEFITS \$	TOTAL \$
132	Refrigeration Mechanic Future Increase(s): Add \$1.80 on 6/1/15	44.20	18.26	62.46
133	Roofer or Waterproofer	29.40	11.31	40.71
134	Sheet Metal Worker	34.45	22.54	56.99
135	Steamfitter Future Increase(s): Add \$1.80/hr on 6/1/15.	44.20	18.26	62.46
137	Teledata Technician or Installer Premium Increase(s): DOT PREMIUM: Pay two times the hourly basic rate on Sunday, New Year's Day, Memorial Day, Independence Day, Labor Day, Thanksgiving Day & Christmas Day.	22.50	12.74	35.24
138	Temperature Control Installer	42.95	15.04	57.99
139	Terrazzo Finisher	16.25	2.32	18.57
140	Terrazzo Mechanic	31.18	17.35	48.53
141	Tile Finisher	23.85	17.18	41.03
142	Tile Setter	29.81	17.18	46.99
143	Tuckpointer, Caulker or Cleaner	23.60	7.10	30.70
144	Underwater Diver (Except on Great Lakes)	35.40	15.90	51.30
146	Well Driller or Pump Installer	25.32	15.65	40.97
147	Siding Installer	36.17	19.44	55.61
150	Heavy Equipment Operator - ELECTRICAL LINE CONSTRUCTION ONLY	30.16	15.11	45.27
151	Light Equipment Operator -ELECTRICAL LINE CONSTRUCTION ONLY	31.60	26.76	58.36
152	Heavy Truck Driver - ELECTRICAL LINE CONSTRUCTION ONLY	27.65	14.49	42.14
153	Light Truck Driver - ELECTRICAL LINE CONSTRUCTION ONLY	27.83	15.01	42.84
154	Groundman - ELECTRICAL LINE CONSTRUCTION ONLY	21.90	9.83	31.73
	TRUCK DRIVERS			
CODE	Fringe Benefits Must Be Paid On <u>All</u> Hours Worked TRADE OR OCCUPATION	HOURLY BASIC RATE OF PAY \$	HOURLY FRINGE BENEFITS \$	TOTAL \$
201	Single Axle or Two Axle	32.89	18.96	51.85
203	Three or More Axle	18.00	21.99	39.99

	Fringe Benefits Must Be Paid On <u>All</u> Hours Worked	HOURLY	HOURLY	
CODE	TRADE OR OCCUPATION	BASIC RATE OF PAY \$	FRINGE BENEFITS \$	TOTAL \$.
204	Articulated, Euclid, Dumptor, Off Road Material Hauler Future Increase(s): Add \$1.60/hr on 6/2/2015; Add \$1.60/hr on 6/3/2016.	33.69	19.78	53.47
205	Pavement Marking Vehicle	20.85	11.02	31.87
207	Truck Mechanic	18.00	21.99	39.99
	LABORERS			
<u>CODE</u>	Fringe Benefits Must Be Paid On <u>All</u> Hours Worked TRADE OR OCCUPATION	HOURLY BASIC RATE OF PAY \$	HOURLY FRINGE BENEFITS \$	TOTAL \$
301	General Laborer Future Increase(s): Add \$1.35/hr eff. 06/01/2015; Add \$1.25/hr eff. 06/06/2016 Premium Increase(s): Add \$1.00/hr for certified welder; Add \$.25/hr for mason tender	24.97	15.12	40.09
302	Asbestos Abatement Worker	18.00	9.58	27.58
303	Landscaper	18.75	10.26	29.01
310	Gas or Utility Pipeline Laborer (Other Than Sewer and Water)	21.55	14.14	35.69
311	Fiber Optic Laborer (Outside, Other Than Concrete Encased) Premium Increase(s): DOT PREMIUMS: Pay two times the hourly basic rate on New Year's Day, Memorial Day, Independence Day, Labor Day, Thanksgiving Day & Christmas Day.	18.82	14.16	32.98
314	Railroad Track Laborer	14.50	5.29	19.79
315	Final Construction Clean-Up Worker Future Increase(s): Add \$1.35/hr eff. 06/01/2015; Add \$1.25/hr eff. 06/06/2016	24.97	15.12	40.09

Certification (CCO).

HEAVY EQUIPMENT OPERATORS SITE PREPARATION, UTILITY OR LANDSCAPING WORK ONLY

	Fringe Benefits Must Be Paid On <u>All</u> Hours Worked	HOURLY BASIC RATE	HOURLY FRINGE	
CODE	TRADE OR OCCUPATION	OF PAY \$	<u>BENEFITS</u> \$	TOTAL \$
501	Air Track, Rotary or Percussion Drilling Machine &/or Hammers, Blaster; Asphalt Milling Machine; Boring Machine (Directional, Horizontal or Vertical); Backhoe (Track Type) Having a Mfgr's Rated Capacity of 130,000 Lbs. or Over; Backhoe (Track Type) Having a Mfgr's Rated Capacity of Under 130,000 Lbs., Backhoe (Mini, 15,000 Lbs. & Under); Bulldozer or Endloader (Over 40 hp); Compactor (Self-Propelled 85 Ft Total Drum Width & Over, or Tractor Mounted, Towed & Light Equipment); Concrete Batch Plant, Batch Hopper; Concrete Breaker (Large, Auto, Vibratory/Sonic, Manual or Remote); Crane, Shovel, Dragline, Clamshells; Forklift (Machinery Moving or Steel Erection, 25 Ft & Over); Gradall (Cruz-Aire Type); Grader or Motor Patrol; Master Mechanic; Mechanic or Welder; Robotic Tool Carrier (With or Without Attachments); Scraper (Self Propelled or Tractor Drawn) 5 cu yds or More Capacity; Tractor or Truck Mounted Hydraulic Backhoe; Tractor or Truck Mounted Hydraulic Crane (10 Tons or Under); Tractor (Scraper, Dozer, Pusher, Loader); Trencher (Wheel Type or Chain Type Having Over 8 Inch Bucket). Future Increase(s): Add \$1.60/hr on 6/2/2015; Add \$1.60/hr on 6/3/2016.		19.78	53.47
502	Backfiller; Broom or Sweeper; Bulldozer or Endloader (Under 40 hp); Environmental Burner; Forestry Equipment, Timbco, Tree Shear, Tub Grinder, Processor; Jeep Digger; Screed (Milling Machine); Skid Rig; Straddle Carrier or Travel Lift; Stump Chipper; Trencher (Wheel Type or Chain Type Having 8 Inch Bucket & Under). Future Increase(s): Add \$1.60/hr on 6/2/2015; Add \$1.60/hr on 6/3/2016.	33.69	19.78	53.47
503	Air Compressor (&/or 400 CFM or Over); Augers (Vertical & Horizontal); Compactor (Self-Propelled 84 Ft Total Drum Width & Under, or Tractor Mounted, Towed & Light Equipment); Crusher, Screening or Wash Plant; Farm or Industrial Type Tractor; Forklift; Generator (&/or 150 KW or Over); Greaser; High Pressure Utility Locating Machine (Daylighting Machine); Mulcher; Oiler; Post Hole Digger or Driver; Pump (3 Inch or Over) or Well Points; Refrigeration Plant or Freeze Machine; Rock, Stone Breaker; Skid Steer Loader (With or Without Attachments); Vibratory Hammer or Extractor, Power Pack. Future Increase(s): Add \$1.60/hr on 6/2/2015; Add \$1.60/hr on 6/3/2016.	31.62	19.78	51.40
504	Work Performed on the Great Lakes Including Diver; Wet Tender or Hydraulic Dredge Engineer.	41.65	21.71	63.36
505	Work Performed on the Great Lakes Including Crane or Backhoe Operator; Assistant Hydraulic Dredge Engineer; Hydraulic Dredge Leverman or Diver's Tender; Mechanic or Welder; 70 Ton & Over Tug Operator. Premium Increase(s): Add \$.50/hr for Friction Crane, Lattice Boom or Crane	41.65	21.71	63.36

lo _g	Fringe Benefits Must Be Paid On <u>All</u> Hours Worked	HOURLY	HOURLY	
CODE	TRADE OR OCCUPATION	BASIC RATE OF PAY \$	FRINGE <u>BENEFITS</u> \$	TOTAL \$
506	Work Performed on the Great Lakes Including Deck Equipment Operator or Machineryman (Maintains Cranes Over 50 Tons or Backhoes 115,000 Lbs. or More); Tug, Launch or Loader, Dozer or Like Equipment When Operated on a Barge, Breakwater Wall, Slip, Dock or Scow, Deck Machinery.	35.72	17.85	53.57
507	Work Performed on the Great Lakes Including Deck Equipment Operator, Machineryman or Fireman (Operates 4 Units or More or Maintains Cranes 50 Tons or Under or Backhoes 115,000 Lbs. or Under); Deck Hand, Deck Engineer or Assistant Tug Operator; Off Road Trucks - Great Lakes ONLY.		20.40	55.86
	HEAVY EQUIPMENT OPERATORS EXCLUDING SITE PREPARATION, UTILITY, PAVING LA		/ORK	
	Fringe Benefits Must Be Paid On <u>All</u> Hours Worked	HOURLY BASIC RATE	HOURLY FRINGE	
CODE	TRADE OR OCCUPATION	OF PAY \$	BENEFITS \$	<u>TOTAL</u> \$
508	Boring Machine (Directional); Crane, Tower Crane, Pedestal Tower or Derrick, With or Without Attachments, With a Lifting Capacity of Over 100 Tons, Self-Erecting Tower Crane With a Lifting Capacity of Over 4,000 Lbs., Crane With Boom Dollies; Crane, Tower Crane, Pedestal Tower or Derrick, With Boom, Leads &/or Jib Lengths Measuring 176 Ft or Over; Master Mechanic. Future Increase(s): Add \$1.60/hr on 6/2/2015; Add \$1.60/hr on 6/3/2016. Premium Increase(s): Add \$.50/hr for >200 Ton; Add \$1/hr at 300 Ton; Add \$1.50/hr at 400 Ton; Add \$2/hr at 500 Ton & Over.	36.67	19.78	56.45
509	Backhoe (Track Type) Having a Mfgr's Rated Capacity of 130,000 Lbs. or Over; Boring Machine (Horizontal or Vertical); Caisson Rig; Crane, Tower Crane, Portable Tower, Pedestal Tower or Derrick, With or Without Attachments, With a Lifting Capacity of 100 Tons or Under, Self-Erecting Tower Crane With A Lifting Capacity Of 4,000 Lbs. & Under; Crane, Towe Crane, Portable Tower, Pedestal Tower or Derrick, With Boom, Leads &/or Jib Lengths Measuring 175 Ft or Under; Pile Driver; Versi Lifts, Tri-Lifts & Gantrys (20,000 Lbs. & Over). Future Increase(s): Add \$1.60/hr on 6/2/2015; Add \$1.60/hr on 6/3/2016. Premium Increase(s): Add \$.25/hr for all >45 Ton lifting capacity cranes.	35.42 r	19.78	55.20
510	Backhoe (Track Type) Having a Mfgr.'s Rated Capacity of Under 130,000 Lbs., Backhoe (Mini, 15,000 Lbs. & Under); Concrete Bump Cutter, Grinder, Planing or Grooving Machine; Concrete Laser/Screed; Concrete Paver (Slipform); Concrete Pump (Over 46 Meter), Concrete Conveyor (Rotec or Bidwell Type); Concrete Slipform Placer Curb & Gutter Machine; Concrete Spreader & Distributor; Dredge (NOT Performing Work on the Great Lakes); Forklift (Machinery Moving or Steel Erection, 25 Ft & Over); Gradall (Cruz-Aire Type); Hydro-Blaster (10,000 PSI or Over); Milling Machine; Skid Rig; Traveling Crane (Bridge Type). Future Increase(s): Add \$1.60/hr on 6/2/2015; Add \$1.60/hr on 6/3/2016.		19.78	54.00

	Fringe Benefits Must Be Paid On <u>All</u> Hours Worked	HOURLY BASIC RATE	HOURLY FRINGE	
CODE	TRADE OR OCCUPATION	OF PAY	BENEFITS \$	<u>TOTAL</u> \$
511	Air, Track, Rotary or Percussion Drilling Machine &/or Hammers, Blaster; Bulldozer or Endloader (Over 40 hp); Compactor (Self-Propelled 85 Ft Total Drum Width & Over, or Tractor Mounted, Towed & Light Equipment); Concrete Pump (46 Meter & Under), Concrete Conveyor (Rotec or Bidwell Type); Crane (Carry Deck, Mini) or Truck Mounted Hydraulic Crane (10 Tons or Under); Environmental Burner; Gantrys (Under 20,000 Lbs.); Grader or Motor Patrol; High Pressure Utility Locating Machine (Daylighting Machine); Manhoist; Material or Stack Hoist; Mechanic or Welder; Railroad Track Rail Leveling Machine, Tie Placer, Extractor, Tamper, Stone Leveler or Rehabilitation Equipment; Roller (Over 5 Ton); Scraper (Self Propelled or Tractor Drawn) 5 cu yd or More Capacity; Screed (Milling Machine); Sideboom; Straddle Carrier or Travel Lift; Tining or Curing Machine; Tractor (Scraper, Dozer, Pusher, Loader); Tractor or Truck Mounted Hydraulic Backhoe; Tractor or Truck Mounted Hydraulic Crane (10 Tons or Under); Trencher (Wheel Type or Chain Type Having Over 8-Inch Bucket). Future Increase(s): Add \$1.60/hr on 6/2/2015; Add \$1.60/hr on 6/3/2016.	33.69	19.78	53.47
512	Backfiller; Broom or Sweeper; Bulldozer or Endloader (Under 40 hp); Compactor (Self-Propelled 84 Ft Total Drum Width & Under, or Tractor Mounted, Towed & Light Equipment); Concrete Batch Plant, Batch Hopper; Concrete Breaker (Large, Auto, Vibratory/Sonic, Manual or Remote); Concrete Conveyor System; Concrete Finishing Machine (Road Type); Fireman (Pile Driver & Derrick NOT Performing Work on the Great Lakes); Grout Pump; Hoist (Tugger, Automatic); Industrial Locomotives; Jeep Digger; Lift Slab Machine; Mulcher; Roller (Rubber Tire, 5 Ton or Under); Screw or Gypsum Pumps; Stabilizing or Concrete Mixer (Self-Propelled or 14S or Over); Stump Chipper; Trencher (Wheel Type or Chain Type Having 8-Inch Bucket & Under); Winches & A-Frames. Future Increase(s): Add \$1.60/hr on 6/2/2015; Add \$1.60/hr on 6/3/2016.	31.62	19.78	51.40
513	Air Compressor (&/or 400 CFM or Over); Air, Electric or Hydraulic Jacking System; Augers (Vertical & Horizontal); Boatmen (NOT Performing Work on the Great Lakes); Boiler (Temporary Heat); Crusher, Screening or Wash Plant; Elevator; Farm or Industrial Type Tractor; Fireman (Asphalt Plant NOT Performing Work on the Great Lakes); Forklift; Generator (&/or 150 KW or Over); Greaser; Heaters (Mechanical); Loading Machine (Conveyor); Oiler; Post Hole Digger or Driver; Prestress Machine; Pump (3 Inch or Over) or Well Points; Refrigeration Plant or Freeze Machine; Robotic Tool Carrier (With or Without Attachments); Rock, Stone Breaker; Skid Steer Loader (With or Without Attachments); Vibratory Hammer or Extractor, Power Pack. Future Increase(s): Add \$1.60/hr on 6/2/2015; Add \$1.60/hr on 6/3/2016.	30.99	19.78	50.77
514	Gas or Utility Pipeline, Except Sewer & Water (Primary Equipment). Future Increase(s): Add \$1/hr on 6/1/2015; Add \$1/hr on 5/30/2016.	36.34	22.14	58.48
515	Gas or Utility Pipeline, Except Sewer & Water (Secondary Equipment). Future Increase(s): Add \$1.65/hr on 6/1/2015.	33.12	19.35	52.47
516	Fiber Optic Cable Equipment	28.89	17.95	46.84

SEWER, WATER OR TUNNEL CONSTRUCTION

Includes those projects that primarily involve public sewer or water distribution, transmission or collection systems and related tunnel work (excluding buildings).

	SKILLED TRADES			
<u>CODE</u>	Fringe Benefits Must Be Paid On <u>All</u> Hours Worked TRADE OR OCCUPATION	HOURLY BASIC RATE <u>OF PAY</u> \$	HOURLY FRINGE BENEFITS \$	TOTAL \$
103	Bricklayer, Blocklayer or Stonemason	32.09	18.04	50.13
105	Carpenter Future Increase(s): Add \$1.50/hr on 6/1/2015; Add \$1.65/hr on 6/1/2016. Premium Increase(s): DOT PREMIUM: Pay two times the hourly basic rate on Sunday, New Year's Day, Memorial Day, Independence Day, Labor Day, Thanksgiving Day & Christmas Day.	34.13	20.61	54.74
107	Cement Finisher Future Increase(s): Add \$1.87 on 6/1/15; Add \$1.75 on 6/1/16. Premium Increase(s): DOT PREMIUMS: 1) Pay two times the hourly basic rate on Sunday, New Year's Day, Memorial Day, Independence Day, Labor Day, Thanksgiving Day & Christmas Day. 2) Add \$1.40/hr when the Wisconsin Department of Transportation or responsible governing agency requires that work be performed at night under artificial illumination with traffic control and the work is completed after sunset and before sunrise.	35.18	16.78	51.96
109	Electrician Premium Increase(s): DOT PREMIUM: Pay two times the hourly basic rate on Sunday, New Year's Day, Memorial Day, Independence Day, Labor Day, Thanksgiving Day & Christmas Day.	33.93	22.77	56.70
111	Fence Erector	18.00	6.09	24.09
116	Ironworker	31.50	20.01	51.51
118	Line Constructor (Electrical)	39.50	17.73	57.23
125	Pavement Marking Operator	30.10	17.34	47.44
126	Piledriver	29.56	25.71	55.27
130	Plumber	21.50	0.00	21.50
135	Steamfitter	42.95	17.81	60.76
137	Teledata Technician or Installer	22.25	12.24	34.49
143	Tuckpointer, Caulker or Cleaner	23.60	7.10	30.70
144	Underwater Diver (Except on Great Lakes)	35.40	15.90	51.30

Ş	Fringe Benefits Must Be Paid On <u>All</u> Hours Worked	HOURLY	HOURLY	
CODE	TRADE OR OCCUPATION	BASIC RATE OF PAY \$	FRINGE <u>BENEFITS</u> \$	TOTAL \$
146	Well Driller or Pump Installer	25.32	15.65	40.97
150	Heavy Equipment Operator - ELECTRICAL LINE CONSTRUCTION ONLY	35.55	15.57	51.12
151	Light Equipment Operator -ELECTRICAL LINE CONSTRUCTION ONLY	31.60	15.19	46.79
152	Heavy Truck Driver - ELECTRICAL LINE CONSTRUCTION ONLY	27.65	13.44	41.09
153	Light Truck Driver - ELECTRICAL LINE CONSTRUCTION ONLY	25.68	13.28	38.96
154	Groundman - ELECTRICAL LINE CONSTRUCTION ONLY	21.75	12.97	34.72
	TRUCK DRIVERS		and the state of t	
	Fringe Benefits Must Be Paid On <u>All</u> Hours Worked	HOURLY	HOURLY	
CODE	TRADE OR OCCUPATION	HOURLY BASIC RATE OF PAY \$	HOURLY FRINGE BENEFITS \$	TOTAL \$
201	Single Axle or Two Axle Future Increase(s): Add \$1.15/hr on 6/1/2015. Premium Increase(s): DOT PREMIUM: Pay two times the hourly basic rate on Sunday, New Year's Day, Memorial Day, Independence Day, Labor Day, Thanksgiving Day & Christmas Day.	25.18	18.31	43.49
203	Three or More Axle	19.50	4.97	24.47
204	Articulated, Euclid, Dumptor, Off Road Material Hauler	32.89	18.96	51.85
205	Pavement Marking Vehicle	20.85	11.02	31.87
207	Truck Mechanic	19.50	4.97	24.47
	LABORERS			
CODE	Fringe Benefits Must Be Paid On <u>All</u> Hours Worked TRADE OR OCCUPATION	HOURLY BASIC RATE OF PAY \$	HOURLY FRINGE BENEFITS \$	TOTAL \$
301	General Laborer Future Increase(s): Add \$1.35/hr eff. 06/01/2015; Add \$1.25/hr eff. 06/06/2016 Premium Increase(s): Add \$.20 for blaster, bracer, manhole builder, caulker, bottomman and power tool; Add \$.55 for pipelayer; Add \$1.00 for tunnel work 0-15 lbs. compressed air; Add \$2.00 for over 15-30 lbs. compressed air; Add \$3.00 for over 30 lbs. compressed air.	26.34	15.13	41.47
303	Landscaper	39.43	0.00	39.43

CODE	Fringe Benefits Must Be Paid On <u>All</u> Hours Worked TRADE OR OCCUPATION	HOURLY BASIC RATE OF PAY	HOURLY FRINGE BENEFITS \$	TOTAL \$
304	Flagperson or Traffic Control Person	31.95	0.00	31.95
311	Fiber Optic Laborer (Outside, Other Than Concrete Encased)	18.33	13.65	31.98
314	Railroad Track Laborer	14.50	5.29	19.79
170.03.77.77	HEAVY EQUIPMENT OPERATORS SEWER, WATER OR TUNNEL WOR			
CODE	Fringe Benefits Must Be Paid On <u>All</u> Hours Worked <u>TRADE OR OCCUPATION</u>	HOURLY BASIC RATE OF PAY	HOURLY FRINGE BENEFITS	TOTAL \$
521	Backhoe (Track Type) Having a Mfgr.'s Rated Capacity of 130,000 Lbs. or Over; Caisson Rig; Crane, Tower Crane, Pedestal Tower or Derrick, With Boom, Leads &/or Jib Lengths Measuring 176 Ft or Over; Crane, Tower Crane, Pedestal Tower or Derrick, With or Without Attachments, With a Lifting Capacity of Over 100 Tons, Self-Erecting Tower Crane With a Lifting Capacity Of Over 4,000 Lbs., Crane With Boom Dollies; Master Mechanic; Pile Driver. Future Increase(s): Add \$1.55/hr on 6/1/2015. Premium Increase(s): Add \$.25/hr for operating tower crane.	\$ 37.24	20.10	57.34
522	Backhoe (Track Type) Having a Mfgr.'s Rated Capacity of Under 130,000 Lbs., Backhoe (Mini, 15,000 Lbs. & Under); Boring Machine (Directional); Concrete Bump Cutter, Grinder, Planing or Grooving Machine; Concrete Laser/Screed; Concrete Paver (Slipform); Concrete Pump (Over 46 Meter), Concrete Conveyor (Rotec or Bidwell Type); Concrete Spreader & Distributor; Crane, Tower Crane, Portable Tower, Pedestal Tower or Derrick, With Boom, Leads &/or Jib Lengths Measuring 175 Ft or Under; Crane, Tower Crane, Portable Tower, Pedestal Tower or Derrick, With or Without Attachments, With a Lifting Capacity of 100 Tons or Under, Self-Erecting Tower Crane With a Lifting Capacity of 4,000 Lbs. & Under; Dredge (NOT Performing Work on the Great Lakes); Milling Machine; Skick Rig; Telehandler; Traveling Crane (Bridge Type). Future Increase(s): Add \$1.60/hr on 6/2/2015; Add \$1.60/hr on 6/3/2016.		19.78	54.00
523	Air Track, Rotary or Percussion Drilling Machine &/or Hammers, Blaster; Boring Machine (Horizontal or Vertical); Bulldozer or Endloader (Over 40 hp); Crane (Carry Deck, Mini) or Truck Mounted Hydraulic Crane (10 Tons or Under); Concrete Pump (46 Meter & Under), Concrete Conveyor (Roter or Bidwell Type); Concrete Slipform Placer Curb & Gutter Machine; Gradall (Cruz-Aire Type); Grader or Motor Patrol; Hydro-Blaster (10,000 PSI or Over); Manhoist; Material or Stack Hoist; Mechanic or Welder; Roller (Over 5 Ton); Scraper (Self Propelled or Tractor Drawn) 5 cu yd or More Capacity; Screed (Milling Machine); Sideboom; Straddle Carrier or Travel Lift; Tractor (Scraper, Dozer, Pusher, Loader); Tractor or Truck Mounted Hydraulic Backhoe; Tractor or Truck Mounted Hydraulic Crane (10 Tons or Under); Trencher (Wheel Type or Chain Type Having Over 8-Inch Bucket). Future Increase(s): Add \$1.60/hr on 6/2/2015; Add \$1.60/hr on 6/3/2016.		19.78	53.47

9	Fringe Benefits Must Be Paid On <u>All</u> Hours Worked	HOURLY BASIC RATE	HOURLY FRINGE	
CODE	TRADE OR OCCUPATION	OF PAY \$	BENEFITS \$	<u>TOTAL</u> \$
524	Backfiller; Broom or Sweeper; Bulldozer or Endloader (Under 40 hp); Compactor (Self-Propelled 85 Ft Total Drum Width & Over, or Tractor Mounted, Towed & Light Equipment); Concrete Batch Plant, Batch Hopper; Concrete Breaker (Large, Auto, Vibratory/Sonic, Manual or Remote); Concrete Conveyor System; Concrete Finishing Machine (Road Type); Environmental Burner; Fireman (Pile Driver & Derrick NOT Performing Work on the Great Lakes); Forestry Equipment, Timbco, Tree Shear, Tub Grinder, Processor; Hoist (Tugger, Automatic); Grout Pump; Jeep Digger; Lift Slab Machine; Mulcher; Power Subgrader; Pump (3 Inch or Over) or Well Points; Robotic Tool Carrier (With or Without Attachments); Roller (Rubber Tire, 5 Ton or Under); Screw or Gypsum Pumps; Stabilizing or Concrete Mixer (Self-Propelled or 14S or Over); Stump Chipper; Tining or Curing Machine; Trencher (Wheel Type or Chair Type Having 8-Inch Bucket & Under); Winches & A-Frames.	30.82	18.96	49.78
525	Air Compressor (&/or 400 CFM or Over); Air, Electric or Hydraulic Jacking System; Augers (Vertical & Horizontal); Compactor (Self-Propelled 84 Ft Total Drum Width & Under, or Tractor Mounted, Towed & Light Equipment); Crusher, Screening or Wash Plant; Farm or Industrial Type Tractor; Fireman (Asphalt Plant NOT Performing Work on the Great Lakes); Generator (&/or 150 KW or Over); Heaters (Mechanical); High Pressure Utility Locating Machine (Daylighting Machine); Loading Machine (Conveyor); Post Hole Digger or Driver; Refrigeration Plant or Freeze Machine; Rock, Stone Breaker; Skid Steer Loader (With or Without Attachments); Vibratory Hammer or Extractor, Power Pack.	30.69	18.46	49.15
526	Boiler (Temporary Heat); Forklift; Greaser; Oiler.	30.19	18.96	49.15
527	Work Performed on the Great Lakes Including Diver; Wet Tender or Hydraulic Dredge Engineer.	41.65	21.71	63.36
528	Work Performed on the Great Lakes Including 70 Ton & Over Tug Operator; Assistant Hydraulic Dredge Engineer; Crane or Backhoe Operator; Hydraulic Dredge Leverman or Diver's Tender; Mechanic or Welder.	41.65	21.71	63.36
529	Work Performed on the Great Lakes Including Deck Equipment Operator or Machineryman (Maintains Cranes Over 50 Tons or Backhoes 115,000 Lbs. or More); Tug, Launch or Loader, Dozer or Like Equipment When Operated on a Barge, Breakwater Wall, Slip, Dock or Scow, Deck Machinery.	35.72	17.85	53.57
530	Work Performed on the Great Lakes Including Deck Equipment Operator; Machineryman or Fireman (Operates 4 Units or More or Maintains Cranes 50 Tons or Under or Backhoes 115,000 Lbs. or Under), Deck Hand, Deck Engineer or Assistant Tug Operator; Off Road Trucks - Great Lakes ONLY.		20.40	55.86

AIRPORT PAVEMENT OR STATE HIGHWAY CONSTRUCTION

Includes all airport projects (excluding buildings) and all projects awarded by the Wisconsin Department of Transportation (excluding buildings).

S S S		SKILLED TRADES			
105 Carpenter Future Increase(s):	CODE	<u> </u>	BASIC RATE OF PAY	FRINGE BENEFITS	
Future Increase(s):	103	Bricklayer, Blocklayer or Stonemason	32.09	18.04	50.13
Future Increase(s): Add \$1.87 on 6/1/15; Add \$1.75 on 6/1/16.	105	Future Increase(s): Add \$1.42/hr on 6/1/2015; Add \$1.42/hr on 6/1/2016. Premium Increase(s): DOT PREMIUM: Pay two times the hourly basic rate on Sunday, New Year's Day, Memorial Day, Independence	32.72	16.00	48.72
Completed after sunset and before sunrise.	107	Future Increase(s): Add \$1.87 on 6/1/15; Add \$1.75 on 6/1/16. Premium Increase(s): DOT PREMIUMS: 1) Pay two times the hourly basic rate on Sunday, New Year's Day, Memorial Day, Independence Day, Labor Day, Thanksgiving Day & Christmas Day. 2) Add \$1.40/hr when the Wisconsin Department of Transportation or responsible governing agency requires that work be performed at night under	35.18 16.78 51.		
Sunday, New Year's Day, Memorial Day, Independence Day, Labor Day, Thanksgiving Day & Christmas Day. 111 Fence Erector	109	completed after sunset and before sunrise. Electrician Premium Increase(s):	33.93	22.77	56.70
116 Ironworker 31.50 20.01 51.51 118 Line Constructor (Electrical) 39.50 17.73 57.23 124 Painter 26.65 13.10 39.75 125 Pavement Marking Operator 29.22 25.90 55.12 126 Piledriver 33.24 16.00 49.24 Future Increase(s):		Sunday, New Year's Day, Memorial Day, Independence			
Line Constructor (Electrical) 124 Painter 26.65 13.10 39.75 125 Pavement Marking Operator 29.22 25.90 55.12 126 Piledriver Future Increase(s): Add \$1.44/hr on 6/1/2015; Add \$1.44/hr on 6/1/2016. Premium Increase(s): DOT PREMIUM: Pay two times the hourly basic rate on Sunday, New Year's Day, Memorial Day, Independence Day, Labor Day, Thanksgiving Day & Christmas Day.	111	Fence Erector	18.00	6.09	24.09
Painter 26.65 13.10 39.75 Pavement Marking Operator 29.22 25.90 55.12 Piledriver 33.24 16.00 49.24 Future Increase(s): Add \$1.44/hr on 6/1/2015; Add \$1.44/hr on 6/1/2016. Premium Increase(s): DOT PREMIUM: Pay two times the hourly basic rate on Sunday, New Year's Day, Memorial Day, Independence Day, Labor Day, Thanksgiving Day & Christmas Day.	116	Ironworker	31.50	20.01	51.51
Pavement Marking Operator 29.22 25.90 55.12 Piledriver Future Increase(s): Add \$1.44/hr on 6/1/2015; Add \$1.44/hr on 6/1/2016. Premium Increase(s): DOT PREMIUM: Pay two times the hourly basic rate on Sunday, New Year's Day, Memorial Day, Independence Day, Labor Day, Thanksgiving Day & Christmas Day.	118	Line Constructor (Electrical)	39.50	17.73	57.23
Piledriver Survey Future Increase(s): Add \$1.44/hr on 6/1/2015; Add \$1.44/hr on 6/1/2016. Premium Increase(s): DOT PREMIUM: Pay two times the hourly basic rate on Sunday, New Year's Day, Memorial Day, Independence Day, Labor Day, Thanksgiving Day & Christmas Day.	124	Painter	26.65	13.10	39.75
Future Increase(s): Add \$1.44/hr on 6/1/2015; Add \$1.44/hr on 6/1/2016. Premium Increase(s): DOT PREMIUM: Pay two times the hourly basic rate on Sunday, New Year's Day, Memorial Day, Independence Day, Labor Day, Thanksgiving Day & Christmas Day.	125	Pavement Marking Operator	29.22	25.90	55.12
133 Roofer or Waterproofer 29.40 11.31 40.71	126	Future Increase(s): Add \$1.44/hr on 6/1/2015, Add \$1.44/hr on 6/1/2016. Premium Increase(s): DOT PREMIUM: Pay two times the hourly basic rate on Sunday, New Year's Day, Memorial Day, Independence	33.24	16.00	49.24
	133	Roofer or Waterproofer	29.40	11.31	40.71

\$	Fringe Benefits Must Be Paid On <u>All</u> Hours Worked	HOURLY BASIC RATE	HOURLY FRINGE	
CODE	TRADE OR OCCUPATION	OF PAY	BENEFITS \$	<u>TOTAL</u> \$
137	Teledata Technician or Installer	22.25	12.24	34.49
143	Tuckpointer, Caulker or Cleaner	23.60	7.10	30.70
144	Underwater Diver (Except on Great Lakes)	35.40	15.90	51.30
150	Heavy Equipment Operator - ELECTRICAL LINE CONSTRUCTION ONLY	35.55	15.57	51.12
151	Light Equipment Operator -ELECTRICAL LINE CONSTRUCTION ONLY	31.60	15.29	46.89
152	Heavy Truck Driver - ELECTRICAL LINE CONSTRUCTION ONLY	27.65	13.44	41.09
153	Light Truck Driver - ELECTRICAL LINE CONSTRUCTION ONLY	25.68	12.83	38.51
154	Groundman - ELECTRICAL LINE CONSTRUCTION ONLY	21.73	12.17	33.90
	TRUCK DRIVERS	-		
	Fringe Benefits Must Be Paid On <u>All</u> Hours Worked	HOURLY BASIC RATE	HOURLY FRINGE	
CODE	TRADE OR OCCUPATION	OF PAY \$	<u>BENEFITS</u> \$	<u>TOTAL</u> \$
201	Single Axle or Two Axle Future Increase(s): Add \$1.15/hr on 6/1/2015. Premium Increase(s): DOT PREMIUM: Pay two times the hourly basic rate on Sunday, New Year's Day, Memorial Day, Independence Day, Labor Day, Thanksgiving Day & Christmas Day.	25.18	18.31	43.49
203	Three or More Axle Future Increase(s): Add \$1.15/hr on 6/1/2015. Premium Increase(s): DOT PREMIUM: Pay two times the hourly basic rate on Sunday, New Year's Day, Memorial Day, Independence Day, Labor Day, Thanksgiving Day & Christmas Day.	25.28	18.31	43.59
204	Articulated, Euclid, Dumptor, Off Road Material Hauler Future Increase(s): Add \$1.25/hr on 6/1/2015; Add \$1.30/hr on 6/1/2016; Add \$1.25/hr on 6/1/2017. Premium Increase(s): DOT PREMIUMS: 1) Pay two times the hourly basic rate on Sunday, New Year's Day, Memorial Day, Independence Day, Labor Day, Thanksgiving Day & Christmas Day. 2) Add \$1.50/hr night work premium. See DOT'S website for details about the applicability of this night work premium at: http://www.dot.wi.gov/busine ss/civilrights/laborwages/pwc.htm.	30.27	21.15	51.42
205	Pavement Marking Vehicle	23.16	21.13	44.29
206	Shadow or Pilot Vehicle	24.37	17.77	42.14

Premium Increase(s):

207	Truck Mechanic	24.52	17.77	42.29
	LABORERS			
	Fringe Benefits Must Be Paid On <u>All</u> Hours Worked	HOURLY BASIC RATE	HOURLY FRINGE	
CODE	TRADE OR OCCUPATION	OF PAY \$	BENEFITS \$	TOTAL \$
01	General Laborer	30.41	15.14	45.55
	Future Increase(s):			
	Add \$1.05/hr eff. 06/01/2015; Add \$1.00/hr eff.			
	06/01/2016; Add \$1.00/hr eff. 06/01/2017			
	Premium Increase(s):			
	Add \$.10/hr for topman, air tool operator, vibrator or tamper operator (mechanical hand operated), chain saw			
	operator and demolition burning torch laborer; Add			
	\$.15/hr for bituminous worker (raker and luteman),			
	formsetter (curb, sidewalk and pavement) and strike off			
	man; Add \$.20/hr for blaster and powderman; Add			
	\$.25/hr for bottomman; Add \$.35/hr for line and grade			
	specialist; Add \$.45/hr for pipelayer. / DOT PREMIUMS:			
	1) Pay two times the hourly basic rate on Sunday, New			
	Year's Day, Memorial Day, Independence Day, Labor			
	Day, Thanksgiving Day & Christmas Day. 2) Add			
	\$1.25/hr for work on projects involving temporary traffic			
	control setup, for lane and shoulder closures, when			
	work under artificial illumination conditions is necessary			
	as required by the project provisions (including prep			
	time prior to and/or cleanup after such time period).			
02	Asbestos Abatement Worker	18.00	9.58	27.58
03	Landscaper	30.41	15.14	45.55
	Future Increase(s): Add \$1.05/hr eff. 06/01/2015; Add \$1.00/hr eff.			
	06/01/2016; Add \$1.00/hr eff. 06/01/2017			
	Premium Increase(s):			
	DOT PREMIUMS: 1) Pay two times the hourly basic			
	rate on Sunday, New Year's Day, Memorial Day,	÷.	1 (1) (1) (1) (1) (1) (1) (1) (1) (1) (1	
	Independence Day, Labor Day, Thanksgiving Day &			
	Christmas Day. 2) Add \$1.25/hr for work on projects			
	involving temporary traffic control setup, for lane and			
	shoulder closures, when work under artificial illumination			
	conditions is necessary as required by the project			
	provisions (including prep time prior to and/or cleanup			
	after such time period).			
04	Flagperson or Traffic Control Person	26.76	15.14	41.90
	Future Increase(s):			
	Add \$1.05/hr eff. 06/01/2015; Add \$1.00/hr eff.			
	06/01/2016; Add \$1.00/hr eff. 06/01/2017			
	Promium Ingrasco(s):			

ħ,ı	Fringe Benefits Must Be Paid On <u>All</u> Hours Worked	HOURLY BASIC RATE	HOURLY FRINGE	
CODE	TRADE OR OCCUPATION	OF PAY	BENEFITS	TOTAL
	DOT PREMIUMS: 1) Pay two times the hourly basic rate on Sunday, New Year's Day, Memorial Day, Independence Day, Labor Day, Thanksgiving Day & Christmas Day. 2) Add \$1.25/hr when the Wisconsin Department of Transportation or responsible governing agency requires that work be performed at night under artificial illumination with traffic control and the work is completed after sunset and before sunrise.	\$	\$	\$
311	Fiber Optic Laborer (Outside, Other Than Concrete Encased)	18.33	13.65	31.98
314	Railroad Track Laborer	14.50	5.29	19.79
	HEAVY EQUIPMENT OPERATORS AIRPORT PAVEMENT OR STATE HIGHWAY CO			
CODE	Fringe Benefits Must Be Paid On <u>All</u> Hours Worked TRADE OR OCCUPATION	HOURLY BASIC RATE OF PAY	HOURLY FRINGE BENEFITS	<u>TOTAL</u>
		\$	\$	\$
531	Crane, Tower Crane, Pedestal Tower or Derrick, With Boom, Leads &/or Jib Lengths Measuring 176 Ft or Over; Crane, Tower Crane, Pedestal Tower or Derrick, With or Without Attachments, With a Lifting Capacity of Over 100 Tons, Self-Erecting Tower Crane With a Lifting Capacity Of Ove 4,000 Lbs., Crane With Boom Dollies; Traveling Crane (Bridge Type). Future Increase(s): Add \$1.25/hr on 6/1/2015; Add \$1.30/hr on 6/1/2016; Add \$1.25/hr on 6/1/2017. Premium Increase(s): DOT PREMIUMS: 1) Pay two times the hourly basic rate on Sunday, New Year's Day, Memorial Day, Independence Day, Labor Day, Thanksgiving Day & Christmas Day. 2) Add \$1.50/hr night work premium. See DOT'S website for details about the applicability of this night work premium at: http://www.dot.wi.gov/busine ss/civilrights/laborwages/pwc.htm.	37.72 r	21.15	58.87
532	Backhoe (Track Type) Having a Mfgr.'s Rated Capacity of 130,000 Lbs. or Over; Caisson Rig; Crane, Tower Crane, Portable Tower, Pedestal Tower or Derrick, With Boom, Leads &/or Jib Lengths Measuring 175 Ft or Under; Crane, Tower Crane, Portable Tower, Pedestal Tower or Derrick, With or Without Attachments, With a Lifting Capacity of 100 Tons or Under, Self-Erecting Tower Crane With A Lifting Capacity Of 4,000 Lbs., & Under; Dredge (NOT Performing Work on the Great Lakes); Licensed Boat Pilot (NOT Performing Work on the Great Lakes); Pile Driver. Future Increase(s): Add \$1.25/hr on 6/1/2015; Add \$1.30/hr on 6/1/2016; Add \$1.25/hr on 6/1/2017. Premium Increase(s): DOT PREMIUMS: 1) Pay two times the hourly basic rate on Sunday, New Year's Day, Memorial Day, Independence Day, Labor Day, Thanksgiving Day & Christmas Day. 2) Add \$1.50/hr night work premium. See DOT'S website for details about the applicability of this night work premium at: http://www.dot.wi.gov/busine ss/civilrights/laborwages/pwc.htm.		21.15	58.37

	Fringe Benefits Must Be Paid On <u>All</u> Hours Worked	HOURLY BASIC RATE	HOURLY FRINGE		
CODE	TRADE OR OCCUPATION	OF PAY	BENEFITS	TOTAL	
	I,	\$	\$	\$	
533	Air Track, Rotary or Percussion Drilling Machine &/or Hammers, Blaster:	36.72	21 15	57 87	

Asphalt Heater, Planer & Scarifier; Asphalt Milling Machine; Asphalt Screed; Automatic Subgrader (Concrete); Backhoe (Track Type) Having a Mfgr.'s Rated Capacity of Under 130,000 Lbs., Backhoe (Mini, 15,000 Lbs. & Under); Bituminous (Asphalt) Plant & Paver, Screed; Boatmen (NOT Performing Work on the Great Lakes); Boring Machine (Directional, Horizontal or Vertical); Bridge (Bidwell) Paver; Bulldozer or Endloader; Concrete Batch Plant, Batch Hopper, Concrete Breaker (Large, Auto, VIbratory/Sonic, Manual or Remote); Concrete Bump Cutter, Grinder, Planing or Grooving Machine; Concrete Conveyor System; Concrete Laser/Screed: Concrete Paver (Slipform): Concrete Pump. Concrete Conveyor (Rotec or Bidwell Type); Concrete Slipform Placer Curb & Gutter Machine: Concrete Spreader & Distributor: Crane (Carry Deck.) Mini) or Truck Mounted Hydraulic Crane (10 Tons or Under); Crane With a Lifting Capacity of 25 Tons or Under; Forestry Equipment, Timbco, Tree Shear, Tub Grinder, Processor: Gradall (Cruz-Aire Type); Grader or Motor Patrol; Grout Pump; Hydro-Blaster (10,000 PSI or Over); Loading Machine (Conveyor); Material or Stack Hoist; Mechanic or Welder; Milling Machine; Post Hole Digger or Driver; Roller (Over 5 Ton); Scraper (Self Propelled or Tractor Drawn) 5 cu yds or More Capacity; Shoulder Widener; Sideboom; Skid Rig; Stabilizing or Concrete Mixer (Self-Propelled or 14S or Over): Straddle Carrier or Travel Lift; Tractor (Scraper, Dozer, Pusher, Loader); Tractor or Truck Mounted Hydraulic Backhoe; Trencher (Wheel Type or Chain Type); Tube Finisher; Tugger (NOT Performing Work on the Great Lakes); Winches & A-Frames.

Future Increase(s):

Add \$1.25/hr on 6/1/2015; Add \$1.30/hr on 6/1/2016; Add \$1.25/hr on 6/1/2017.

Premium Increase(s):

DOT PREMIUMS: 1) Pay two times the hourly basic rate on Sunday, New Year's Day, Memorial Day, Independence Day, Labor Day, Thanksgiving Day & Christmas Day. 2) Add \$1.50/hr night work premium. See DOT'S website for details about the applicability of this night work premium at: http://www.dot.wi.gov/business/civilrights/laborwages/pwc.htm.

l _á	Fringe Benefits Must Be Paid On <u>All</u> Hours Worked	HOURLY BASIC RATE	HOURLY FRINGE	
CODE	TRADE OR OCCUPATION	OF PAY \$	BENEFITS \$	<u>TOTAL</u> \$
534	Belting, Burlap, Texturing Machine; Broom or Sweeper; Compactor (Self-Propelled or Tractor Mounted, Towed & Light Equipment); Concrete Finishing Machine (Road Type); Environmental Burner; Farm or Industrial Type Tractor; Fireman (Asphalt Plant, Pile Driver & Derrick NOT Performing Work on the Great Lakes); Forklift; Greaser; Hoist (Tugger, Automatic); Jeep Digger; Joint Sawer (Multiple Blade); Launch (NOT Performing Work on the Great Lakes); Lift Slah Machine; Mochanical	36.46	21.15	57.61
	Performing Work on the Great Lakes); Lift Slab Machine; Mechanical Float; Mulcher; Power Subgrader; Robotic Tool Carrier (With or Without Attachments); Roller (Rubber Tire, 5 Ton or Under); Self Propelled Chip Spreader; Shouldering Machine; Skid Steer Loader (With or Without Attachments); Telehandler; Tining or Curing Machine. Future Increase(s): Add \$1.25/hr on 6/1/2015; Add \$1.30/hr on 6/1/2016;			
	Add \$1.25/hr on 6/1/2017.			
	Premium Increase(s): DOT PREMIUMS: 1) Pay two times the hourly basic rate on Sunday, New Year's Day, Memorial Day, Independence Day, Labor Day, Thanksgiving Day & Christmas Day. 2) Add \$1.50/hr night work premium. See DOT'S website for details about the applicability of this night work premium at: http://www.dot.wi.gov/busine ss/civilrights/laborwages/pwc.htm.			
535	Air Compressor (&/or 400 CFM or Over); Air, Electric or Hydraulic Jacking System; Augers (Vertical & Horizontal); Automatic Belt Conveyor & Surge Bin; Boiler (Temporary Heat); Concrete Proportioning Plant; Crusher, Screening or Wash Plant; Generator (&/or 150 KW or Over); Heaters (Mechanical); High Pressure Utility Locating Machine (Daylighting Machine); Mudjack; Oiler, Prestress Machine; Pug Mill; Pump (3 Inch or Over) or Well Points; Rock, Stone Breaker; Screed (Milling Machine); Stump Chipper; Tank Car Heaters; Vibratory Hammer or Extractor, Power Pack.		21.15	57.32
	Future Increase(s): Add \$1.25/hr on 6/1/2015; Add \$1.30/hr on 6/1/2016; Add \$1.25/hr on 6/1/2017.			
	Premium Increase(s): DOT PREMIUMS: 1) Pay two times the hourly basic rate on Sunday, New Year's Day, Memorial Day,			
14	Independence Day, Labor Day, Thanksgiving Day & Christmas Day. 2) Add \$1.50/hr night work premium. See DOT'S website for details about the applicability of this night work premium at: http://www.dot.wi.gov/business/civilrights/laborwages/pwc.htm.			
536	Fiber Optic Cable Equipment.	28.89	17.95	46.84
537	Work Performed on the Great Lakes Including Diver; Wet Tender or Hydraulic Dredge Engineer.	41.65	21.71	63.36
538	Work Performed on the Great Lakes Including 70 Ton & Over Tug Operator; Assistant Hydraulic Dredge Engineer; Crane or Backhoe Operator; Hydraulic Dredge Leverman or Diver's Tender; Mechanic or Welder.	41.65	21.71	63.36

	Fringe Benefits Must Be Paid On <u>All</u> Hours Worked	HOURLY BASIC RATE	HOURLY FRINGE BENEFITS \$. 18
CODE	TRADE OR OCCUPATION	OF PAY \$		TOTAL \$
539	Work Performed on the Great Lakes Including Deck Equipment Operator or Machineryman (Maintains Cranes Over 50 Tons or Backhoes 115,000 Lbs. or More); Tug, Launch or Loader, Dozer or Like Equipment When Operated on a Barge, Breakwater Wall, Slip, Dock or Scow, Deck Machinery.	35.72	17.85	53.57
540	Work Performed on the Great Lakes Including Deck Equipment Operator, Machineryman or Fireman (Operates 4 Units or More or Maintains Cranes 50 Tons or Under or Backhoes 115,000 Lbs. or Under); Deck Hand, Deck Engineer or Assistant Tug Operator; Off Road Trucks-Great Lakes ONLY.		20.40	55.86

LOCAL STREET OR MISCELLANEOUS PAVING CONSTRUCTION

Includes roads, streets, alleys, trails, bridges, paths, racetracks, parking lots and driveways (except residential or agricultural), public sidewalks or other similar projects (excluding projects awarded by the Wisconsin Department of Transportation).

	SKILLED TRADES			
CODE	Fringe Benefits Must Be Paid On <u>All</u> Hours Worked TRADE OR OCCUPATION	HOURLY BASIC RATE OF PAY \$	HOURLY FRINGE BENEFITS \$	<u>TOTAL</u> \$
103	Bricklayer, Blocklayer or Stonemason	32.09	18.04	50.13
105	Carpenter Future Increase(s): Add \$1.42/hr on 6/1/2015; Add \$1.42/hr on 6/1/2016. Premium Increase(s): DOT PREMIUM: Pay two times the hourly basic rate on Sunday, New Year's Day, Memorial Day, Independence Day, Labor Day, Thanksgiving Day & Christmas Day.	32.72	16.00	48.72
107	Future Increase(s): Add \$1.87 on 6/1/15; Add \$1.75 on 6/1/16. Premium Increase(s): DOT PREMIUMS: 1) Pay two times the hourly basic rate on Sunday, New Year's Day, Memorial Day, Independence Day, Labor Day, Thanksgiving Day & Christmas Day. 2) Add \$1.40/hr when the Wisconsin Department of Transportation or responsible governing agency requires that work be performed at night under artificial illumination with traffic control and the work is completed after sunset and before sunrise.	35.18	16.78	51.96
109	Electrician	35.72	19.17	54.89
111	Fence Erector	18.00	6.09	24.09
116	Ironworker	31.50	20.01	51.51
118	Line Constructor (Electrical)	39.50	17.73	57.23
124	Painter	25.75	16.60	42.35
125	Pavement Marking Operator	30.10	17.34	47.44
126	Piledriver	29.56	25.71	55.27
133	Roofer or Waterproofer	29.40	11.31	40.71
137	Teledata Technician or Installer	22.25	12.24	34.49
143	Tuckpointer, Caulker or Cleaner	23.60	7.10	30.70
144	Underwater Diver (Except on Great Lakes)	35.40	15.90	51.30
150	Heavy Equipment Operator - ELECTRICAL LINE CONSTRUCTION ONLY	35.55	15.57	51.12

Premium Increase(s):

	Fringe Benefits Must Be Paid On <u>All</u> Hours Worked	HOURLY	HOURLY	
CODE	TRADE OR OCCUPATION	BASIC RATE OF PAY \$	FRINGE BENEFITS \$	TOTAL \$
151	Light Equipment Operator -ELECTRICAL LINE CONSTRUCTION ONLY	31.60	15.19	46.79
152	Heavy Truck Driver - ELECTRICAL LINE CONSTRUCTION ONLY	27.65	13.44	41.09
153	Light Truck Driver - ELECTRICAL LINE CONSTRUCTION ONLY	25.68	13.28	38.96
154	Groundman - ELECTRICAL LINE CONSTRUCTION ONLY	21.75	12.97	34.72
	TRUCK DRIVERS			
CODE	Fringe Benefits Must Be Paid On <u>All</u> Hours Worked TRADE OR OCCUPATION	HOURLY BASIC RATE OF PAY \$	HOURLY FRINGE BENEFITS \$	TOTAL \$
201	Single Axle or Two Axle Future Increase(s): Add \$1.15/hr on 6/1/2015. Premium Increase(s): DOT PREMIUM: Pay two times the hourly basic rate on Sunday, New Year's Day, Memorial Day, Independence Day, Labor Day, Thanksgiving Day & Christmas Day.	25.18	18.31	43.49
203	Three or More Axle	16.00	0.00	16.00
204	Articulated, Euclid, Dumptor, Off Road Material Hauler Future Increase(s): Add \$1.60/hr on 6/2/2015; Add \$1.60/hr on 6/3/2016.	33.69	19.78	53.47
205	Pavement Marking Vehicle	20.85	11.02	31.87
206	Shadow or Pilot Vehicle	24.37	17.77	42.14
207	Truck Mechanic	16.00	0.00	16.00
	LABORERS			
CODE	Fringe Benefits Must Be Paid On <u>All</u> Hours Worked TRADE OR OCCUPATION	HOURLY BASIC RATE OF PAY	HOURLY FRINGE BENEFITS \$	TOTAL \$
301	General Laborer	29.32	12.44	41.76
303	Landscaper Future Increase(s): Add \$1.05/hr eff. 06/01/2015; Add \$1.00/hr eff. 06/01/2016; Add \$1.00/hr eff. 06/01/2017	30.13	15.14	45.27

Determ	ination No. 201500014			Page 24 of 32
CODE	Fringe Benefits Must Be Paid On <u>All</u> Hours Worked TRADE OR OCCUPATION	HOURLY BASIC RATE OF PAY	HOURLY FRINGE BENEFITS	<u>TOTAL</u>
	DOT PREMIUMS: 1) Pay two times the hourly basic rate on Sunday, New Year's Day, Memorial Day, Independence Day, Labor Day, Thanksgiving Day & Christmas Day. 2) Add \$1.25/hr for work on projects involving temporary traffic control setup, for lane and shoulder closures, when work under artificial illumination conditions is necessary as required by the project provisions (including prep time prior to and/or cleanup after such time period).	\$	\$	\$
304	Flagperson or Traffic Control Person	19.06	14.29	33.35
311	Fiber Optic Laborer (Outside, Other Than Concrete Encased)	18.33	13.65	31.98
314	Railroad Track Laborer	14.50	5.29	19.79
	HEAVY EQUIPMENT OPERAT CONCRETE PAVEMENT OR BRIDG			
	Fringe Benefits Must Be Paid On <u>All</u> Hours Worked	HOURLY BASIC RATE	HOURLY FRINGE	
CODE	TRADE OR OCCUPATION	OF PAY \$	BENEFITS \$	<u>TOTAL</u> \$

37.72

21.15

58.87

Crane, Tower Crane, Pedestal Tower or Derrick, With or Without Attachments, With a Lifting Capacity of Over 100 Tons, Self-Erecting Tower Crane With a Lifting Capacity Of Over 4,000 Lbs., Crane With Boom Dollies; Crane, Tower Crane, Pedestal Tower or Derrick, With Boom, Leads &/or Jib Lengths Measuring 176 Ft or Over; Master Mechanic.

Future Increase(s):

541

Add \$1.25/hr on 6/1/2015; Add \$1.30/hr on 6/1/2016; Add \$1.25/hr on 6/1/2017.

Premium Increase(s):

DOT PREMIUMS: 1) Pay two times the hourly basic rate on Sunday, New Year's Day, Memorial Day, Independence Day, Labor Day, Thanksgiving Day & Christmas Day. 2) Add \$1.50/hr night work premium. See DOT'S website for details about the applicability of this night work premium at: http://www.dot.wi.gov/busine ss/civilrights/laborwages/pwc.htm.

	Fringe Benefits Must Be Paid On <u>All</u> Hours Worked	HOURLY BASIC RATE	HOURLY FRINGE	
CODE	TRADE OR OCCUPATION	OF PAY \$	BENEFITS \$	TOTAL \$
542	Backhoe (Track Type) Having a Mfgr.'s Rated Capacity of 130,000 Lbs. or Over; Caisson Rig; Crane, Tower Crane, Portable Tower, Pedestal Tower or Derrick, With or Without Attachments, With a Lifting Capacity of 100 Tons or Under, Self-Erecting Tower Crane With a Lifting Capacity of 4,000 Lbs. & Under; Crane, Tower Crane Portable Tower, Pedestal Tower or Derrick, With Boom, Leads &/or Jib Lengths Measuring 175 Ft or Under; Dredge (NOT Performing Work on the Great Lakes); Licensed Boat Pilot (NOT Performing Work on the Great Lakes); Pile Driver. Future Increase(s): Add \$1.25/hr on 6/1/2015; Add \$1.30/hr on 6/1/2016; Add \$1.25/hr on 6/1/2017. Premium Increase(s): DOT PREMIUMS: 1) Pay two times the hourly basic rate on Sunday, New Year's Day, Memorial Day, Independence Day, Labor Day, Thanksgiving Day & Christmas Day. 2) Add \$1.50/hr night work premium. See DOT'S website for details about the applicability of this night work premium at: http://www.dot.wi.gov/busine ss/civilrights/laborwages/pwc.htm.		21.15	58.37
543	Air Track, Rotary or Percussion Drilling Machine &/or Hammers, Blaster; Automatic Subgrader (Concrete); Backhoe (Track Type) Having a Mfgr.'s Rated Capacity of Under 130,000 Lbs., Backhoe (Mini, 15,000 Lbs. & Under); Boring Machine (Directional, Horizontal or Vertical); Bridge (Bidwell) Paver; Bulldozer or Endloader; Concrete Batch Plant, Batch Hopper; Concrete Breaker (Large, Auto, Vibratory/Sonic, Manual or Remote); Concrete Bump Cutter, Grinder, Planing or Grooving Machine; Concrete Conveyor System; Concrete Laser/Screed; Concrete Paver (Slipform); Concrete Pump, Concrete Conveyor (Rotec or Bidwell Type); Concrete Slipform Placer Curb & Gutter Machine; Concrete Spreader & Distributor; Crane (Carry Deck, Mini) or Truck Mounted Hydraulic Crane (10 Tons or Under); Crane With a Lifting Capacity of 25 Tons or Under; Forestry Equipment, Timbco, Tree Shear, Tub Grinder, Processor; Gradall (Cruz-Aire Type); Grader or Motor Patrol; Grout Pump; Hydro-Blaster (10,000 PSI or Over); Loading Machine (Conveyor); Manhoist; Material or Stack Hoist; Mechanic or Welder; Milling Machine; Post Hole Digger or Driver; Scraper (Self Propelled or Tractor Drawn) 5 cu yds or More Capacity; Shoulder Widener; Sideboom; Skid Rig; Stabilizing or Concrete Mixer (Self-Propelled or 14S or Over); Straddle Carrier or Travel Lift; Tractor (Scraper, Dozer, Pusher, Loader); Tractor or Truck Mounted Hydraulic Backhoe; Trencher (Wheel Type or Chain Type); Tube Finisher; Tugger (NOT Performing Work on the Great Lakes); Winches & A-Frames.	35.72	17.85	53.57

	Fringe Benefits Must Be Paid On <u>All</u> Hours Worked	HOURLY BASIC RATE	HOURLY FRINGE	
CODE	TRADE OR OCCUPATION	OF PAY \$	<u>BENEFITS</u> \$	<u>TOTAL</u> \$
544	Backfiller; Belting, Burlap, Texturing Machine; Broom or Sweeper; Compactor (Self-Propelled or Tractor Mounted, Towed & Light Equipment); Concrete Finishing Machine (Road Type); Environmental Burner; Farm or Industrial Type Tractor; Fireman (Pile Driver & Derrick NOT Performing Work on the Great Lakes); Forklift; Greaser; Jeep Digger Joint Sawer (Multiple Blade); Launch (NOT Performing Work on the Great Lakes); Lift Slab Machine; Mechanical Float; Mulcher; Power Subgrader; Robotic Tool Carrier (With or Without Attachments); Self Propelled Chip Spreader; Shouldering Machine; Skid Steer Loader (With or Without Attachments); Telehandler; Tining or Curing Machine. Future Increase(s): Add \$1.25/hr on 6/1/2015; Add \$1.30/hr on 6/1/2016; Add \$1.25/hr on 6/1/2017. Premium Increase(s): DOT PREMIUMS: 1) Pay two times the hourly basic rate on Sunday, New Year's Day, Memorial Day, Independence Day, Labor Day, Thanksgiving Day & Christmas Day. 2) Add \$1.50/hr night work premium. See DOT'S website for details about the applicability of this night work premium at: http://www.dot.wi.gov/busine ss/civilrights/laborwages/pwc.htm.		21.15	57.61
545	Air Compressor (&/or 400 CFM or Over); Air, Electric or Hydraulic Jacking System; Automatic Belt Conveyor & Surge Bin; Boiler (Temporary Heat); Concrete Proportioning Plant; Crusher, Screening or Wash Plant; Generator (&/or 150 KW or Over); Heaters (Mechanical); High Pressure Utility Locating Machine (Daylighting Machine); Mudjack; Oiler; Prestress Machine; Pug Mill; Pump (3 Inch or Over) or Well Points; Rock, Stone Breaker; Screed (Milling Machine); Stump Chipper; Tank Car Heaters; Vibratory Hammer or Extractor, Power Pack.	35.17	20.40	55.57
546	Fiber Optic Cable Equipment.	28.89	17.95	46.84
547	Work Performed on the Great Lakes Including Diver; Wet Tender or Hydraulic Dredge Engineer.	41.65	21.71	63.36
548	Work Performed on the Great Lakes Including 70 Ton & Over Tug Operator; Assistant Hydraulic Dredge Engineer; Crane or Backhoe Operator; Hydraulic Dredge Leverman or Diver's Tender; Mechanic or Welder.	41.65	21.71	63.36
549	Work Performed on the Great Lakes Including Deck Equipment Operator or Machineryman (Maintains Cranes Over 50 Tons or Backhoes 115,000 Lbs. or more); Tug, Launch or Loader, Dozer or Like Equipment When Operated on a Barge, Breakwater Wall, Slip, Dock or Scow, Deck Machinery.	35.72	17.85	53.57
550	Work Performed on the Great Lakes Including Deck Equipment Operator; Machineryman or Fireman (Operates 4 Units or More or Maintains Cranes 50 Tons or Under or Backhoes 115,000 Lbs. or Under); Deck Hand, Deck Engineer or Assistant Tug Operator; Off Road Trucks - Great Lakes ONLY.	5	20.40	55.86

HEAVY EQUIPMENT OPERATORS ASPHALT PAVEMENT OR OTHER WORK

CODE	Fringe Benefits Must Be Paid On <u>All</u> Hours Worked TRADE OR OCCUPATION	HOURLY BASIC RATE OF PAY \$	HOURLY FRINGE BENEFITS	TOTAL \$
551	Crane, Tower Crane, Pedestal Tower or Derrick, With or Without Attachments, With a Lifting Capacity of Over 100 Tons, Self Erecting Tower Crane With a Lifting Capacity of Over 4,000 Lbs., Crane With Boom Dollies; Crane, Tower Crane, Pedestal Tower or Derrick, With Boom, Leads and/or Jib Lengths Measuring 176 Ft or Over; Master Mechanic.	36.72	20.40	57.12
552	Backhoe (Track Type) Having a Mfgr.'s Rated Capacity of 130,000 Lbs. or Over; Caisson Rig; Crane, Tower Crane, Portable Tower, Pedestal Tower or Derrick, With or Without Attachments, With a Lifting Capacity of 100 Tons or Under, Self-Erecting Tower Crane With a Lifting Capacity Of 4,000 Lbs. & Under; Crane, Tower Crane, Portable Tower, Pedestal Tower or Derrick, With Boom, Leads &/or Jib Lengths Measuring 175 Ft or Under; Dredge (NOT Performing Work on the Great Lakes); Licensed Boat Pilot (NOT Performing Work on the Great Lakes); Pile Driver. Future Increase(s): Add \$1.25/hr on 6/1/2015; Add \$1.30/hr on 6/1/2016; Add \$1.25/hr on 6/1/2017. Premium Increase(s): DOT PREMIUMS: 1) Pay two times the hourly basic rate on Sunday, New Year's Day, Memorial Day, Independence Day, Labor Day, Thanksgiving Day & Christmas Day. 2) Add \$1.50/hr night work premium. See DOT'S website for details about the applicability of this night work premium at: http://www.dot.wi.gov/busine ss/civilrights/laborwages/pwc.htm.		21.15	58.37
553	Air, Track, Rotary or Percussion Drilling Machine &/or Hammers, Blaster; Asphalt Heater, Planer & Scarifier; Asphalt Milling Machine; Asphalt Screed; Backhoe (Track Type) Having a Mfgr.'s Rated Capacity of Under 130,000 Lbs., Backhoe (Mini, 15,000 Lbs. & Under); Bituminous (Asphalt) Plant & Paver, Screed; Boring Machine (Directional, Horizontal or Vertical); Bulldozer or Endloader; Concrete Breaker (Large, Auto, Vibratory/Sonic, Manual or Remote); Concrete Conveyor System; Concrete Laser/Screed; Concrete Slipform Placer Curb & Gutter Machine; Crane (Carry Deck, Mini) or Truck Mounted Hydraulic Crane (10 Tons or Under); Crane With a Lifting Capacity of 25 Tons or Under; Forestry Equipment, Timbco, Tree Shear, Tub Grinder, Processor; Gradall (Cruz-Aire Type); Grader or Motor Patrol; Hydro-Blaster (10,000 PSI or Over); Loading Machine (Conveyor); Manhoist; Material or Stack Hoist; Mechanic or Welder; Milling Machine; Post Hole Digger or Driver; Railroad Track Rail Leveling Machine, Tie Placer, Extractor, Tamper, Stone Leveler or Rehabilitation Equipment; Roller (Over 5 Ton); Scraper (Self Propelled or Tractor Drawn) 5 cu yds or More Capacity; Shoulder Widener; Sideboom; Skid Rig; Stabilizing or Concrete Mixer (Self-Propelled or 14S or Over); Tractor (Scraper, Dozer, Pusher, Loader); Tractor or Truck Mounted Hydraulic Backhoe; Trencher (Wheel Type or Chain Type); Tube Finisher; Tugger (NOT Performing Work on the Great Lakes); Winches & A-Frames. Future Increase(s): Add \$1.60/hr on 6/2/2015; Add \$1.60/hr on 6/3/2016.	i r	19.78	53.47

e de la composition della comp	Fringe Benefits Must Be Paid On <u>All</u> Hours Worked ODE TRADE OR OCCUPATION		HOURLY		
CODE			FRINGE BENEFITS \$	TOTAL \$	
554	Backfiller; Broom or Sweeper; Compactor (Self-Propelled or Tractor Mounted, Towed & Light Equipment); Concrete Finishing Machine (Road Type); Environmental Burner; Farm or Industrial Type Tractor; Fireman (Asphalt Plant, Pile Driver & Derrick NOT Performing Work on the Great Lakes); Forklift; Greaser; Hoist (Tugger, Automatic); Jeep Digger; Joint Sawer (Multiple Blade); Launch (NOT Performing Work on the Great Lakes); Lift Slab Machine; Mechanical Float; Mulcher; Power Subgrader; Robotic Tool Carrier (With or Without Attachments); Roller (Rubber Tire, 5 Ton or Under); Self-Propelled Chip Spreader; Shouldering Machine; Skid Steer Loader (With or Without Attachments); Telehandler. Future Increase(s): Add \$1.25/hr on 6/1/2015; Add \$1.30/hr on 6/1/2016; Add \$1.25/hr on 6/1/2017.	36.17	20.80	56.97	
555	Air Compressor (&/or 400 CFM or Over); Air, Electric or Hydraulic Jacking System; Augers (Vertical & Horizontal); Automatic Belt Conveyor & Surge Bin; Boiler (Temporary Heat); Crusher, Screening or Wash Plant; Generator (&/or 150 KW or Over); Heaters (Mechanical); High Pressure Utility Locating Machine (Daylighting Machine); Mudjack; Oiler; Prestress Machine; Pug Mill; Pump (3 Inch or Over) or Well Points; Rock, Stone Breaker; Screed (Milling Machine); Stump Chipper; Tank Car Heaters; Vibratory Hammer or Extractor, Power Pack. Future Increase(s): Add \$1.25/hr on 6/1/2015; Add \$1.30/hr on 6/1/2016; Add \$1.25/hr on 6/1/2017. Premium Increase(s): DOT PREMIUMS: 1) Pay two times the hourly basic rate on Sunday, New Year's Day, Memorial Day, Independence Day, Labor Day, Thanksgiving Day & Christmas Day. 2) Add \$1.50/hr night work premium. See DOT'S website for details about the applicability of this night work premium at: http://www.dot.wi.gov/busine ss/civilrights/laborwages/pwc.htm.	36.17	21.15	57.32	
556	Fiber Optic Cable Equipment.	27.89	17.20	45.09	

RESIDENTIAL OR AGRICULTURAL CONSTRUCTION.

Includes single family houses or apartment buildings of no more than four (4) stories in height and all buildings, structures or facilities that are primarily used for agricultural or farming purposes, excluding commercial buildings. For classification purposes, the exterior height of a residential building, in terms of stories, is the primary consideration. All incidental items such as site work, driveways, parking lots, private sidewalks, private septic systems or sewer and water laterals connected to a public system and swimming pools are included within this definition. Residential buildings of five (5) stories and above are NOT included within this definition.

SKILLED TRADES						
CODE	Fringe Benefits Must Be Paid On <u>All</u> Hours Worked TRADE OR OCCUPATION	HOURLY BASIC RATE OF PAY \$	HOURLY FRINGE BENEFITS \$	TOTAL \$		
101	Acoustic Ceiling Tile Installer	33.07	16.07	49.14		
102	Boilermaker	32.05	28.04	60.09		
103	Bricklayer, Blocklayer or Stonemason Future Increase(s): Add \$1.40 on 06/01/2015; Add \$1.45 on 06/06/2016 Premium Increase(s): DOT PREMIUM: Pay two times the hourly basic rate on Sunday, New Year's Day, Memorial Day, Independence Day, Labor Day, Thanksgiving Day & Christmas Day.	32.82	18.66	51.48		
104	Cabinet Installer	34.42	0.00	34.42		
105	Carpenter	31.40	2.01	33.41		
106	Carpet Layer or Soft Floor Coverer	30.00	0.00	30.00		
107	Cement Finisher	24.08	0.00	24.08		
108	Drywall Taper or Finisher	8.50	0.00	8.50		
109	Electrician	20.00	6.62	26.62		
110	Elevator Constructor	23.26	0.00	23.26		
111	Fence Erector	16.00	3.76	19.76		
112	Fire Sprinkler Fitter	39.00	18.00	57.00		
113	Glazier Future Increase(s): Add \$.75/hr eff. 06/01/2015; Add \$.90/hr eff. 06/01/2016	37.07	14.42	51.49		
114	Heat or Frost Insulator	33.43	25.81	59.24		
115	Insulator (Batt or Blown)	23.00	10.55	33.55		
116	Ironworker	31.50	20.01	51.51		
117	Lather	31.40	2.01	33.41		
119	Marble Finisher	16.25	2.32	18.57		
120	Marble Mason	32.09	18.04	50.13		

Pavement Marking Vehicle

Truck Mechanic

205

207

Dotom	IIIIauon No. 201300014			age 50 01 52	
	Fringe Benefits Must Be Paid On All Hours Worked	HOURLY BASIC RATE	HOURLY FRINGE	TOTAL	
CODE	TRADE OR OCCUPATION	OF PAY \$	<u>BENEFITS</u> \$	<u>TOTAL</u> \$	
121	Metal Building Erector	18.00	5.88	23.88	
123	Overhead Door Installer	16.65	1.03	17.68	
124	Painter	25.75	8.94	34.69	
125	Pavement Marking Operator	18.75	2.47	21.22	
129	Plasterer	25.00	10.45	35.45	
130	Plumber	30.00	10.44	40.44	
132	Refrigeration Mechanic	17.00	13.56	30.56	
133	Roofer or Waterproofer	15.00	1.37	16.37	
134	Sheet Metal Worker	22.54	5.20	27.74	
135	Steamfitter	23.62	16.12 28.48 1.62	39.74	
137	Teledata Technician or Installer	18.00		46.48	
138	Temperature Control Installer	22.00		23.62	
139	Terrazzo Finisher	16.25	2.32	18.57	
140	Terrazzo Mechanic	30.71	16.52	47.23	
141	Tile Finisher	23.85	17.18	41.03	
142	Tile Setter Future Increase(s): Add \$1.40/hr on 6/01/2015; Add \$1.45/hr on 6/06/2016.	31.55	18.26	49.81	
143	Tuckpointer, Caulker or Cleaner	14.00	8.75	22.75	
146	Well Driller or Pump Installer	12.75	9.50	22.25	
147	Siding Installer	17.25	0.00	17.25	
	TRUCK DRIVERS				
	Fringe Benefits Must Be Paid On <u>All</u> Hours Worked	HOURLY	HOURLY		
CODE	TRADE OR OCCUPATION	BASIC RATE OF PAY \$	FRINGE <u>BENEFITS</u> \$	TOTAL \$	
201	Single Axle or Two Axle	16.50	0.00	16.50	
203	Three or More Axle	18.00	2.44	20.44	

20.85

18.00

11.02

2.44

31.87

20.44

1	Δ	R	0	R	E	D	S
	м	п		•	_	К	

CODE	Fringe Benefits Must Be Paid On <u>All</u> Hours Worked <u>TRADE OR OCCUPATION</u>	HOURLY BASIC RATE OF PAY \$	HOURLY FRINGE <u>BENEFITS</u> \$	TOTAL \$
301	General Laborer	24.21	8.02	32.23
302	Asbestos Abatement Worker	16.50	8.21	24.71
303	Landscaper	12.00	0.00	12.00
311	Fiber Optic Laborer (Outside, Other Than Concrete Encased)	18.33	13.65	31.98
315	Final Construction Clean-Up Worker	10.00	3.47	13.47

HEAVY EQUIPMENT OPERATORS RESIDENTIAL OR AGRICULTURAL CONSTRUCTION

	Fringe Benefits Must Be Paid On <u>All</u> Hours Worked	HOURLY BASIC RATE	HOURLY FRINGE	TOTAL \$
CODE	TRADE OR OCCUPATION	OF PAY	BENEFITS \$	
557	Asphalt Heater, Planer & Scarifier; Asphalt Milling Machine; Asphalt	34.22	19.78	54.00

Screed; Backhoe (Track Type); Backhoe (Mini, 15,000 Lbs. & Under); Bituminous (Asphalt) Plant & Paver, Screed: Boring Machine (Directional. Horizontal or Vertical); Bulldozer or Endloader; Concrete Breaker (Large, Auto, VIbratory/Sonic, Manual or Remote); Concrete Bump Cutter, Grinder, Planing or Grooving Machine; Concrete Conveyor System; Concrete Laser/Screed; Concrete Paver (Slipform); Concrete Pump, Concrete Conveyor (Rotec or Bidwell Type); Concrete Slipform Placer Curb & Gutter Machine; Concrete Spreader & DIstributor; Crane (Carry Deck, Mini) or Truck Mounted Hydraulic Crane (10 Tons or Under); Crane With a Lifting Capacity of 25 Tons or Under: Crane, Shovel, Dragline, Clamshells; Forestry Equipment, Tlmbco, Tree Shear, Tub Grinder, Processor; Grader or Motor Patrol; Grout Pump; Hydro-Blaster (10,000 PSI or Over); Loading Machine (Conveyor); Manhoist; Material or Stack Hoist; Mechanic or Welder; Milling Machine; Roller (Over 5 Ton); Scraper (Self Propelled or Tractor Drawn) 5 cu yds or More Capacity; Shoulder Widener; Skid Rig; Stabilizing or Concrete Mixer (Self-Propelled or 14S or Over); Tractor (Scraper, Dozer, Pusher, Loader); Tractor or Truck Mounted Hydraulic Backhoe: Tractor or Truck Mounted Hydraulic Crane (10 Tons or Under); Trencher (Wheel Type or Chain Type); Winches & A-Frames.

Future Increase(s): Add \$1.60/hr on 6/2/2015; Add \$1.60/hr on 6/3/2016. 558

Air Compressor (&/or 400 CFM or Over); Air, Electric or Hydraulic Jacking System; Backfiller; Belting, Burlap, Texturing Machine; Boiler (Temporary Heat); Broom or Sweeper; Compactor (Self-Propelled or Tractor Mounted, Towed & LIght Equipment); Concrete Finishing Machine (Road Type); Farm or Industrial Type Tractor; Forklift; Generator (&/or 150 KW or Over); Heaters (Mechanical); High Pressure Utility Locating Machine (Daylighting Machine); Jeep Digger; Lift Slab Machine; Mulcher; Oiler; Post Hole Digger or Driver; Power Subgrader; Pump (3 Inch or Over) or Well Points; Robotic Tool Carrier (With or Without Attachments); Rock, Stone Breaker; Roller (Rubber Tire, 5 Tons or Under); Screed (Milling Machine); Self Propelled Chip Spreader; Shouldering Machine; Skid Steer Loader (With or Without Attachments); Stump Chipper; Telehandler; Vibratory Hammer or Extractor, Power Pack.

Future Increase(s):

Add \$1.25/hr on 6/1/2015; Add \$1.30/hr on 6/1/2016; Add \$1.25/hr on 6/1/2017.

Premium Increase(s):

DOT PREMIUMS: 1) Pay two times the hourly basic rate on Sunday, New Year's Day, Memorial Day, Independence Day, Labor Day, Thanksgiving Day & Christmas Day. 2) Add \$1.50/hr night work premium. See DOT'S website for details about the applicability of this night work premium at: http://www.dot.wi.gov/business/civilrights/laborwages/pwc.htm.

36.72 21.15 57.87

Department of Workforce Development Equal Rights Division

P.O. Box 8928

Madison, WI 53708-8928 Telephone: (608) 266-6860 Fax: (608) 267-4592 TTY: (608) 264-8752



Scott Walker, Governor Reginald J. Newson, Secretary

PREVAILING WAGE – Contractors

Any public works project that has a total estimated project cost that equals or exceeds prevailing wage project thresholds requires a prevailing wage rate determination issued by the Department of Workforce Development (DWD). Public works include erecting, constructing, remodeling, repairing, demolishing, alterations, painting and decorating projects for a local governmental unit or state agency. State law excludes minor service or maintenance work, warranty work, or work under a supply-and-installation contract. There is a statutory definition for most of these exclusions. The prevailing wage laws that apply to local governmental units and their contractors are §§66.0903 and 103.503, Wis. Stats. The prevailing wage laws that apply to state agencies and their contractors are §§103.49 and 103.503, Wis. Stats. The applicable administrative rules for all prevailing wage projects are DWD 290 and DWD 294, Wis. Adm. Code. These laws include provisions that apply to all contractors and subcontractors working on prevailing wage projects.

Any contractor or subcontractor working on a local governmental unit or state agency's public works project that equals or exceeds current prevailing wage project thresholds must do all of the following:

- Receive and review the project's prevailing wage rate determination (i.e., white sheet).
- Tell subcontractors the project is subject to state prevailing wage law and include the prevailing wage rate determination in the construction contract, or if there is no written contract, provide a copy of the project determination to each subcontractor.
- Hire subcontractors who do not appear on the "Consolidated List of Debarred Contractors."
- Have a written substance abuse testing program in place that fulfills the requirements of §103.503, Wis. Stats., before commencing work on the project.

- Notify subcontractors that if DWD finds that a contractor or subcontractor violated the prevailing wage law, DWD will assess liquidated damages of 100% of the wages owed to employees.
- Apply to DWD for subjourney wage rates prior to employing these individuals on the project.
- Receive and retain a completed Affidavit of Compliance from each subcontractor brought on to the project before providing final payment to those subcontractors.
- Submit a completed Affidavit of Compliance to the contractor who brought the subcontractor on to the project before receiving final payment for the project.
- Maintain payroll records for 3 years that comply with §§66.0903(10)(a) or 103.49(5)(a), Stats. and DWD 274.06.
- Respond to requests from DWD or the project owner to provide payroll records and/or respond to prevailing wage complaints filed by employees or third parties.

For more information, visit the prevailing wage website: http://dwd.wisconsin.gov/er/prevailing wage rate/default.htm. For further assistance, call the Equal Rights Division at 608-266-6861 and ask for prevailing wage.

Contractors - 02/14-JE

		,	