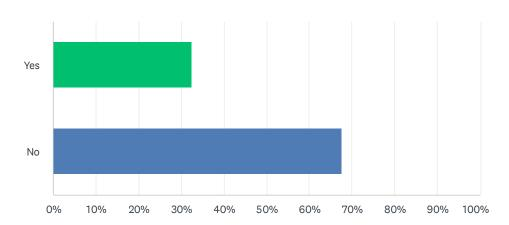
Q1 Have you attended or do you plan to attend a public meeting on the project?

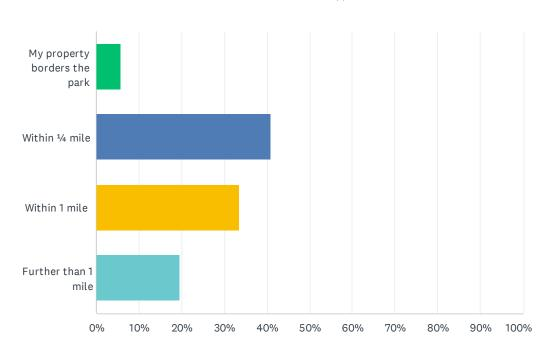




ANSWER CHOICES	RESPONSES	
Yes	32.33%	43
No	67.67%	90
TOTAL		133

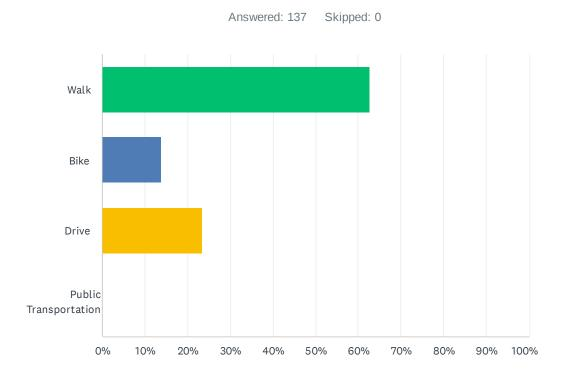
Q2 How far do you live from the park?





ANSWER CHOICES	RESPONSES		
My property borders the park	5.84%	8	
Within ¼ mile	40.88%	56	
Within 1 mile	33.58%	46	
Further than 1 mile	19.71%	27	
TOTAL	13	37	

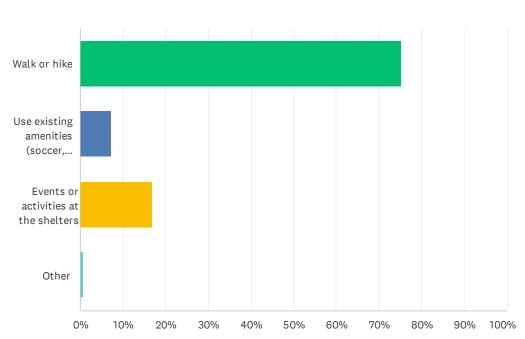
Q3 What is your primary mode of transportation to the park?



ANSWER CHOICES	RESPONSES	
Walk	62.77%	86
Bike	13.87%	19
Drive	23.36%	32
Public Transportation	0.00%	0
TOTAL		137

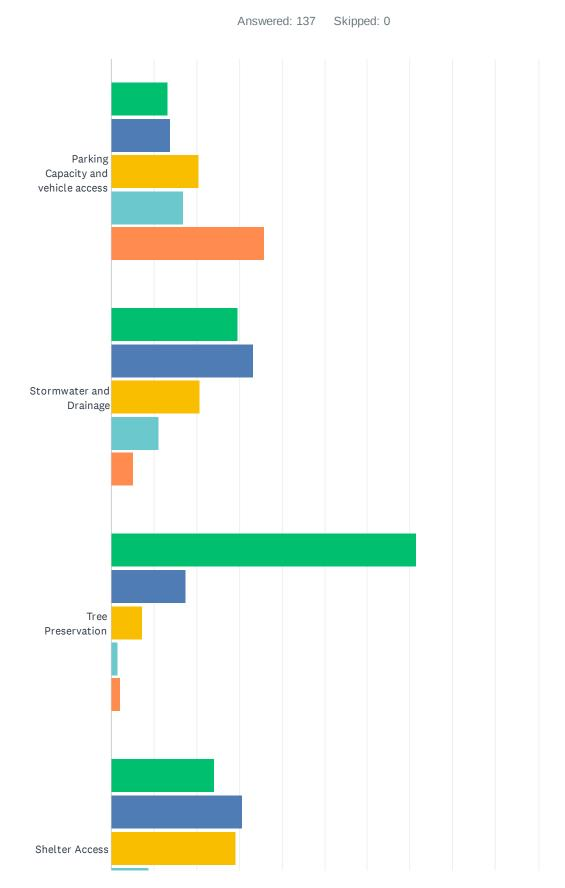
Q4 What are your favorite things to do in the park?



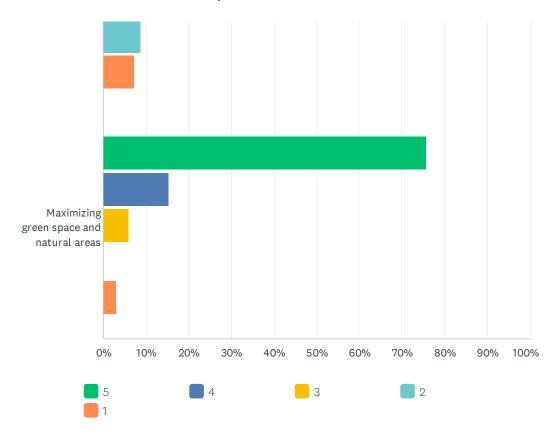


ANSWER CHOICES	RESPONSES	
Walk or hike	75.18%	103
Use existing amenities (soccer, shelter, playgrounds, etc)	7.30%	10
Events or activities at the shelters	16.79%	23
Other	0.73%	1
TOTAL		137

Q5 How important to you is each of the following design considerations? (Not at all (1) – Very important (5)

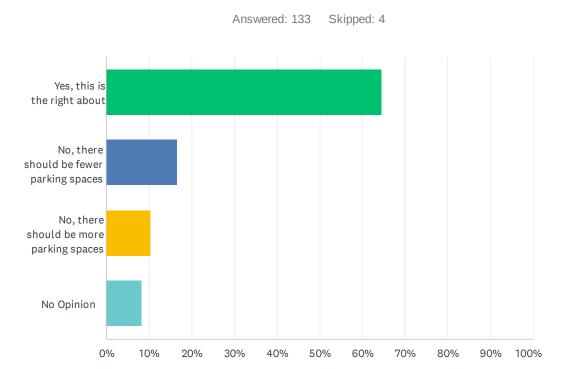


Hoyt Park- Lot Reconstruction



	5	4	3	2	1	TOTAL	WEIGHTED AVERAGE
Parking Capacity and vehicle access	13.14% 18	13.87% 19	20.44% 28	16.79% 23	35.77% 49	137	3.48
Stormwater and Drainage	29.63% 40	33.33% 45	20.74% 28	11.11% 15	5.19% 7	135	2.29
Tree Preservation	71.53% 98	17.52% 24	7.30% 10	1.46%	2.19%	137	1.45
Shelter Access	24.09% 33	30.66% 42	29.20% 40	8.76% 12	7.30% 10	137	2.45
Maximizing green space and natural areas	75.74% 103	15.44% 21	5.88% 8	0.00%	2.94% 4	136	1.39

Q6 Currently there are approximately 27 parking spaces at Hoyt Park. Do you feel this is adequate?



ANSWER CHOICES	RESPONSES	
Yes, this is the right about	64.66%	86
No, there should be fewer parking spaces	16.54%	22
No, there should be more parking spaces	10.53%	14
No Opinion	8.27%	11
TOTAL		133

Q7 Please enter any other comments you may have on the parking lot project

Answered: 70 Skipped: 67