







REAL ESTATE DEVELOPMENT & MANAGEMENT 200 N. MAIN STREET OREGON, WI 53575

Consultant

BISHOP O'CONNOR CENTER

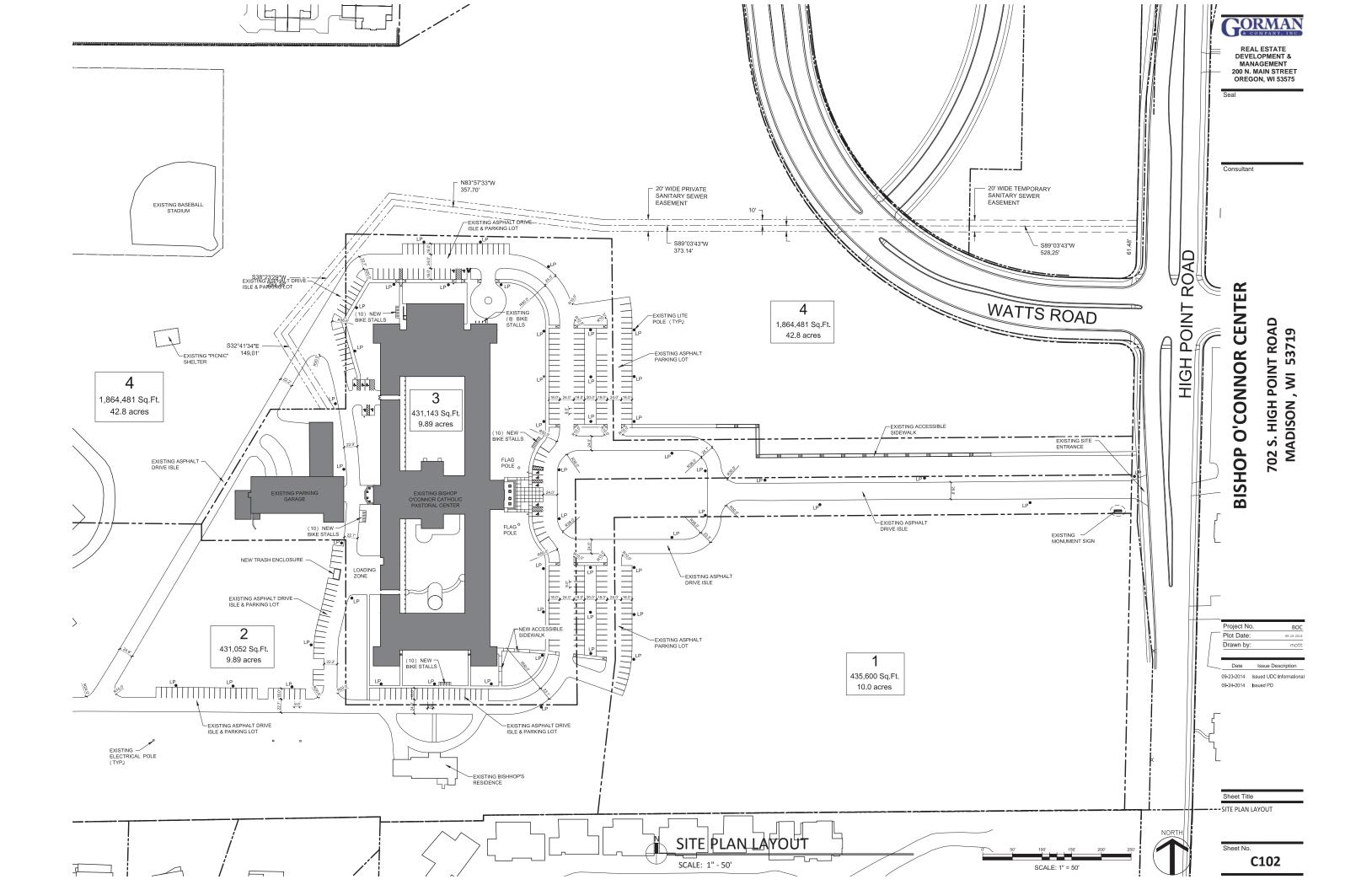
702 S. HIGH POINT ROAD MADISON , WI 53719

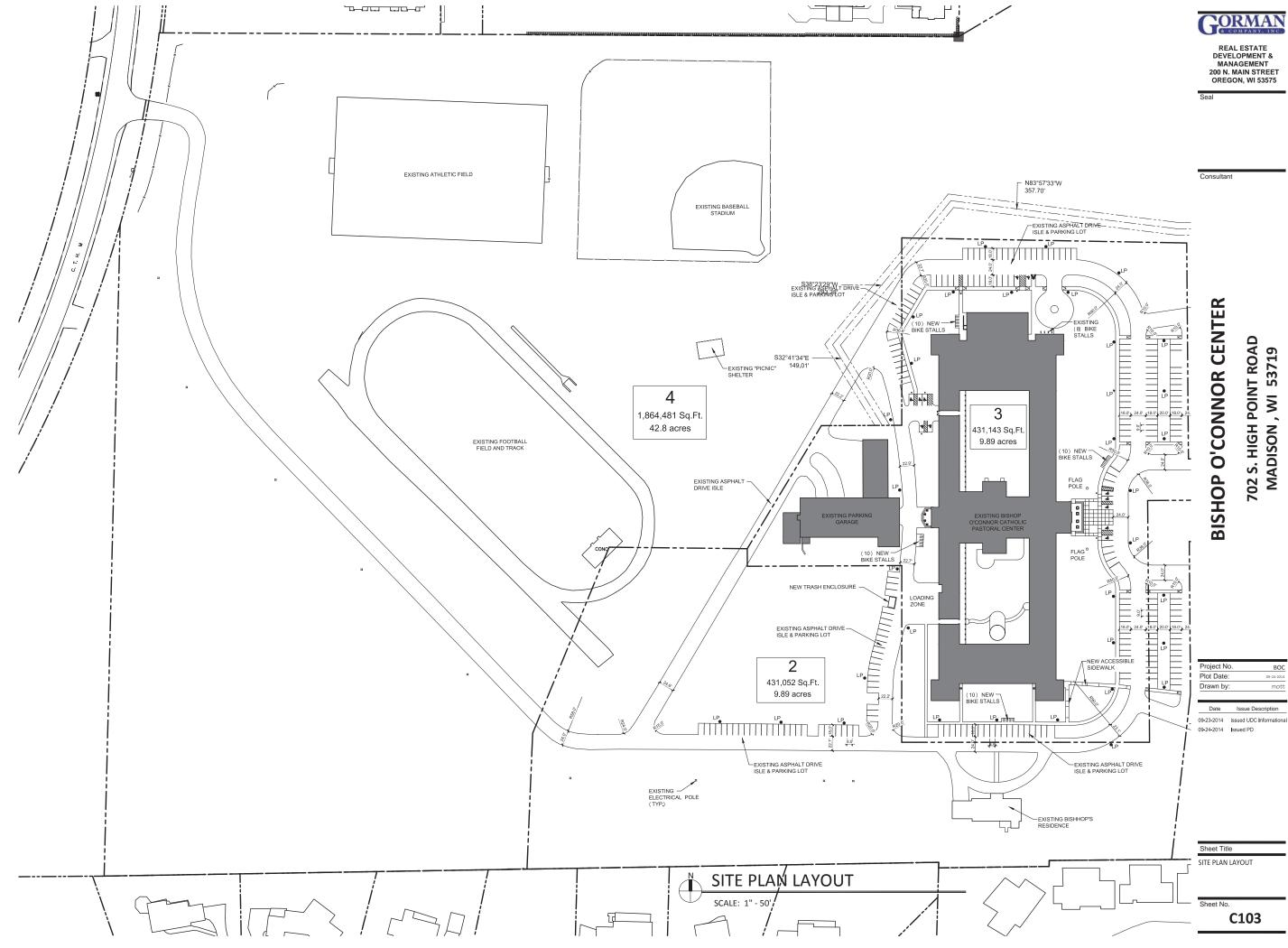
	Project No.
	Plot Date:
	Drawn by:
	Diawin by.
09-	

Date	ssue Description
09-23-2014	Issued UDC Informationa
09-24-2014	Issued PD

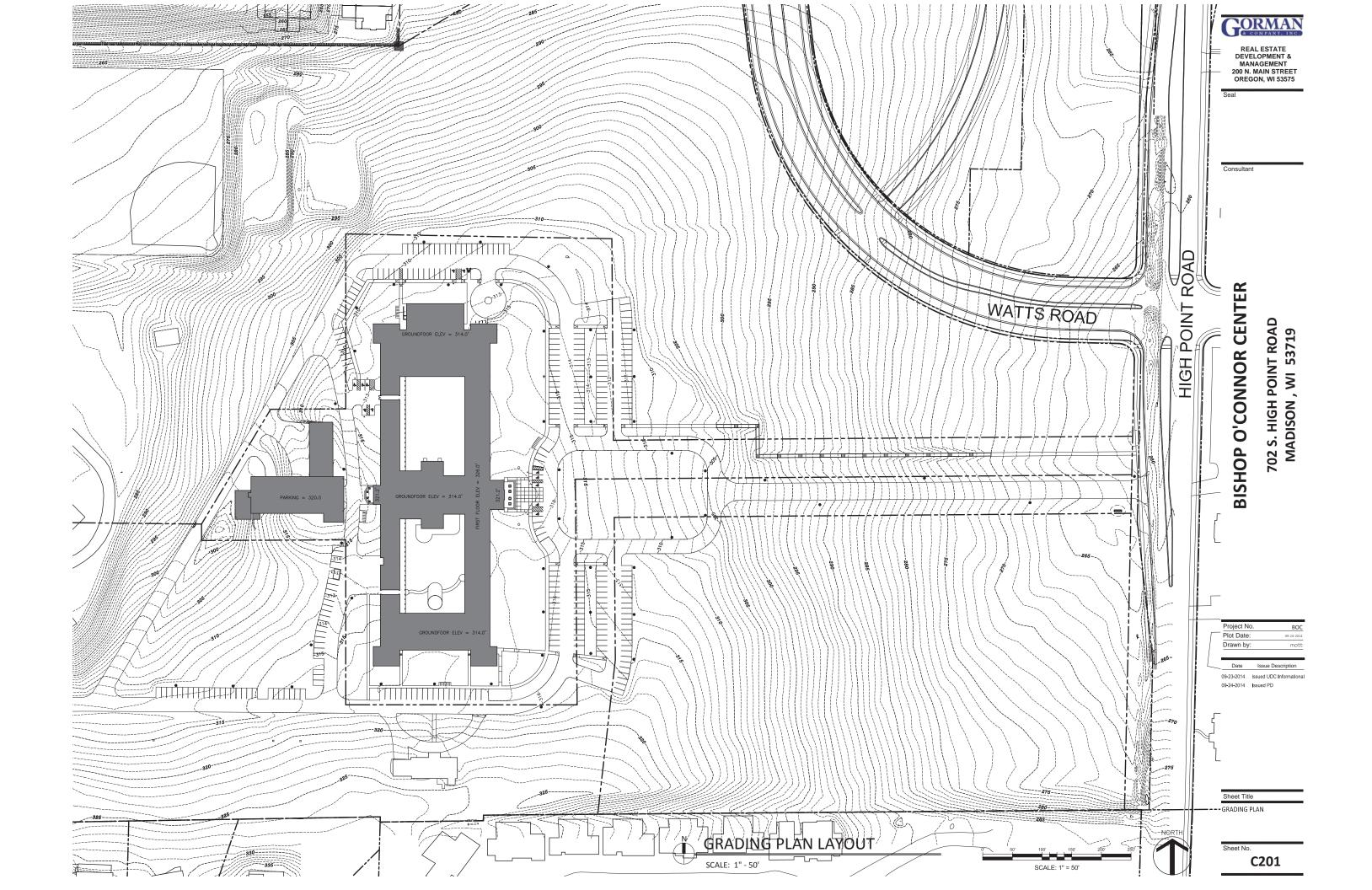
Sheet Title AERIAL SITE LOCATOR PLAN

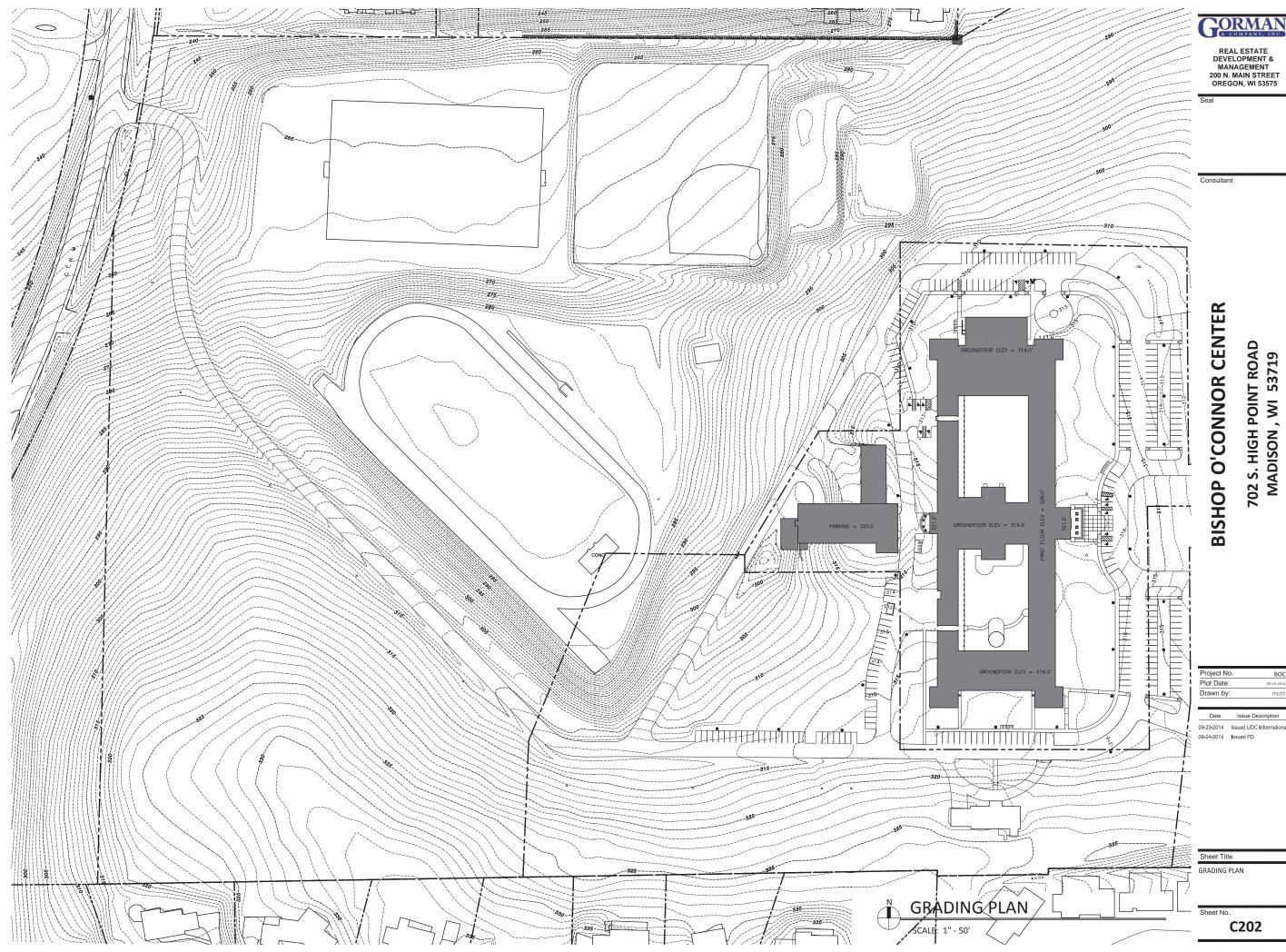
Sheet No. C101







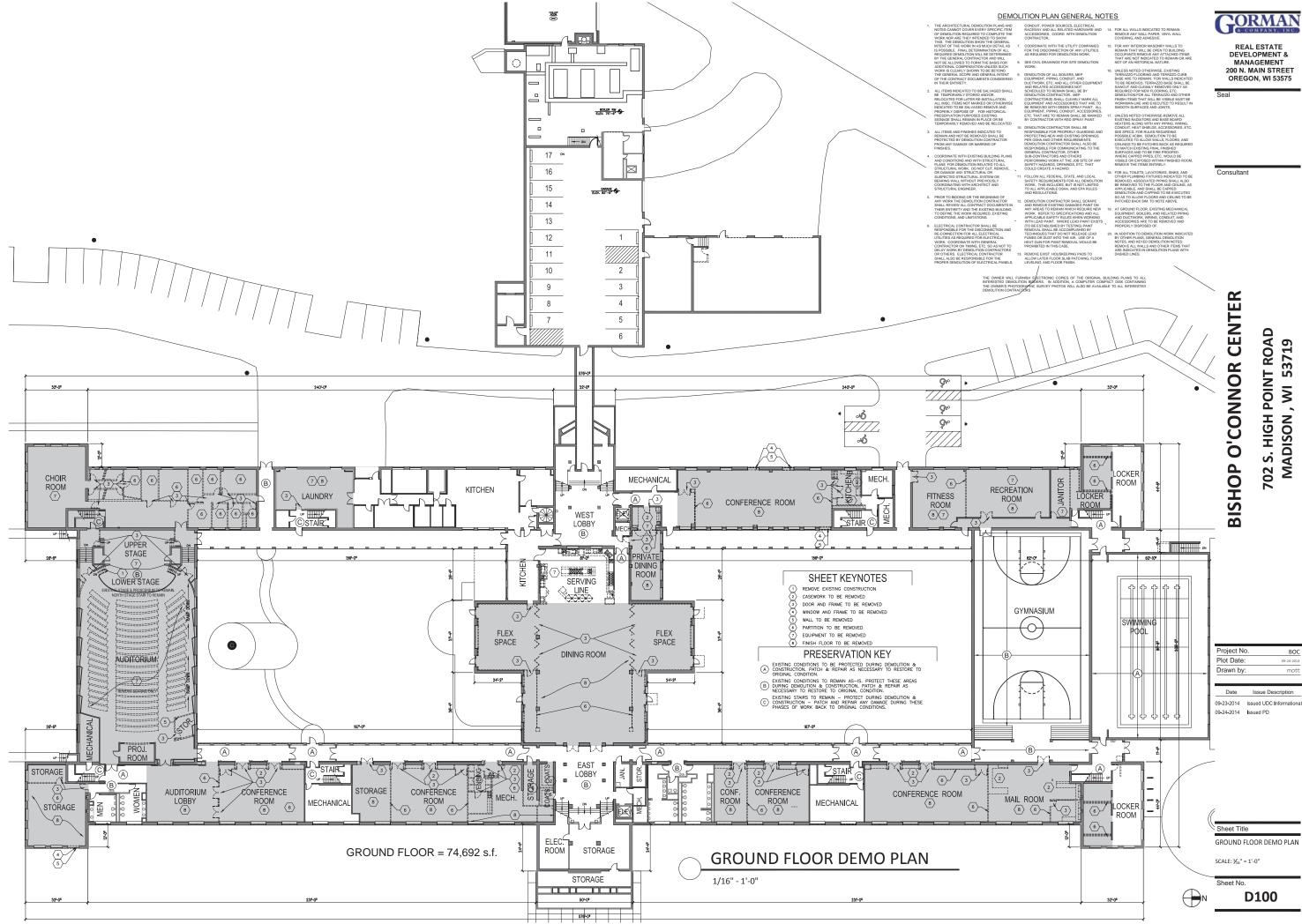




GORMAN

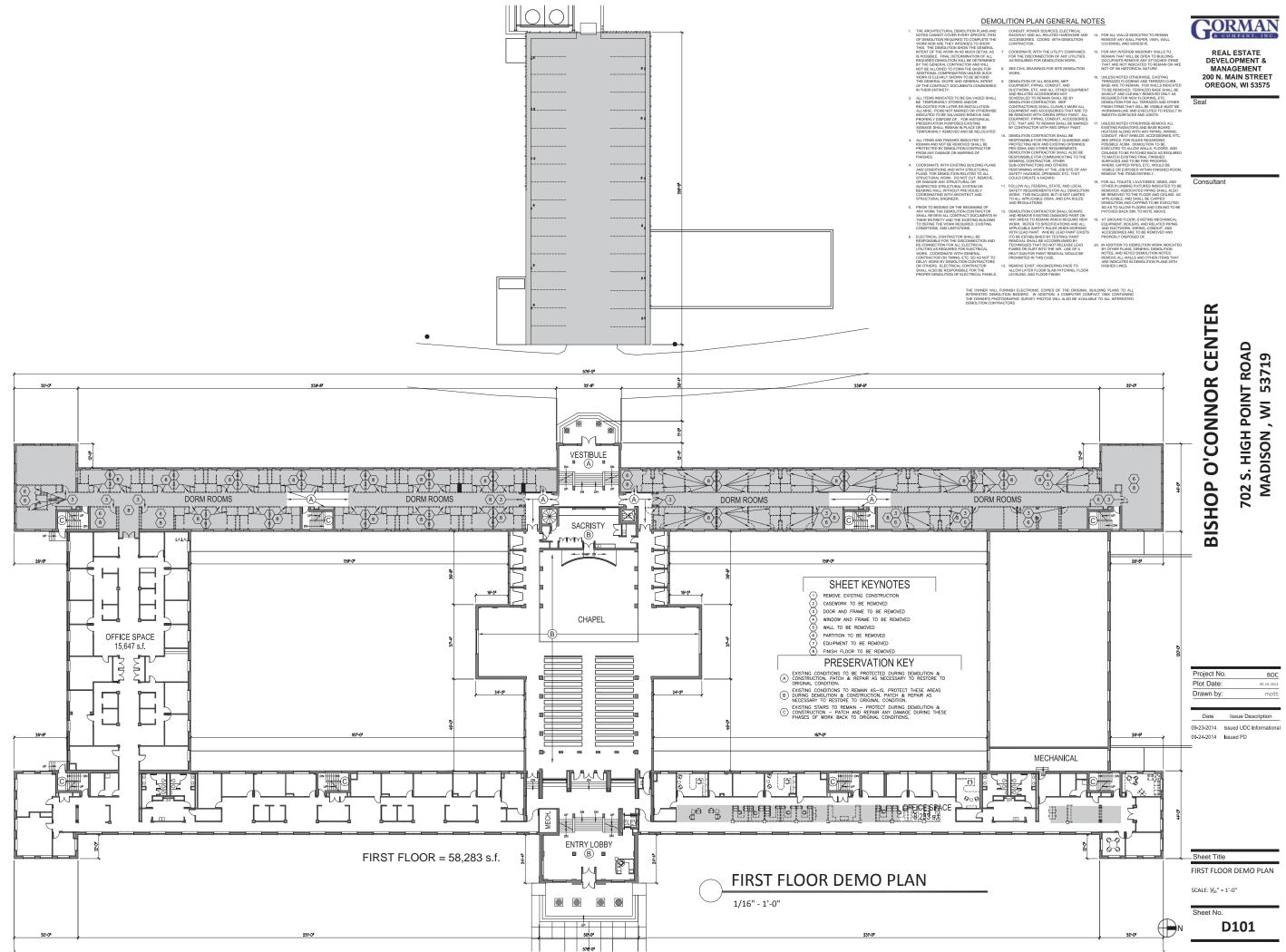
Project No.	BOC		
Plot Date:	09-24-2014		
Drawn by:	mott		
Date	Issue Description		

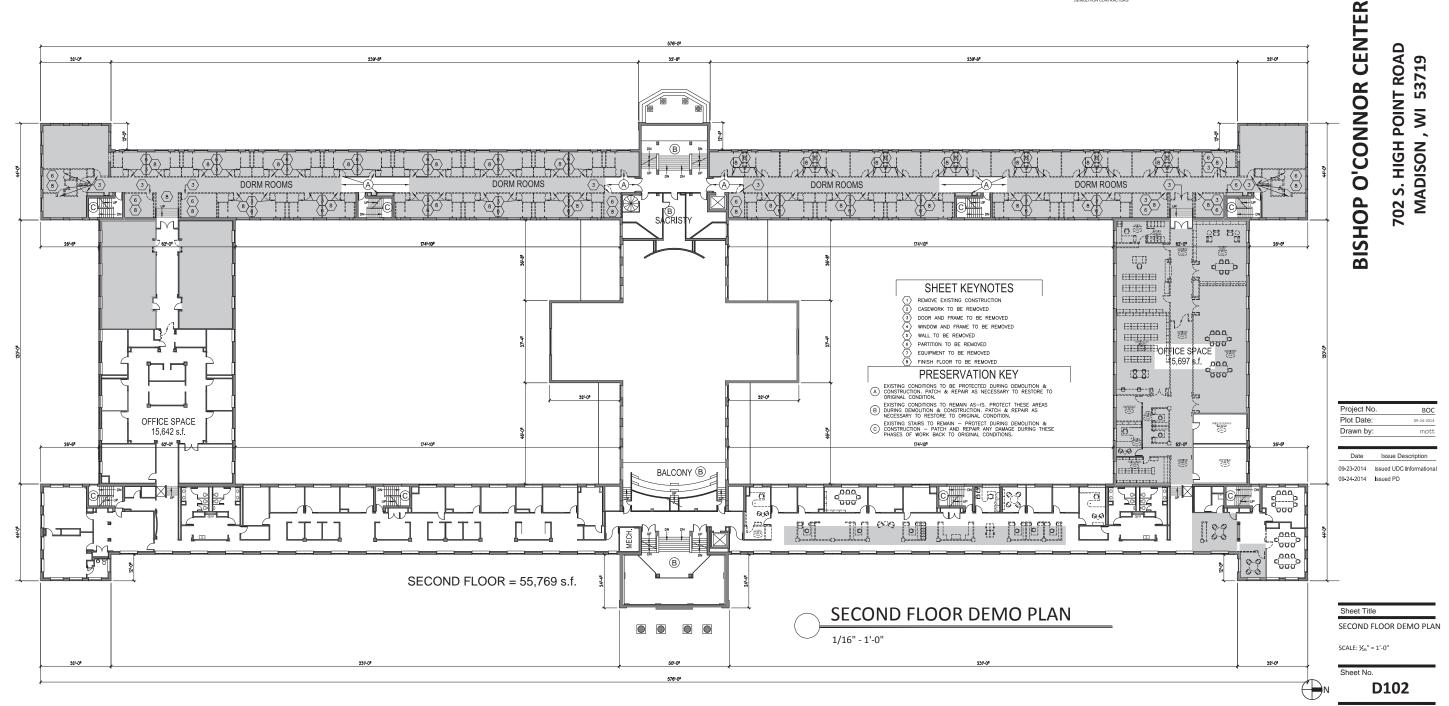
09-23-2014 Issued UDC Informational



PLANS AND		CONDUIT, POWER SOURCES, ELECTRICAL	
CIFIC ITEM		RACEWAY AND ALL RELATED HARDWARE AND	14
IPLETE THE		ACCESSORIES. COORD. WITH DEMOLITION	
D SHOW		CONTRACTOR,	
GENERAL			
DETAIL AS	7.	COORDINATE WITH THE UTILITY COMPANIES	1
IN OF ALL		FOR THE DISCONNECTION OF ANY UTILITIES	
TERMINED		AS REQUIRED FOR DEMOLITION WORK.	
ID WILL			
SIS FOR	8.	SEE CIVIL DRAWINGS FOR SITE DEMOLITION	
SS SUCH		WORK.	
EYOND			18







OTES

DEMO	DLI	TION PLAN GENERAL NO
THE ARCHITECTURAL DEMOLITION PLANS AND NOTES CANNOT COVER EVERY SPECIFIC ITEM OF DEMOLITION REQUIRED TO COMPLETE THE WORK NOR ARE THEY INTENDED TO SHOW THIS THE OFMOLITION SHOW THE CRUFFRAL		CONDUIT, POWER SOURCES, ELECTRICAL RACEWAY AND ALL RELATED HARDWARE AND ACCESSORIES. COORD. WITH DEMOLITION CONTRACTOR,
THIS. THE DEMOLITION SHOW THE GENERAL INTERT OF THE WORK IN AS MUCH DETAIL AS IS POSSIBLE. FINAL DETERMINATION OF ALL REQUIRED DEMOLITION WILL BE DETERMINED BY THE GENERAL CONTRACTOR AND WILL	7.	COORDINATE WITH THE UTILITY COMPANIES FOR THE DISCONNECTION OF ANY UTILITIES AS REQUIRED FOR DEMOLITION WORK.
NOT BE ALLOWED TO FORM THE BASIS FOR ADDITIONAL COMPENSATION UNLESS SUCH WORK IS CLEARLY SHOWN TO BE BEYOND	8.	SEE CIVIL DRAWINGS FOR SITE DEMOLITION WORK.
THE GENERAL SCOPE AND GENERAL INTENT OF THE CONTRACT DOCUMENTS CONSIDERED IN THEIR ENTIRETY.	9.	DEMOLITION OF ALL BOILERS, MEP EQUIPMENT, PIPING, CONDUIT, AND DUCTWORK, ETC. AND ALL OTHER EQUIPMENT AND RELATED ACCESSORIES NOT
ALL ITEMS INDICATED TO BE SALVAGED SHALL BE TEMPORARILY STORED AND/OR RELOCATED FOR LATER RE-INSTALLATION		SCHEDULED TO REMAIN SHALL BE BY DEMOLITION CONTRACTOR. MEP CONTRACTOR(S) SHALL CLEARLY MARK ALL
ALL MISC. ITEMS NOT MARKED OR OTHERWISE INDICATED TO BE SALVAGED REMOVE AND PROPERLY DISPOSE OF . FOR HISTORICAL		EQUIPMENT AND ACCESSORIES THAT ARE TO BE REMOVED WITH GREEN SPRAY PAINT. ALL EQUIPMENT, PIPING, CONDUIT, ACCESSORIES,
PRESERVATION PURPOSES EXISTING SIGNAGE SHALL REMAIN IN PLACE OR BE TEMPORARILY REMOVED AND BE RELOCATED		ETC. THAT ARE TO REMAIN SHALL BE MARKED BY CONTRACTOR WITH RED SPRAY PAINT.
ALL ITEMS AND FINISHES INDICATED TO REMAIN AND NOT BE REMOVED SHALL BE PROTECTED BY DEMOLITION CONTRACTOR FROM ANY DAMAGE OR MARRING OF FINISHES.	10.	DEMOLITION CONTRACTOR SHALL BE RESPONSIBLE FOR PROPERLY GUARDING AND PROTECTING NEW AND EXISTING OPENINGS PER OSHA AND OTHER REQUIREMENTS. DEMOLITION CONTRACTOR SHALL ALSO BE RESPONSIBLE FOR COMMUNICATING TO THE GENERAL CONTRACTOR. OTHER
COORDINATE WITH EXISTING BUILDING PLANS AND CONDITIONS AND WITH STRUCTURAL PLANS FOR DEMOLITION RELATED TO ALL STRUCTURAL WORK. DO NOT CUT, REMOVE, OR DAMAGE ANY STRUCTURAL OR		SUB-CONTRACTORS AND OTHERS PERFORMING WORK AT THE JOB SITE OF ANY SAFETY HAZARDS, OPENINGS, ETC. THAT COULD CREATE A HAZARD.
SUSPECTED STRUCTURAL SYSTEM OR BEARING WALL WITHOUT PREVIOUSLY COORDINATING WITH ARCHITECT AND STRUCTURAL ENGINEER.	11.	FOLLOW ALL FEDERAL, STATE, AND LOCAL SAFETY REQUIREMENTS FOR ALL DEMOLITION WORK. THIS INCLUDES, BUT IS NOT LIMITED TO ALL APPLICABLE OSHA, AND EPA RULES AND REGULATIONS.
PRIOR TO BIDDING OR THE BEGINNING OF ANY WORK THE DEMOLTION CONTRACTOR SHALL REVIEW ALL CONTRACT DOCUMENTS IN THEIR ENTIRETY AND THE EXISTING BUILDING TO DEFINE THE WORK REQUIRED, EXISTING CONDITIONS, AND LIMITATIONS.	12.	DEMOLITION CONTRACTOR SHALL SCRAPE AND REMOVE EXISTING DAMAGED PAINT ON ANY AREAS TO REMAIN WHICH REQUIRE NEW WORK, REFER TO SPECIFICATIONS AND ALL APPLICABLE SAFETY RULES WHEN WORKING WITH LEAD PAINT. WHERE LEAD PAINT EXISTS

E-CONNECTION FOR ALL ELECTRICAL TILITIES AS REQUIRED FOR ELECTRICAL

- ANY AREAS TO REMAIN WHICH REQUIRE NEW WORK, REFER TO SPECIFICATIONS AND ALL APPLICABLE SAFETY RULES WHEN WORKING WITH LEAD PART. WHERE LEAD PAINT TEXIST (TO BE ESTABLISHED BY TESTING) PAINT REMOVAL SHALL BE ACCOMPUSIFIED BY TECHNIQUES THAT DO NOT RELEASE LEAD FLMES OR DUST INTO THE ARL USE OF A HEAT GUN FOR PAINT REMOVAL WOULD BE PROHIBITED IN THIS CASE. JORDINATE WITH GENERAL TOR ON TIMING, ETC. SO AS NOT TO
 - ALLOW LATER

- FOR ALL WALLS INDICATED REMOVE ANY WALL PAPER, COVERING, AND ADHESIVE.
- THAT WILL BE VISIBLE MUST BE (E AND EXECUTED TO RESULT I FACES AND JOINTS. FINISH ITEMS WORKMAN-LIP SMOOTH SUR
- UNLESS NOTED OTHERWISE-REMOVE ALL EXISTING RADIATORS AND BASE BOARD EXISTING RADIATORS AND EXIST HEATERS ALONG WITH ANY PIPIL CONDUIT, HEAT SHIELDS, ACCE' SEE SPECS. FOR RULES REGAR POSSIBLE ACBM. DEMOLITION THEO TO ALLOW WALLS, D MATCH EXISTING FINAL F URFACES AND TO BE FIRE I
- KEEMAVE THE TEASE ENTIRELT. I CPG ALL TOLETS, LAVATOREIS, SINKS, AND OTHER PLIMBING FXITURES INDICATED TO BE PERMOVED. ASSOCIATED PIPOR SHALL ALSO BE REMOVED TO THE FLOOR AND CELLING, AS APPLICABLE, AND SHALL BE CAPPED. DEMOLITION AND CAPPING TO BE EXECUTED SO. AS TO ALLOW FLOORS AND CELLING TO BE PATCHED BACK SIM. TO NOTE ABOVE.
- 19. AT GROUND FLOOR, EXISTING MECHANICAL EQUIPMENT, BOILERS, AND RELATED PIPINI AND DUCTWORK, WIRING, CONDUT, AND ACCESSORIES ARE TO BE REMOVED AND PROPERLY DISPOSED OF.
- 20. IN ADDITION TO DEMOLITION WORK INDIC BY OTHER PLANS, GENERAL DEMOLITION NOTES, AND KEYED DEMOLITION NOTES. REMOVE ALL WALLS AND OTHER ITEMS TI ARE INDICATED IN DEMOLITION PLANS WI DASHED LINES.

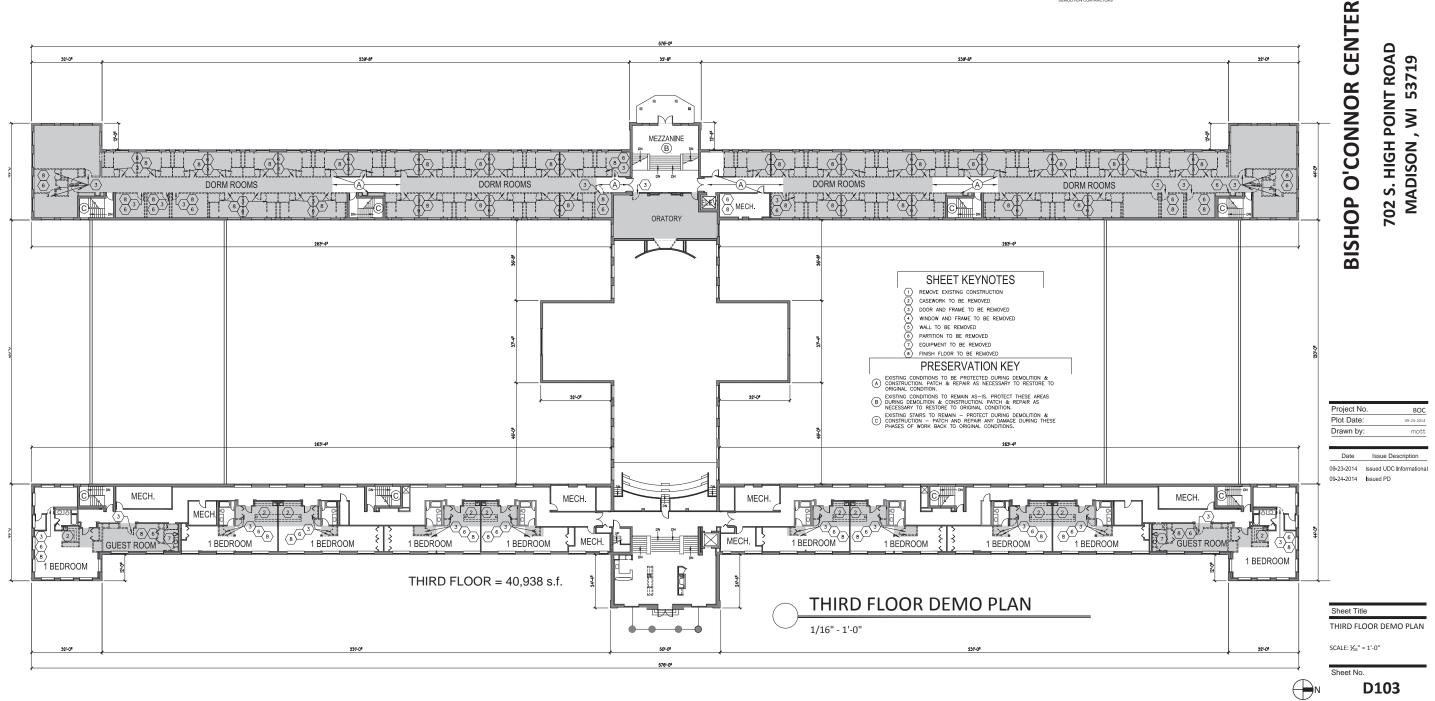
THE OWNER WILL FURNISH ELECTRONIC COPIES OF THE ORIGINAL BUILDING PLANS TO ALL INTERESTED DEMOLITION BIDDERS. IN ADDITION, A COMPUTER COMPACT DISK CONTAINING THE OWNERS PHOTOGRAPHIC SURVEY PHOTOS WILL ALSO BE AVAILABLE TO ALL INTERESTED DEMOLITION CONTRACTORS



REAL ESTATE DEVELOPMENT & MANAGEMENT 200 N. MAIN STREET OREGON, WI 53575

Sea

Consultant



F THE CONTRACT THEIR ENTIRETY.

E WITH GENERAL MING, ETC. SO AS NOT TO

DEMO	DLI	TION PLAN GENERAL NO	TE	S
LANS AND CIFIC ITEM PLETE THE SHOW ENERAL		CONDUIT, POWER SOURCES, ELECTRICAL RACEWAY AND ALL RELATED HARDWARE AND ACCESSORIES. COORD. WITH DEMOLITION CONTRACTOR,	14.	FOR ALL WALLS I REMOVE ANY WA COVERING, AND
ETAIL AS I OF ALL 'ERMINED	7.	COORDINATE WITH THE UTILITY COMPANIES FOR THE DISCONNECTION OF ANY UTILITIES AS REQUIRED FOR DEMOLITION WORK.	15.	FOR ANY INTERIC REMAIN THAT WIL OCCUPANTS REM THAT ARE NOT IN
IS FOR S SUCH YOND	8.	SEE CIVIL DRAWINGS FOR SITE DEMOLITION WORK.		NOT OF AN HISTO
. INTENT NSIDERED	9.	DEMOLITION OF ALL BOILERS, MEP EQUIPMENT, PIPING, CONDUIT, AND DUCTWORK, ETC. AND ALL OTHER EQUIPMENT AND RELATED ACCESSORIES NOT	16.	TERRAZZO FLOO BASE ARE TO REI TO BE REMOVED, SAWCUT AND CLE
ED SHALL ATION. THERWISE 'E AND		SCHEDULED TO REMAIN SHALL BE BY DEMOLITION CONTRACTOR. MEP CONTRACTOR(S) SHALL CLEARLY MARK ALL EQUIPMENT AND ACCESSORIES THAT ARE TO BE REMOVED WITH GREEN SPRAY PAINT. ALL		REQUIRED FOR N DEMOLITION FOR FINISH ITEMS THA WORKMAN-LIKE A SMOOTH SURFAC
RICAL 3 R BE LOCATED		EQUIPMENT, PIPING, CONDUIT, ACCESSORIES, ETC. THAT ARE TO REMAIN SHALL BE MARKED BY CONTRACTOR WITH RED SPRAY PAINT.	17.	UNLESS NOTED C EXISTING RADIAT HEATERS ALONG
TO LL BE ACTOR	10.	DEMOLITION CONTRACTOR SHALL BE RESPONSIBLE FOR PROPERLY GUARDING AND PROTECTING NEW AND EXISTING OPENINGS PER OSHA AND OTHER REQUIREMENTS. DEMOLITION CONTRACTOR SHALL ALSO BE RESPONSIBLE FOR COMMUNICATING TO THE GENERAL CONTRACTOR. OTHER		CONDUIT, HEAT S SEE SPECS. FOR POSSIBLE ACBM. EXECUTED TO AL CEILINGS TO BE F TO MATCH EXIST SURFACES AND T
NG PLANS 'URAL 'O ALL REMOVE,		SUB-CONTRACTOR, OTHERS SUB-CONTRACTORS AND OTHERS PERFORMING WORK AT THE JOB SITE OF ANY SAFETY HAZARDS, OPENINGS, ETC. THAT COULD CREATE A HAZARD.		WHERE CAPPED VISIBLE OR EXPC REMOVE THE ITE
DR _Y ID	11.	FOLLOW ALL FEDERAL, STATE, AND LOCAL SAFETY REQUIREMENTS FOR ALL DEMOLITION WORK. THIS INCLUDES, BUT IS NOT LIMITED TO ALL APPLICABLE OSHA, AND EPA RULES AND REGULATIONS.	18.	FOR ALL TOILETS OTHER PLUMBINI REMOVED, ASSO BE REMOVED TO APPLICABLE, AND DEMOLITION AND SQ AS TO ALLOW
IG OF ACTOR JMENTS IN	12.	DEMOLITION CONTRACTOR SHALL SCRAPE AND REMOVE EXISTING DAMAGED PAINT ON		PATCHED BACK S
BUILDING KISTING E		ANY AREAS TO REMAIN WHICH REQUIRE NEW WORK. REFER TO SPECIFICATIONS AND ALL APPLICABLE SAFETY RULES WHEN WORKING WITH LEAD PAINT. WHERE LEAD PAINT EXISTS (TO BE ESTABLISHED BY TESTING) PAINT REMOVIAL SHALL BE ACCOMPLISHED BY	19.	AT GROUND FLOO EQUIPMENT, BOIL AND DUCTWORK, ACCESSORIES AF PROPERLY DISPO
AL RICAL S NOT TO RACTORS		TECHNIQUES THAT DO NOT RELEASE LEAD FUMES OR DUST INTO THE AIR. USE OF A HEAT GUN FOR PAINT REMOVAL WOULD BE PROHIBITED IN THIS CASE.	20.	IN ADDITION TO D BY OTHER PLANS NOTES, AND KEY REMOVE ALL WAI ARE INDICATED

- OTHERWISE, EXISTING ORING AND TERRZZO CURB EMAIN, FOR WALLS INDICATEL D, TERRAZZO BASE SHALL BE LEANLY REMOVED ONLY AS NEW FLOORING, ETC. NEW FLOORING, ETC. NEW FLOORING, ETC. NALL TERRAZZO AND OTHER HAT WILL BE VISIBLE MUST BE AND EXECUTED TO RESULT IN ACES AND JOINTS.
- O OTHERWISE-REMOVE ALL NTORS AND BASE BOARD IG WITH ANY PIPING, WIRING, 'S HIELDS, ACCESSORIES, ETO R RULES REGARDING M. DEMOLITION TO BE ALLOW WALLS, FLOORS, AND E PATCHED BACK AS REQUIRE TANC EMAL DRIVELED ING FINAL FINISHED TO BE FIRE PROOFED. PIPES ETC. WOLLD BE SED WITHIN F MS ENTIRELY.
- CIATED PIPING SHALL ALSO THE FLOOR AND CEILING, AS SHALL BE CAPPED. CAPPING TO BE EXECUTED FLOORS AND CEILIN IM. TO NOTE ABOVE.
- OOR, EXISTING MECHANICAL JILERS, AND RELATED PIPING K, WIRING, CONDUIT, AND ARE TO BE REMOVED AND 'OSED OF.
- DEMOLITION WORK REMOVE ARE INC

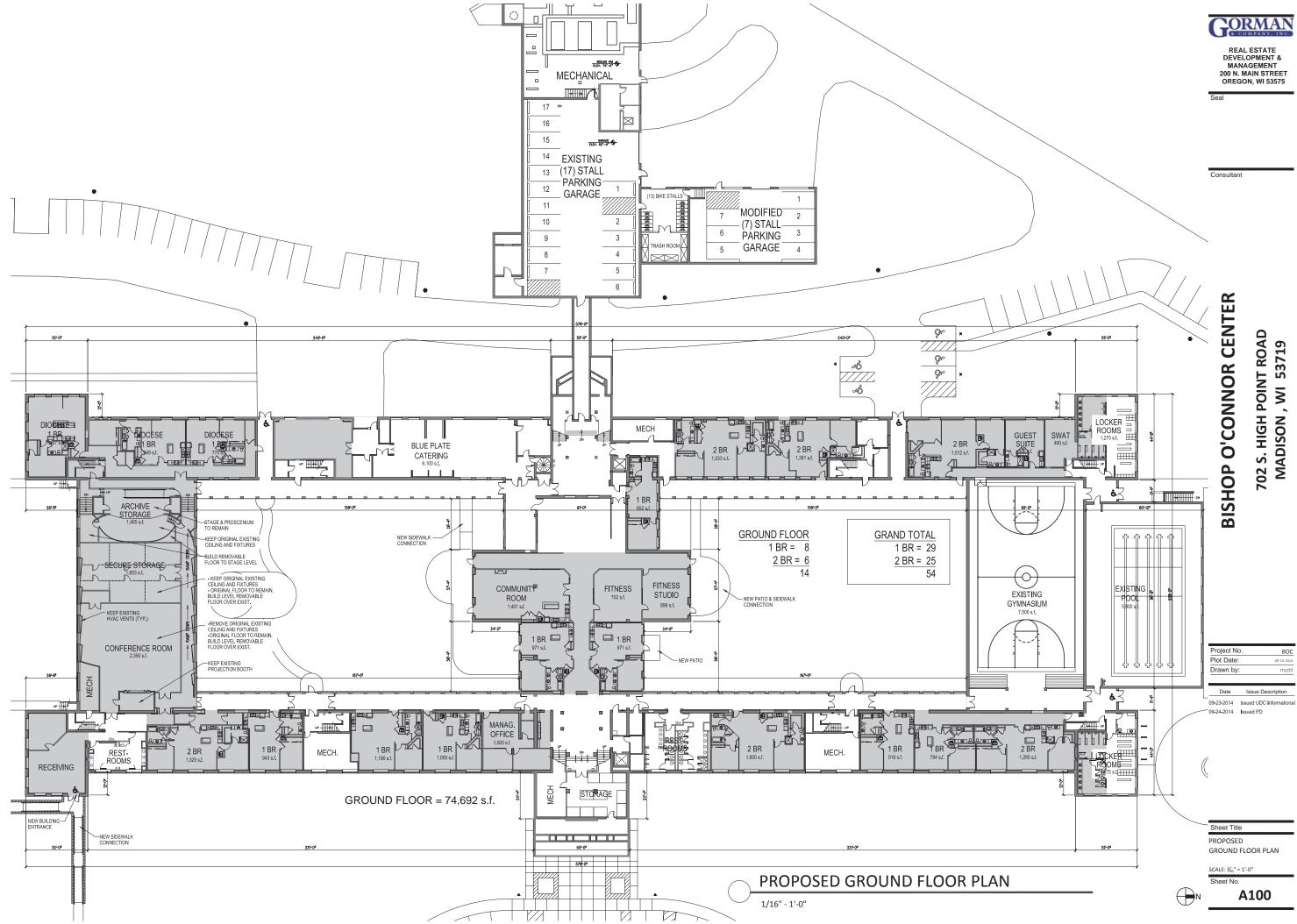
THE OWNER WILL FURNISH ELECTRONIC COPES OF THE ORIGINAL BUILDING PLANS TO ALL INTERESTED EMOLITION BIDDERS. IN ADDITION, A COMPUTER COMPACT DISK CONTAINING THE OWNERS PHOTOGRAPHIC SURVEY PHOTOS WILL ALSO BE AVAILABLE TO ALL INTERESTED DEMOLITION CONTRACTORS.



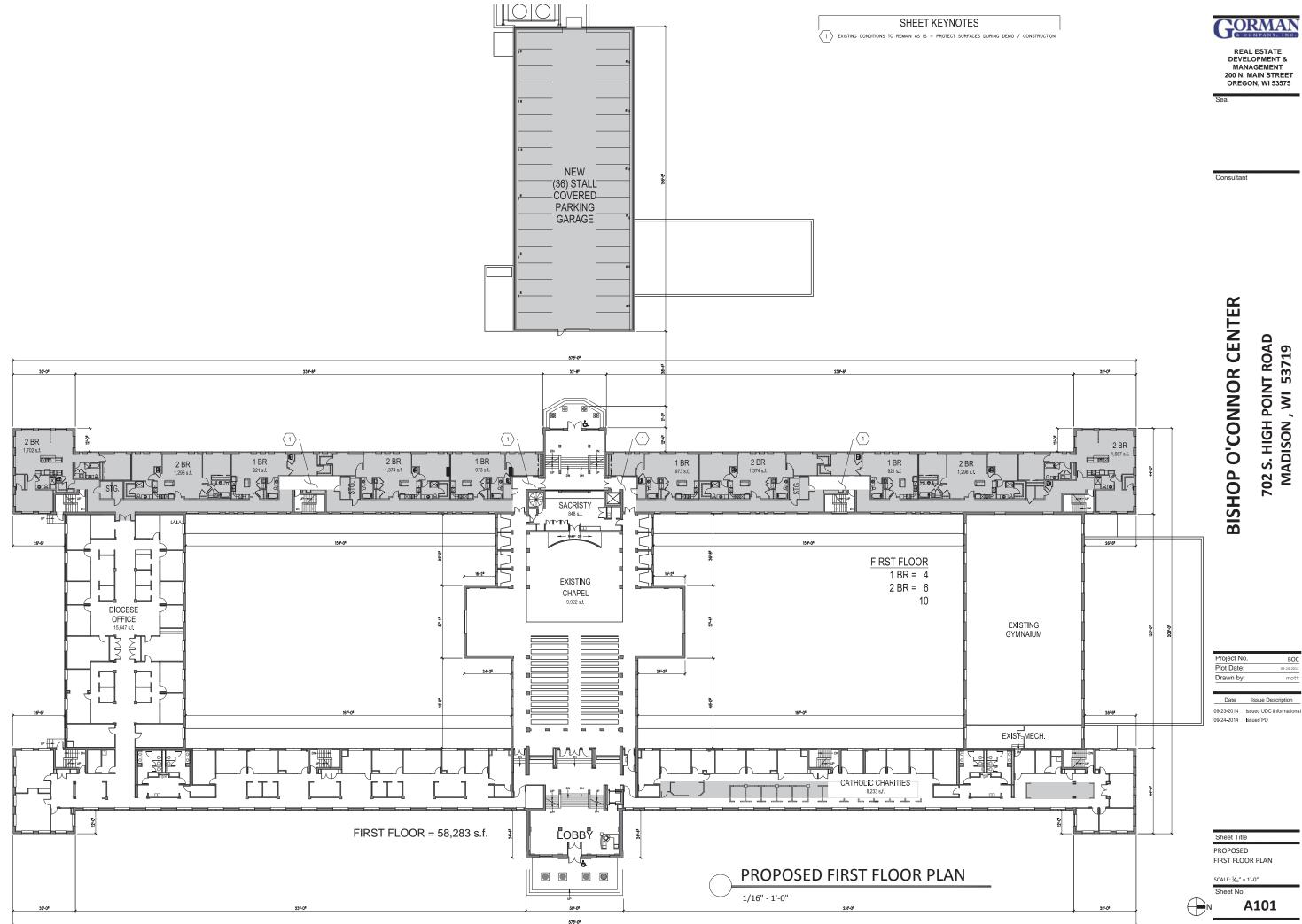
REAL ESTATE DEVELOPMENT & MANAGEMENT 200 N. MAIN STREET OREGON, WI 53575

Seal

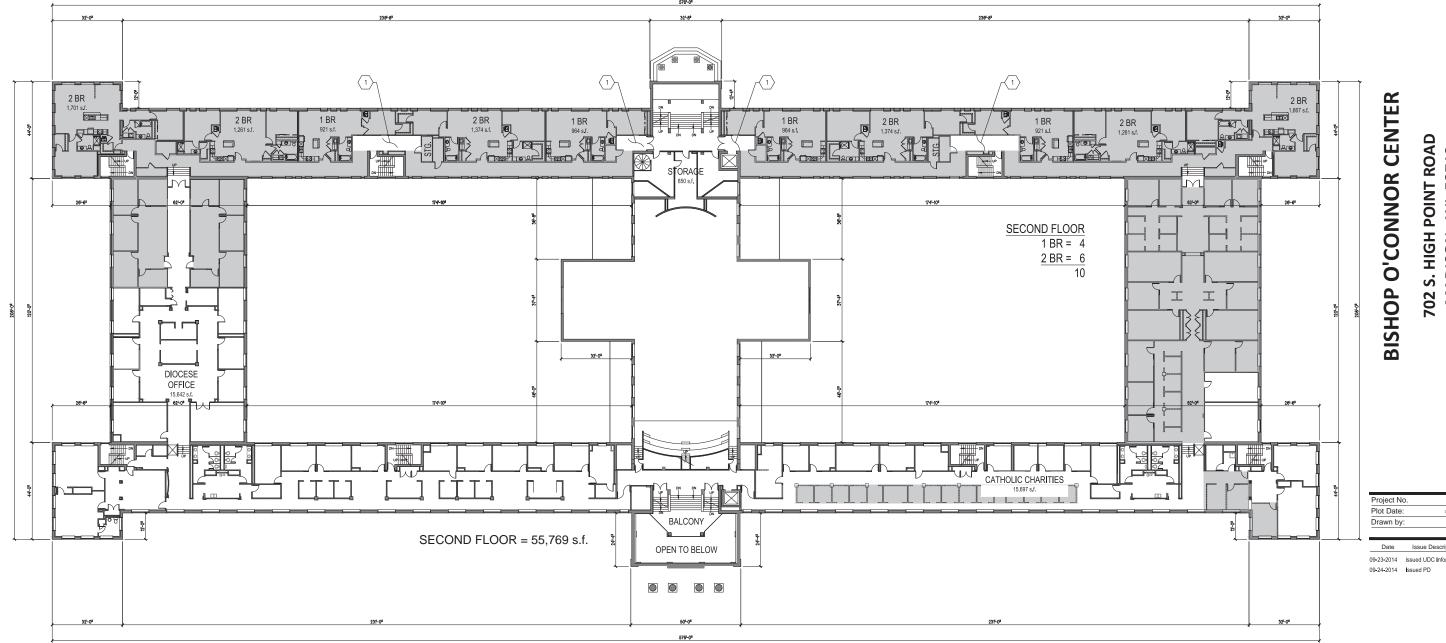
Consultant











PROPOSED SECOND FLOOR PLAN

1/16" - 1'-0"



REAL ESTATE DEVELOPMENT & MANAGEMENT 200 N. MAIN STREET OREGON, WI 53575

Consultant

702 S. HIGH POINT ROAD MADISON , WI 53719

Project No.	BOC
Plot Date:	09-24-2014
Drawn by:	mott
Date	Issue Description

09-23-2014	Issued UDC Informationa
09-24-2014	Issued PD

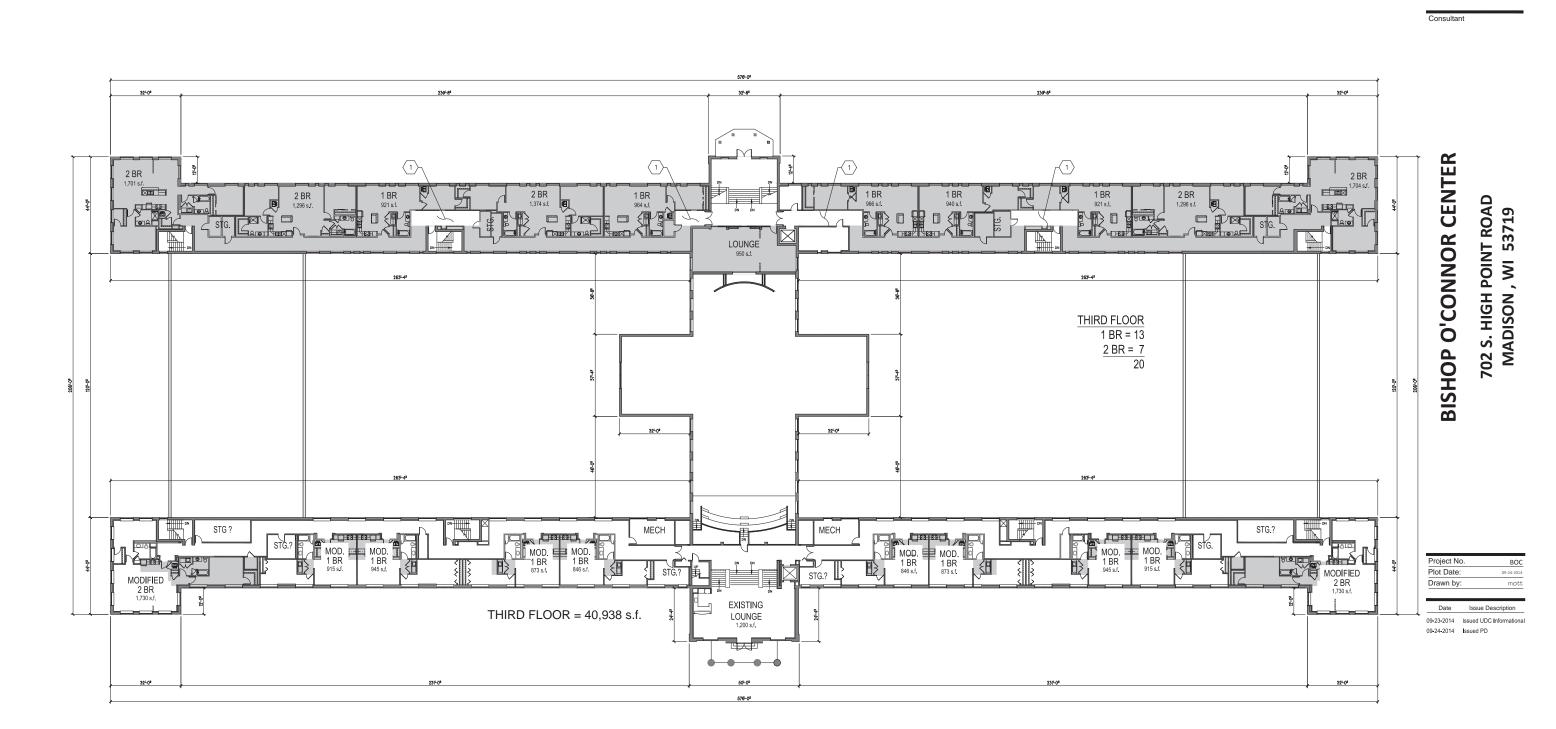
Sheet Title

PROPOSED

SECOND FLOOR PLAN

SCALE: 1/16" = 1'-0" Sheet No.





PROPOSED THIRD FLOOR PLAN

1/16" - 1'-0"

SHEET KEYNOTES $\langle 1 \rangle$ existing conditions to remain as is - protect surfaces during demo / construction



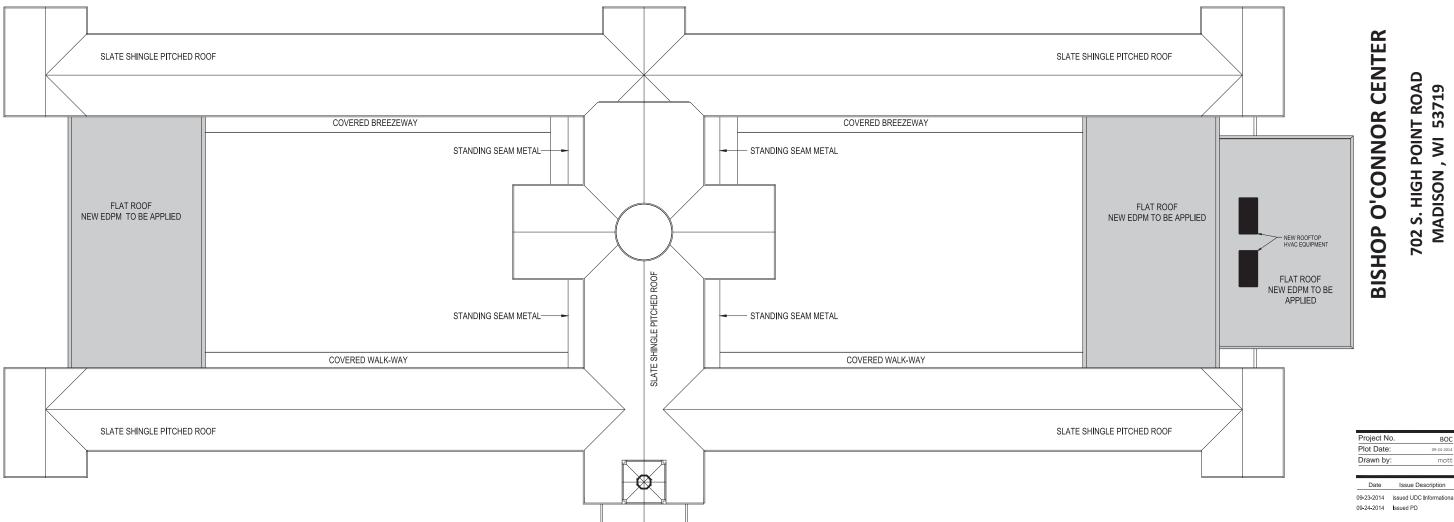
REAL ESTATE DEVELOPMENT & MANAGEMENT 200 N. MAIN STREET OREGON, WI 53575

Sheet Title PROPOSED

THIRD FLOOR PLAN

SCALE: 1/16" = 1'-0" Sheet No.









REAL ESTATE DEVELOPMENT & MANAGEMENT 200 N. MAIN STREET OREGON, WI 53575

Sea

Consultant

Date	Issue Description
09-23-2014	Issued UDC Informationa
09-24-2014	ssued PD


Sheet Title PROPOSED ROOF PLAN

SCALE: 1/16" = 1'-0"

Sheet No.









Sea

	Consultant

		, TTT		
45.26	XXXX	11.11		
		⊞		

NORTH ELEVATION

B	8 8			
B		<u></u>	A	
B	;		; ;	

BISHOP O'CONNOR CENTER

702 S. HIGH POINT ROAD MADISON , WI 53719

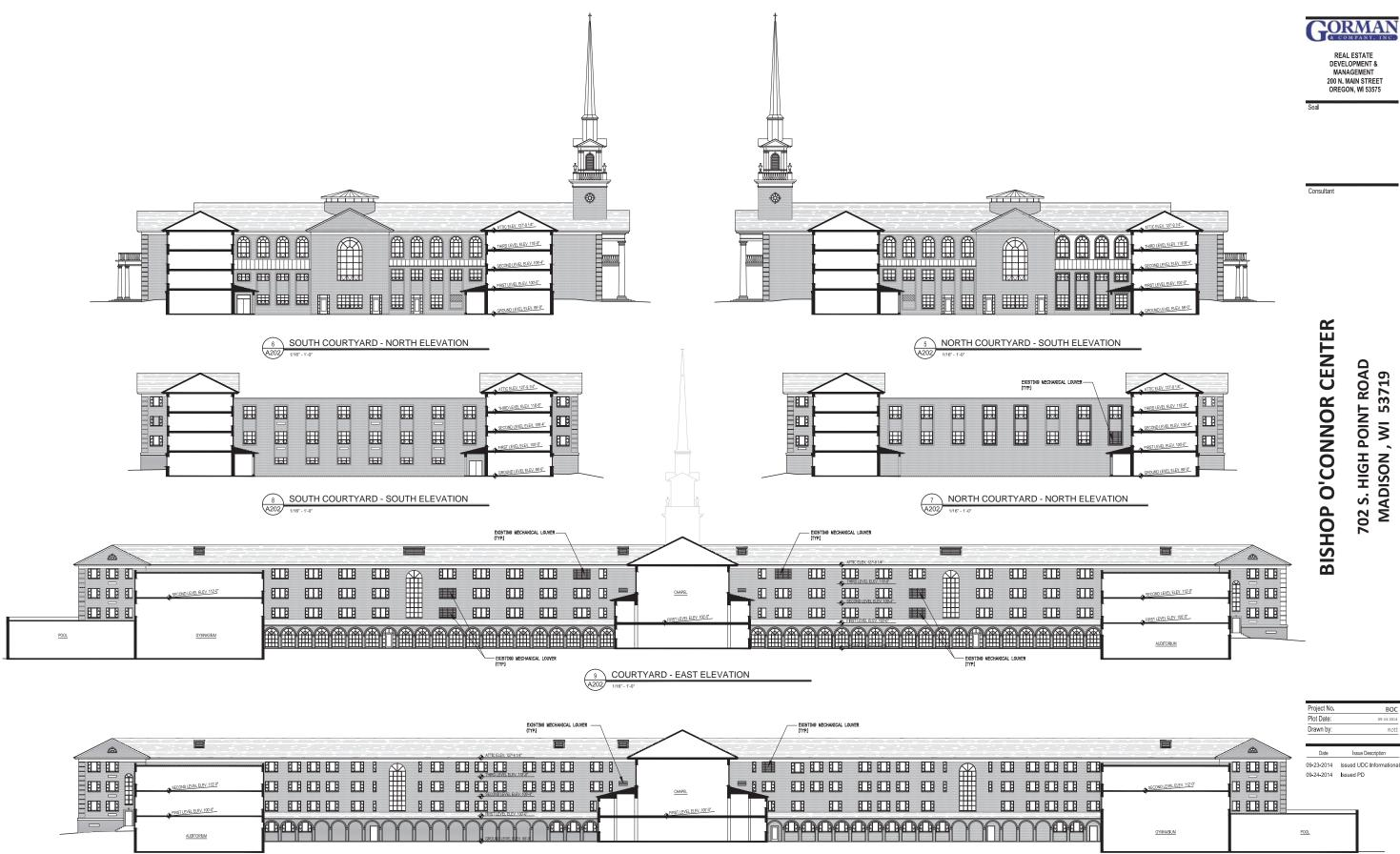
Project No.	BOC
Plot Date:	09-24-2014
Drawn by:	mott
-	
Date	Issue Description
09-23-2014	Issued UDC Informationa

23-2014	Issued UDC Information
24-2014	ssued PD

Sheet Title

EXTERIOR ELEVATIONS

Sheet No.



COURTYARD - WEST ELEVATION (10 (A202

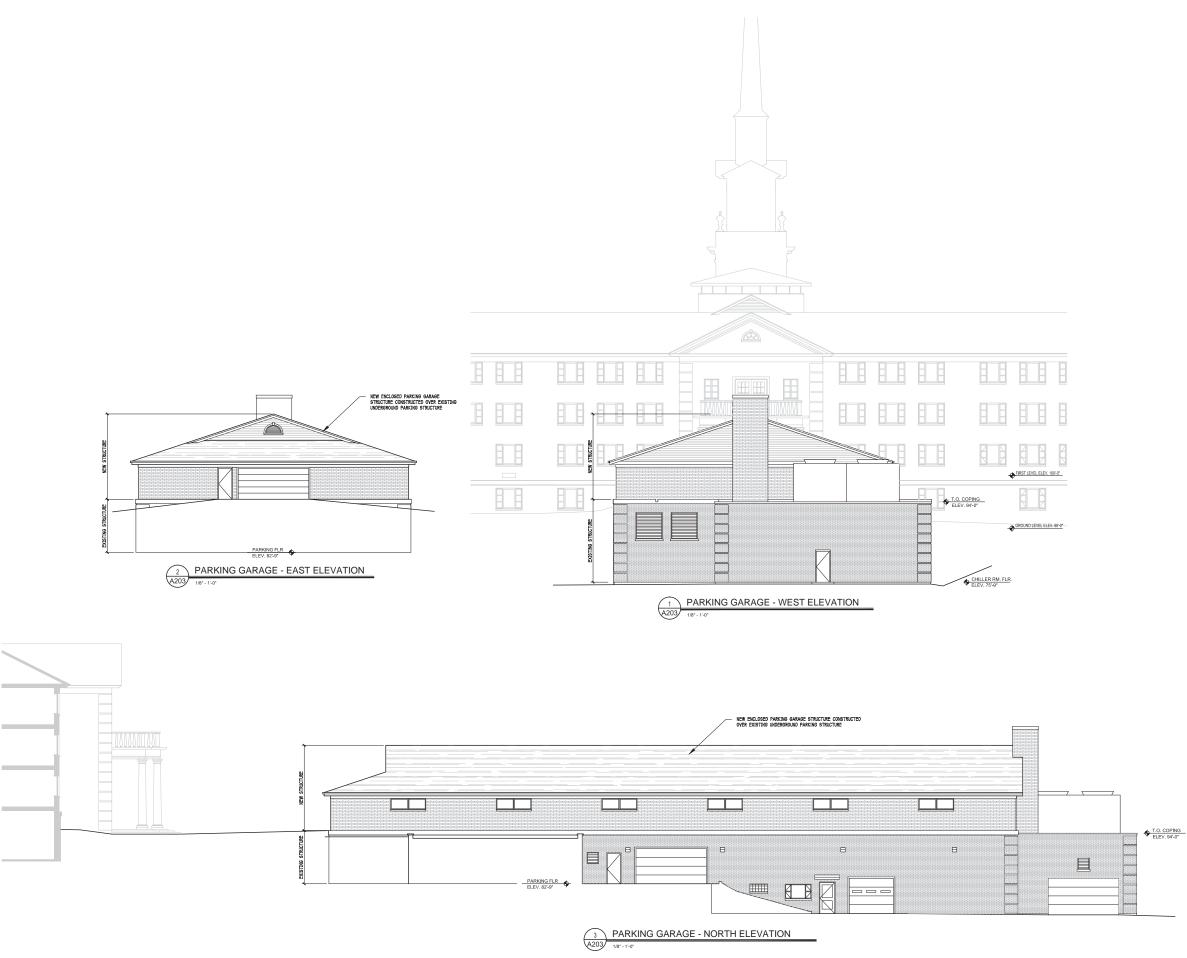
1/16" - 1'-0"



Sheet Title

EXTERIOR ELEVATIONS

Sheet No.





Sea

Consultant

BISHOP O'CONNOR CENTER

702 S. HIGH POINT ROAD MADISON , WI 53719

Project No.	BOC
Plot Date:	09-24-2014
Drawn by:	mott
Date	Issue Description
09-23-2014	Issued UDC Informationa

09-24-2014 Issued PD

Sheet Title EXTERIOR ELEVATIONS

Sheet No.